


High Streets

December 2023







Key takeaways

- Retailers continue to consolidate, focusing on fewer, but bigger and strategically located, flagship stores.
- Income streams for quality assets are stable, or stabilising, as prime rents have rebased substantially.
- An omni-channel approach is crucial for retailers with online now seen as less of a threat as footfall to physical stores rises in parallel with a slowdown in online spend.
- The Eurozone economic recovery has been delayed to the latter half of 2024 as monetary tightening filters down through the economy.
- Inflation is past its peak and is trending down but the situation for households remains challenging. There are however signs of improvement.



Tourism: the return

It is said that people have short memories, and this seems to be the case in terms of the resumption of travelling in the wake of a pan-regional or global events such as SARS in 2002/3 and COVID-19 in 2020.

This is good news for the retail sector as tourism is an important indicator of the health of our international high streets. Travel, both domestic and international across Europe, had been steadily picking up since the dip experienced in 2009 following the Global Financial Crisis, although incomparable to the 65% fall seen in 2020 as governments around the world locked down their economies

"The resurgence of Europe's luxury high streets is gathering momentum, supported by a solid rise in tourist numbers and spend, whilst in parallel, the growth in online retail has slowed and is no longer seen as the intense threat to physical stores as it once was."

Joanna Tano, Head of Research, Europe

and confined large swathes of the population to their homes as they tried to curb the spread of COVID-19.

This was undeniably not good for physical retail. High streets suffered immensely as units were forced to close their doors for an undefined period, and footfall dwindled to zero. But as history seems to repeat itself, once economies opened again, travel rebounded with a speed some thought unimaginable and footfall numbers to Europe's high streets followed suit and picked up. The number of nights spent in tourist accommodation by the end of 2023 are forecast to be back to pre-COVID levels and anticipated to be approximately 12% higher when comparing 2024 to 2019.

Domestic tourists initially led the recovery, but 2023 saw a tipping point as international tourists in overnight stays accounted for a higher proportion. This is a trend that we expect to see continue going forward. The change is boosted by strong inter-regional demand, travel postponed by the pandemic, US travellers benefitting from a strong dollar and the re-opening of China. The reversal of China's zero-COVID policy saw Chinese tourists returning to European high streets sooner than expected boosting overall spend figures.


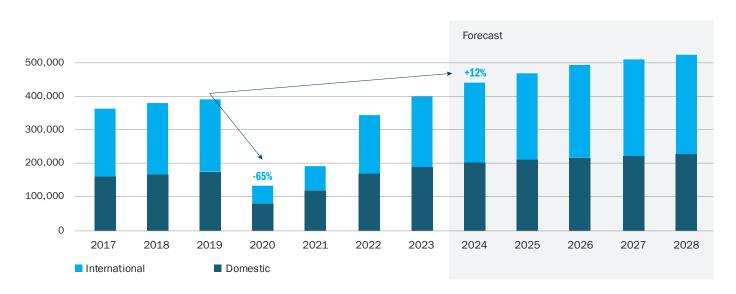


Chart 1 - Overnight visits in paid accommodation in Europe (000s)



Source: Oxford Economics, November 2023

> Key takeaway:

Tourist numbers are on the rise and back to pre-pandemic levels with overnight stays in 2024 expected to be approximately 12% above 2019



Online and physical retail: working in tandem

Consumers accelerated their online spend during the COVID-19 pandemic, but there were already signs of rising online spend in the run up to the pandemic as structural global trends continued to play out.

Along with the increase we saw a rising number of headlines on the disastrous and long-lasting impact that e-commerce would have on physical real estate and in particular, the retail sector and high streets. It is fair to say that the actual online numbers refute this, and forecasts were perhaps over ambitious in terms of the amount of spend that would shift permanently to online. Online shopping levels did indeed rise dramatically during the pandemic as the opportunity to visit physical stores was withdrawn, but since the re-opening of economies, online spend has seen volumes decline and whilst they are sitting marginally above pre-pandemic levels, they are generally still below the pandemic – see chart 2.

Online is no longer seen as the intense threat to physical stores as it once was. The lines are more blurred, and the high street is far from dead. Perhaps a better descriptor is alive and well. As economies reopened consumers voted with their feet, returning to physical stores, prompting a gradual but steady decline in online retail spending in most European countries. In addition, a growing number of pure play brands are seeing the intrinsic value in physical real estate and are opening stores, and this shift is likely to continue over the coming months and years. There is a greater understanding of multichannel retailing and the co-dependencies of online and store-based retailing at work today. Building an efficient


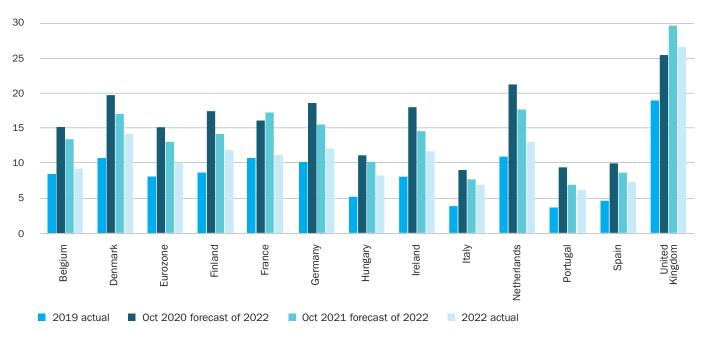


Chart 2 - Percentage of online spend (2019 & 2022 actual versus 2022 forecasts from October 2020 and October 2021)



Source: Property Market Analysis, October 2023



multichannel operating model should be at the heart of any retailer's transition to the 'new normal' marketplace.

Bricks and mortar appear to drive higher conversion spending rates as brands tap into the experience offered by their instore staff who can provide a more personal and customised service. Consumers can try before they buy, benefitting both the consumer and the retailer as it reduces the need for returns. As fulfilment costs rise, historically borne by the retailer, we are seeing more and more retailers introducing return fees for items being sent back to fulfilment centres whilst offering free returns to physical stores with the parallel aim of increasing footfall numbers and encouraging additional purchases whilst in store, driving higher turnover volumes. The importance of having a quality omni-channel approach where the online and physical worlds work in tandem to create the best consumer experience possible is clear.

And this is not just theory. Footfall numbers have increased over the past twelve months in all the top 205 European high street locations. And by the end of Q3 2023, footfall levels were back

to, or above, pre-COVID levels in a significant proportion of shopping streets in Europe's capital and strong Tier I cities – as illustrated in chart 3.

Public investment is also playing its part in reinvigorating city centres and high streets, making them more attractive and appealing and thus driving higher levels of footfall. Every location is different, and each has its own story to tell. And here we see more coordinated strategies involving multiple relevant stakeholders from local authorities, landlords, tenants, and developers working together to create longlasting regeneration projects. One example is the "Reenchanting" of the Champs Élysées in Paris. In January 2021 the mayor of Paris, Anne Hidalgo, announced a long-awaited development of the avenue and surrounding area, initially costed at €250 million and first unveiled by local community leaders and businesses in 2019. The plan includes transforming the 1.9-kilometre avenue into extraordinary gardens, reducing traffic, and utilising the pavements for more food and beverage offerings.

Avenue des Champs Elysees, Paris Via Torino, Milan Andrassy Ut, Budapest Calle de Serrano, Madrid Avenida da Liberdade, Lisbon Grafton Street, Dublin Kobmagergade, Denmark Meir, Brussels Na Prikope, Prague Schildergasse, Cologne Via Condotti, Rome Avinguda del Portal de l' Angel, Barcelona PC Hoofstraat, Amsterdam 10 12 14 16 18 Q3 2023 Q4 2019

Chart 3 - Footfall figures pre versus post pandemic (in millions)

Source: CBRE Calibrate, December 2023

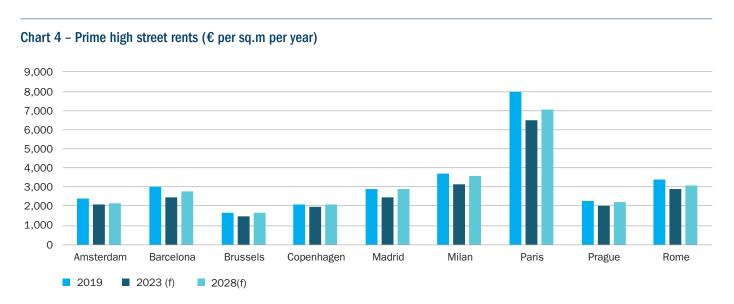
Key takeaway:

Online is no longer seen as the intense threat to physical stores as it once was, the lines are more blurred



Occupier market: rents have rebased enough to stimulate activity

Navigating the retail landscape is not without its challenges for occupiers. High street activity saw a revival as markets emerged from an almost standstill during the pandemic as consumers were allowed back onto high streets and into physical stores.



Source: Property Market Analysis, October 2023



But inflation has eroded households' purchasing power and squeezed retailer margins. Having said that, those retailers that are well capitalised have been able to look beyond the current market conditions and are best placed to execute on strategic plans, even if they have been scaled back. Although, with margins squeezed as rapid inflation rises took their toll, and despite recent falls, retailers are conscious of where and how to deploy capital. There will be increased focus on store performance with retailers trying to maximise the value of their real estate assets.

The pandemic created opportunities for retailers – the availability of units increased, and rental levels declined. Some retailers took advantage of this and accelerated their strategies to right-size store networks, consolidating into fewer overall, but with bigger more strategically located flagship stores achieving a more sustainable rental base. This contrasted with having multiple small units, which could potentially dilute sales. Practically, these larger spaces allow brands to house their full product range whilst allowing customers to experience the brand before making any purchases. Premium and luxury brands were the most active occupiers in 2023 while innovative and mass-market brands continued to open state-of-the-art stores aimed at delivering an enhanced customer experience.

These post-pandemic opportunities are now almost absent across many primary European high street markets as supply comes under renewed downward pressure and demand for quality space on prime, high footfall streets picks up. Plus, there is increasing evidence that international brands in particular, are agreeing to longer

leases to secure the right unit on the right street. This squeezes their competition and facilitates them being able to strategically dominate certain locations. Rents have been pushed upwards in parallel with this trend. But it is not until mid-2024 that positive growth will likely be more evident with rents now having rebased to, arguably, more sustainable levels. Along with positive rental growth, retailers are positioning themselves for when consumer confidence returns and flows into retail sales. Some retailers have taken the opportunity to pivot towards onboarding technology to support changing consumer behaviour throughout the customer journey from beginning to end.

Key takeaway:

Retailer strategies will continue to focus on securing the right space and delivering a customer experience

Investment market: high streets have repriced enough to offer select opportunities

The first nine months of 2023 recorded an investment volume of €120 billion across all sectors in Europe.

There has also been a rebalancing between sectors – retail was the second most traded sector in the year to September 2023 after offices with approximately €22.0 billion exchanging hands, equivalent to a 19% market share. Looking at the retail sector in more detail, high streets were the second most active segment across 2023 to Q3 whereby €5.0 billion was invested, equating to 23% of the retail volume. This was significantly ahead of retail warehouses accounting for a 19% share. Shopping centres were the most active sector in 2023 so far, not unsurprisingly given the typically larger lot sizes compared to high street shops and boosted by an active third quarter.

The hesitancy amongst investors seen during the second half of 2022 rolled over into 2023 but is expected to ease as 2024 unfolds as the market starts to unlock with inflation falling and greater clarity on the path of interest rates. While no country has been immune to the slowdown in investor activity it has

varied by country. Investors maintained confidence in the core European markets with Germany, the UK and France accounting for 78% of activity across the first nine months of 2023.

There is some dry powder waiting to be invested when signs of more stability emerge, and higher investment activity should follow relatively quickly after that, although the speed will be determined by how much stock is released to the market for sale. While some investors have paused acquisitions until there is more clarity, parts of the retail sector such as high streets have already seen significant repricing driven by structural trends that were in play well before the pandemic. And so, any outward movement in yields over the next three to six months will be less severe than for other sectors such as offices or logistics. This could be particularly evident in logistics where yields have compressed sharply over the last few years. It is fair to say that even though consumer confidence in many economies is at record lows, retail prices have corrected to such an extent that much of the bad news is already priced in. This in turn offers renewed opportunities to investors, some of whom believe that quality retail assets are now attractively priced and could offer solid returns, but stock selection is key see chart 6.

Key takeaway:

Retail has already seen significant repricing with some good quality assets attractively priced, but stock selection is key

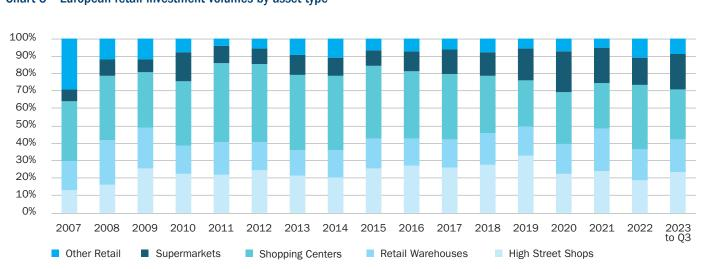
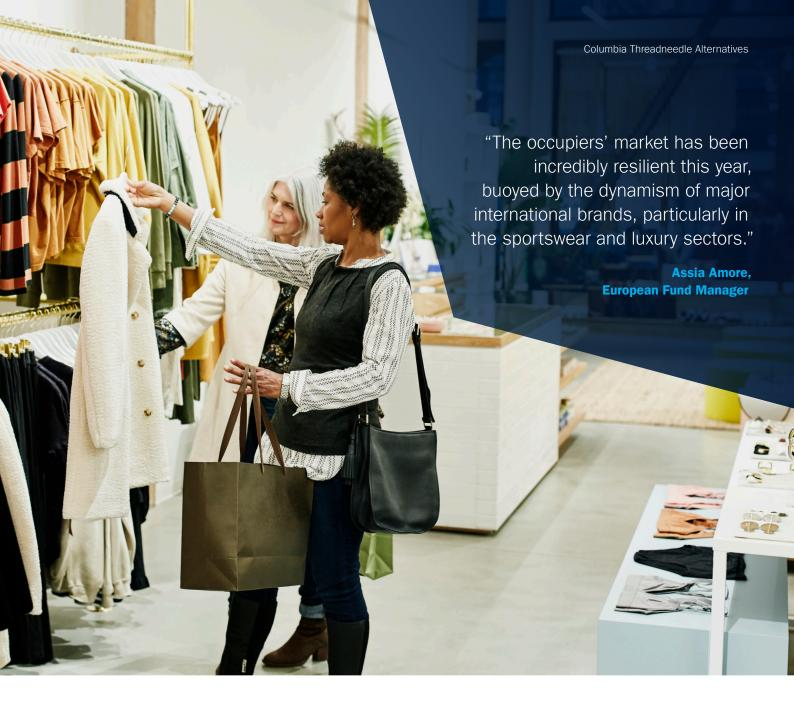
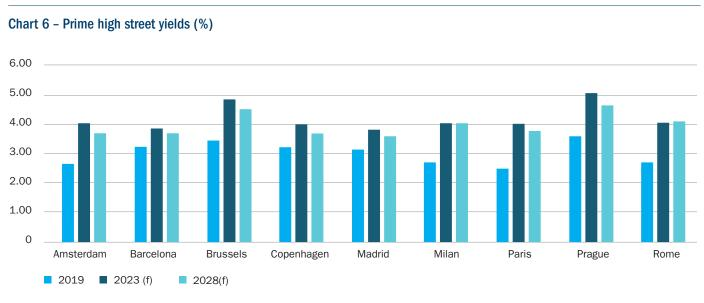


Chart 5 - European retail investment volumes by asset type

Source: Real Capital Analytics (MSCI), Q3 2023



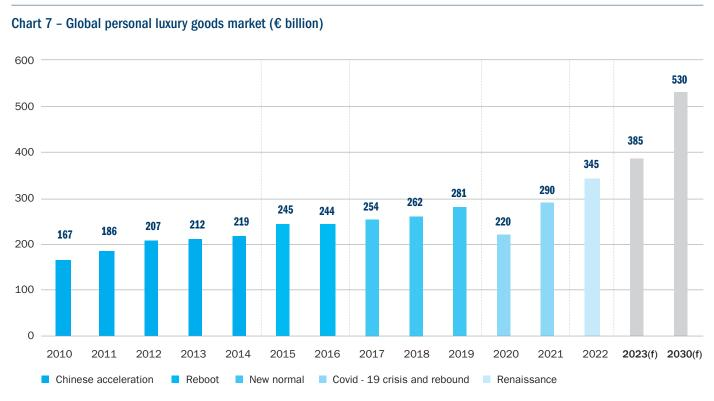


Source: Property Market Analysis, October 2023



The Renaissance of the luxury retail sector

The luxury retail sector has shown its resilience and strength over the past few years. Retail generally slowed down in 2020, an inevitable consequence of the COVID-19 pandemic, as global economies were closed down, and consumers paused for thought.



Source: Source: Bain & Company, www.chanel.com; www.richemont.com; www.lvmh.fr; www.kering.com



But the subsequent rebound has been nothing short of outstanding with the global personal luxury goods market growing by 32% in 2021 year-on-year (Bain & Company). And this is despite current headwinds such as inflationary pressures and the wider economic slowdown, reflected in a general squeeze on household incomes and subdued GDP growth. The resilience of the global retail sector is shown in the subsequent 19% year-on-year increase that followed in 2022 with global turnover in the luxury goods market reaching €345 billion.

There are a several key reasons behind this trend. One is that the impact of financial crises on consumers with a higher-than-average purchasing power tends to be more limited as they have a greater financial buffer. A second is the growing consumer base expected to expand from around 400 million people in 2022 to 500 million by 2030. Thirdly, companies which trade in luxury goods have spent time and money successfully developing their omni-channel platforms in recent years which has helped them to extend their distribution and reach higher numbers of consumers globally, boosting sales.

The profitability of some retailers has been slightly eroded by the modernisation of their infrastructure network. Stores have been right-sized, raw material cost have increased, and employee wages risen. They have nonetheless benefited from price inflation, a proportion of which they have passed on to their consumers, buffering their margins and the overall increase in the level of sales. The leader of luxury goods, LVMH, recorded a 23% increase in turnover in 2022 year-on-year. Over the same period Richemont reported a 19% rise, while Kering and Chanel reported increases of 15% and 10% respectively.

The strong performance in 2022 suggests that growth should stay healthy for the personal luxury goods market in the medium term. According to Bain & Company, the

strength of the market's fundamentals, combined with the emergence of new sources of profit based on technology, should boost the luxury market turnover to between €530 – €570 billion by 2030. This compares to €345 billion in 2022 and represents an increase of at least 50%. That said, this growth will not come without challenges, as luxury companies, historically anchored in high-quality products and genuine human commitment, must now tackle new challenges that include consumers increasingly demanding sustainability considerations are factored in across the supply chain and technological advances.

Luxury brands are also looking beyond their 'traditional' products and are enhancing and expanding their brands to include hotels and hospitality, offering a lifestyle choice to their customers. The product allows the brand to get closer to their target customers whilst the expansion into hospitality helps them to elevate their brand. For example, LVMH's Cheval Blanc Hotels or Christian Louboutin whop opened their first hotel in 2023 in Melides, Alentejo in Portugal.

Key takeaway:

The resilience of the global retail sector is shown in the 19% year-on-year increase in 2022 with global turnover in the luxury goods market reaching €345 billion.

Our vision

A Q&A with Ian Kelley, Head of France, Benelux & Southern Europe



The Columbia Threadneedle Real Estate team in Paris manages approximately €2 billion worth of high street retail across Europe, consisting of over 50 properties, how do you see the current environment for high street retail markets?

"On the macroeconomic side, the recovery of international tourism has been a great support. In most of the cities in which we are invested, tourism is back to pre-COVID levels. Also, in these European capitals, markets are deep with high income local consumers able to acquire luxury and premium products and ready to pay more for what they desire. To give some perspective, the global luxury market is forecast to reach over €530 billion by 2030 – 2.5 times its size in 2020.

On the tenant side, international brands are ready to pay significant levels of rent for quality stores with high visibility and footfall. Despite the COVID impact and the growing e-commerce market share, the best high street retail pitches are recording prime rental growth, this is notably the case in Paris, Milan, and Rome. Nowadays, international retailers are developing less but are more selective, seeking better and/or bigger stores in the best locations."

What is your strategy in terms of asset value creation?

"The key elements of value creation in high street retail assets revolve around two main themes. Firstly, retailers are willing to pay significant rents for a visible location with high footfall. We work proactively with retail specialists to achieve tenant rotation that captures market rent increases. Often, retailers are also open to renegotiating the terms of their leases to retain their current locations, in the context of refurbishing their store for example.

Secondly, the size and format of the stores must be efficient and determine the sales potential of the brands. This can also include acquiring adjoining stores to enlarge the size if it's too small or dividing a store if it's too large. Thus, all our refurbishment projects have the objective to optimise store layout, maximise the sales area and adapt, when necessary, the unit to a wide range of retailers."

What is your outlook for 2024?

"Repricing combined with the potential easing of financing conditions should see attractive investment opportunities come to the market in 2024. Thus, softer pricing combined with the macro trends supporting rental growth will make the timing right for both new investments and new leasing deals."



Contributors



Joanna Tano Head of Research, Europe



Assia AmoreEuropean Fund Manager



lan Kelley Head of France, Benelux & Southern Europe



To find out more visit columbiathreadneedle.com



Important Information

For use by professional clients and/or equivalent investor types in your jurisdiction (not to be used with or passed on to retail clients). This is a marketing document. This document is intended for informational purposes only and should not be considered representative of any particular investment. This should not be considered an offer or solicitation to buy or sell any securities or other financial instruments, or to provide investment advice or services.

Investing involves risk including the risk of loss of principal. Your capital is at risk. Market risk may affect a single issuer, sector of the economy, industry or the market as a whole. The value of investments is not guaranteed, and therefore an investor may not get back the amount invested. International investing involves certain risks and volatility due to potential political, economic or currency fluctuations and different financial and accounting standards. Risks are enhanced for emerging market issuers.

The value of directly-held property reflects the opinion of valuers and is reviewed periodically. These assets can also be illiquid and significant or persistent redemptions may requite the manager to sell properties at a lower market value adversely affecting the value of your investment.

The securities included herein are for illustrative purposes only, subject to change and should not be construed as a recommendation to buy or sell. Securities discussed may or may not prove profitable. The views expressed are as of the date given, may change as market or other conditions change and may differ from views expressed by other Columbia Threadneedle Investments (Columbia Threadneedle) associates or affiliates. Actual investments or investment decisions made by Columbia Threadneedle and its affiliates, whether for its own account or on behalf of clients, may not necessarily reflect the views expressed. This information is not intended to provide investment advice and does not take into consideration individual investor circumstances. Investment decisions should always be made based on an investor's specific financial needs, objectives, goals, time horizon and risk tolerance. Asset classes described may not be appropriate for all investors. Past performance does not guarantee future results, and no forecast should be considered a guarantee either.

Information and opinions provided by third parties have been obtained from sources believed to be reliable, but accuracy and completeness cannot be guaranteed. This is a marketing document. This document and its contents have not been reviewed by any regulatory authority. All intellectual property rights in the brands and logos set out in this report are reserved by respective owners.

In Australia: Issued by Threadneedle Investments Singapore (Pte.) Limited ["TIS"], ARBN 600 027 414. TIS is exempt from the requirement to hold an Australian financial services licence under the Corporations Act 2001 (Cth) and relies on Class Order 03/1102 in respect of the financial services it provides to wholesale clients in Australia. This document should only be distributed in Australia to "wholesale clients" as defined in Section 761G of the Corporations Act. TIS is regulated in Singapore (Registration number: 201101559W) by the Monetary Authority of Singapore under the Securities and Futures Act (Chapter 289), which differ from Australian laws.

In Singapore: Issued by Threadneedle Investments Singapore (Pte.) Limited, 3 Killiney Road, #07-07, Winsland House 1, Singapore 239519, which is regulated in Singapore by the Monetary Authority of Singapore under the Securities and Futures Act (Chapter 289). Registration number: 201101559W. This advertisement has not been reviewed by the Monetary Authority of Singapore.

In Hong Kong: Issued by Threadneedle Portfolio Services Hong Kong Limited 天利投資管理香港有限公司. Unit 3004, Two Exchange Square, 8 Connaught Place, Hong Kong, which is licensed by the Securities and Futures Commission ("SFC") to conduct Type 1 regulated activities (CE:AQA779). Registered in Hong Kong under the Companies Ordinance (Chapter 622). No. 1173058.

In Japan: Issued by Columbia Threadneedle Investments Japan Co., Ltd. Financial Instruments Business Operator, The Director-General of Kanto Local Finance Bureau (FIBO) No.3281, and a member of Japan Investment Advisers Association and Type II Financial Instruments Firms Association.

In the UK: Issued by Threadneedle Asset Management Limited, No. 573204 and/or Columbia Threadneedle Management Limited, No. 517895, both registered in England and Wales and authorised and regulated in the UK by the Financial Conduct Authority.

In the EEA: Issued by Threadneedle Management Luxembourg S.A., registered with the Registre de Commerce et des Sociétés (Luxembourg), No. B 110242 and/or Columbia Threadneedle Netherlands B.V., regulated by the Dutch Authority for the Financial Markets (AFM), registered No. 08068841.

In Switzerland: Issued by Threadneedle Portfolio Services AG, an unregulated Swiss firm or Columbia Threadneedle Management (Swiss) GmbH, acting as representative office of Columbia Threadneedle Management Limited, authorised and regulated by the Swiss Financial Market Supervisory Authority (FINMA).

In the Middle East: This document is distributed by Columbia Threadneedle Investments (ME) Limited, which is regulated by the Dubai Financial Services Authority (DFSA). The information in this document is not intended as financial advice and is only intended for persons with appropriate investment knowledge who meet the regulatory criteria to be classified as a Professional Client or Market Counterparty and no other person should act upon it. This document and its contents and any other information or opinions subsequently supplied or given to you are strictly confidential and for the sole use of those attending the presentation. It may not be reproduced in any form or passed on to any third party without the express written permission of CTIME. By accepting delivery of this presentation, you agree that it is not to be copied or reproduced in whole or in part and that you will not disclose its contents to any other person.

Along with Columbia Threadneedle's in-house Research, a variety of sources have been used in the production of this document including CBRE, Property Market Analysis, Oxford Economics and MSCI (www.msci.com/notice-and-disclaimer).

In relation to data and information sourced from or provided by Property Market Analysis LLP, nothing herein expressed or implied is intended or shall be construed to confer upon or give to any person any rights or remedies under or by reason of this document. No third party is entitled to rely on any of the statements and/or information contained in this document, and no entity referred to herein assumes any liability to any third party because of any reliance on the statements and/or information contained in this document.

Columbia Threadneedle Investments is the global brand name of the Columbia and Threadneedle group of companies. Valid from 12.23 | Valid to 12.24 | 6104226.3- | WF2314767