Proudly managed by **BMO**

European Assets Trust PLC

Report and Accounts 2021



H

Financial Calendar	
First interim dividend paid for 2022	31 January 2022
Announcement of annual results	March 2022
Second interim dividend paid for 2022	29 April 2022
Annual General Meeting	17 May 2022
Third interim dividend paid for 2022	29 July 2022
Interim results for 2022 announced	August 2022
Fourth interim dividend paid for 2022	31 October 2022

Forward-looking statements

This document may contain forward-looking statements with respect to the financial condition, results of operations and business of the Company. Such statements involve risk and uncertainty because they relate to future events and circumstances that could cause actual results to differ materially from those expressed or implied by forward-looking statements. The forward-looking statements are based on the Board's current view and on information known to it at the date of this document. Nothing should be construed as a profit forecast.

Contents

•	Overview
	Company Overview
	Financial Highlights
	Summary of Performance

2 3 4

6

• Strategic Report

Purpose, Strategy and Business Model	8
Investment Managers	10
Investment Manager's Review	11
Investment Manager's Investment Philosophy and Process	14
Ten Largest Holdings	16
Investment Portfolio	17
Key Performance Indicators	19
Principal Policies	20
Promoting the Success of the Company	22
Sustainability and ESG	24
Principal Risks and Changes in the Year	28

Governance Report

Directors	30
Management and Advisers	31
Directors' Report	32
Corporate Governance	37
Report of the Remuneration and Nomination Committee	40
Directors' Remuneration Report	41
Report of the Audit and Risk Committee	43
Report of the Management Engagement Committee	45
Statement of Directors' Responsibilities in Respect	
of the Financial Statements	46

Auditors' Report	
Independent Auditors' Report	47
Financial Statements	
Statement of Comprehensive Income	53
Statement of Changes in Equity	54
Statement of Financial Position	55
Statement of Cash Flow	56
Notes to the Financial Statements	57
Other Information	
Notice of Annual General Meeting	73
Other Financial Information	78
Shareholder Information	80
How to Invest	81
Ten Year Record	82
Alternative Performance Measures	83
Glossary of Terms	85
Timeline of the Company	88
	Independent Auditors' Report Financial Statements Statement of Comprehensive Income Statement of Changes in Equity Statement of Financial Position Statement of Cash Flow Notes to the Financial Statements Other Information Notice of Annual General Meeting Other Financial Information Shareholder Information How to Invest Ten Year Record Alternative Performance Measures Glossary of Terms

Company Overview

- The Company's objective is to achieve long-term growth of capital through investment in quoted small and medium sized companies in Europe, excluding the United Kingdom. A high distribution policy has been adopted with dividends paid out of current year revenue profits and the Distributable Reserve.
- Through its aim to pay Shareholders a dividend of 6% based on the Net Asset Value (NAV) on 31 December each year, the Company has offered an attractive level of yield – both in absolute terms and relative to other asset classes. Investors seeking long-term capital appreciation meanwhile can choose to reinvest dividends in order to enhance their growth potential.
- The Board seeks to manage liquidity in the Company's shares through its ability to issue or buyback shares dependent on the extent of any share premium or discount. This is designed to reduce the volatility of the Company's share price relative to its Net Asset Value.
- With an Ongoing Charges ratio of 0.89%[†] the Company compares favourably with open-ended investment companies and many other investment trusts. The cumulative benefits of low costs are very significant for long-term investors.

Visit our website at www.europeanassets.co.uk

Registered in England and Wales with company registration number 11672363. Legal Entity Identifier 213800N61H8P3Z4I8726

† Year ended 31 December 2021 - calculated with reference to the basis recommended by the Association of Investment Companies (AIC).

Financial Highlights

for the year ended 31 December 2021

23.2%

16.3%

Share price performance

The Company recorded a Sterling Share Price total return* of 23.2% for the year ended 31 December 2021 in comparison to the EMIX Smaller European Companies (ex UK) Index (our 'Benchmark') which returned 14.9%.

NAV performance The Sterling Net Asset Value per

share total return* was 16.3% for the year ended 31 December 2021. Further analysis of this performance is provided in the Chairman's Statement and Investment Manager's Review.

8.80p

Dividend

The Board has declared a total dividend for 2022 of 8.80 pence per share in accordance with its aim to pay six per cent of the closing Net Asset Value of the preceding year. This is an increase of 10.0% from the 2021 dividend of 8.00 pence per share.

0.89%

Ongoing charges^{*}

Ongoing charges have continued to fall to a ten year low of 0.89% for the year ended 31 December 2021.

The Longer Rewards[∞] (rebased to 100 at 31 December 2011)



* Refer to Alternative Performance measures on page 84.

 * Calculated in accordance with the basis recommended by the AIC.

* With effect from 1 April 2021 the benchmark changed from EMIX Smaller European Companies (ex UK) Index (gross) to EMIX Smaller European Companies (ex UK) Index (net).

Summary of Performance

Investing in European small and medium sized companies to deliver income and capital growth

2021		2020	
Sterling	Euro	Sterling	Euro
16.3 %	24.0 %	21.9%	15.4%
23.2%	31.3%	17.4%	11.1%
14.9 %	22.5%	18.9%	12.6%
	Sterling 16.3% 23.2%	Sterling Euro 16.3% 24.0% 23.2% 31.3%	Sterling Euro Sterling 16.3% 24.0% 21.9% 23.2% 31.3% 17.4%

Capital Return at 31 December	2021		2020	
	Sterling	Euro	Sterling	Euro
Net assets – millions	£525.4	€625.8	£478.0	€534.0
Net Asset Value per share	£1.46	€1.74	£1.33	€1.48
Share Price per share	£1.40	€1.66 [†]	£1.20	€1.34†
EMIX Smaller European Companies (ex UK) Index∞	786.06	936.23	693.83	775.14

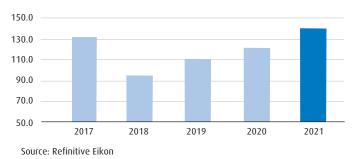
Dividend per share for the year ended	2021		2020	
	Sterling	Euro	Sterling	Euro
Total dividends paid	8.00p	n/a	7.02p	n/a

* See Alternative Performance Measures on page 84 for explanation.

 $\ensuremath{^+}$ Converted in to Euros using the relevant exchange rate at the balance sheet date.

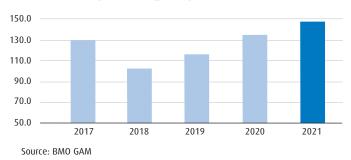
" With effect from 1 April 2021 the benchmark changed from EMIX Smaller European Companies (ex UK) Index (gross) to EMIX Smaller European Companies (ex UK) Index (net).

Share Price per share (pence) at 31 December[‡]



⁺ European Assets Trust NV prior to the migration on 16 March 2019.

Net Asset Value per share (pence) at 31 December[‡]



Source: BMO GAM, Refinitiv Eikon

Overview

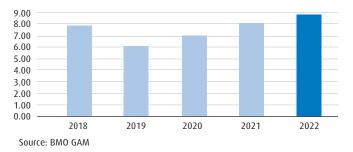
At 31 December		
	202	1 2020
Discount to Net Asset Value*	(4.4%) (9.4%)
Gearing*	3.2%	5.0%
Ongoing Charges [*]	0.89%	0.95%
2021 Year's Highs/Lows		

Net Asset Value per share		1
	157.14p	128.08p
Share Price	150.50р	116.50p
Discount to Net Asset Value	(2.8%)	(12.2%)

 * See Alternative Performance Measures on page 83 for explanation.

Source: BMO GAM, Refinitiv Eikon





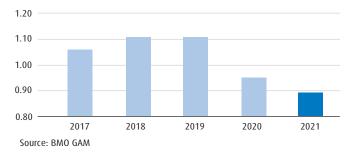
^ 2022 Sterling dividends declared.

See Alternative Performance Measures on page 83 for explanation.

Dividends were paid by European Assets Trust NV net of Dutch Withholding tax.

* EAT NV prior to migration on 16 March 2019.

Ongoing charges** - %



Chairman's Statement



Jack Perry CBE, Chairman

"During this volatile period, we have been pleased with the performance of the Company. Our NAV total return was ahead of a strong benchmark. The share price performance was stronger still and we announced a substantial dividend increase."

Fellow Shareholders,

I am pleased to report that European Assets Trust PLC ("the Company") recorded a Sterling Net Asset Value ("NAV") total return for the year ended 31 December 2021 of 16.3% (2020: 21.9%). This compares to the total return of its benchmark, the EMIX Smaller European Companies (ex UK) Index, which rose 14.9% (2020: 18.9%) during the same period. With the discount narrowing from 9.4% as at 31 December 2020 to 4.4% at the year-end, the Sterling share price total return for the year was an impressive 23.2% (2020: 17.4%).

As this report goes to press, we have all been following events in Ukraine with a growing sense of foreboding. While the Company has no interests in Russian equities and the vast majority of our invested companies do not have any significant dependence on Russia or Ukraine as markets or as part of their supply chains, all global markets have been impacted by this war on European soil. At this stage it is impossible to predict the outcome of this conflict and the resultant effect on markets. As individuals, our thoughts are very much focused on the human tragedy which is unfolding. As custodians of your assets, we are maintaining a close watch on events in an effort to do everything we can to preserve capital during this period of volatility. The Manager and investee companies are also reviewing operations to ensure that they are in compliance with any new sanctions which arise as a result of the conflict.

Like many of you I am sure, I hoped 2021 would be the year that we moved on from the COVID-19 pandemic. Alas, it continued to impact our daily lives as well as markets over the last twelve months. Due to the vaccine roll out we entered the year with optimism. This was soon tempered by new variants placing a strain on healthcare systems once again, resulting in governments having to respond with further stimulus support and mobility restrictions. Equity markets, though, were able to remain buoyant for most of the year yielding, strong returns overall. The second half of the year was, however, more volatile as supply chains were disrupted, inflation began to take hold and discussions around how to withdraw from years of central bank sponsored liquidity were initiated. These concerns have continued to negatively impact markets so far in 2022.

During this volatile period, we have been pleased with the performance of the Company. Our NAV total return was ahead of a strong benchmark. The share price performance was stronger still and we announced a substantial dividend increase. Performance was primarily driven by stock selection, as we would expect, with our technology names in particular performing well as the continued digital transformation of our world continues at pace. After a higher than usual portfolio turnover in 2020, as the Manager sought to take advantage of opportunities afforded by the broad-based market correction at the onset of the pandemic, turnover returned to more normal levels this year. The performance of the select number of high-quality growth companies added to the portfolio last year has been pleasing. We continue to see substantial long-term opportunities for these businesses. This is, of course, discussed in more detail in the Manager's Review.

Fiftieth Anniversary

This year the Company celebrates its fiftieth anniversary. The Company was created in 1972 following the acquisition of a Dutch investment company 'Mijbeb NV' by a consortium of United Kingdom institutional investors and the appointment of a predecessor of BMO Investment Business Limited as its Manager.

Initially the Company was listed solely on the Amsterdam Stock Exchange. In 1983 its shares were also listed on the London Stock Exchange. It is interesting to note that a Shareholder who invested £1,000 in the Company in 1983 would have an investment of approximately £41,000 as at 31 December 2021 on a total return basis.

Until 1982 the Company was called European Community Trust NV. It was then renamed European Assets Trust NV and in 2019 following its migration from the Netherlands to the United Kingdom and de-listing from the Amsterdam Stock Exchange became, European Assets Trust PLC.

I would like to take this opportunity on behalf of the Board to thank and remember the many individuals who have contributed to the success of this Company during this 50 year period and to you, my fellow Shareholders many of whom have been loyal and longstanding investors in the Company.

Dividend

The level of dividend paid each year is determined in accordance with the Company's distribution policy. The Company has stated that, barring unforeseen circumstances, it will pay an annual dividend equivalent to six per cent of its NAV at the end of the preceding year.

The 2022 dividend of £0.088 per share, which represents an increase of 10.0% from the 2021 dividend of £0.080 per share, is payable in four equal instalments of £0.022 on 31 January, 29 April, 29 July and 31 October 2022.

One consequence of the pandemic was a reduction in the dividend income the Company received from its investment holdings. Many of the companies held within the investment portfolio reduced or cancelled the dividends they pay to their shareholders. While the Company has seen some rebound in dividend receipts this year, this remains subdued. The Board, however, is confident of the continuation of the Company's dividend policy. To fund its dividends the Company can use a combination of current year profits and the Distributable Reserve. As at 31 December 2021 the Company had a Distributable Reserve of £322.7 million.

Responsible Investment

The Board and the Manager have long recognised the importance of high standards of Environmental, Social and Governance ("ESG") practice in assessing investments for inclusion within the Company's portfolio. Both believe that high standards of ESG practice can help to deliver better and more sustainable long-term growth in returns for shareholders. Indeed, the Manager has one of the largest and longest established teams in the City dedicated to responsible investment.

Pages 24 to 27 explain in detail the Manager's ESG policies and its engagement during the year with the management of invested companies within the Company's portfolio.

Ownership of the Manager

On 12 April 2021, BMO announced that it had reached an agreement to sell its asset management business in Europe, the Middle East and Africa to Columbia Threadneedle, the global asset management business of Ameriprise Financial, Inc. This acquisition completed on 8 November 2021.

During this acquisition process the Board has sought and received confirmation from senior management at Columbia Threadneedle of the importance of maintaining stability and continuity of the teams which presently support your Company. The Board welcomes these assurances and will ensure that Shareholders are kept informed of developments as this new relationship develops.

Ongoing charges

For the year ended 31 December 2021 the ongoing charges of the Company were 0.89%. This is the lowest rate ever recorded by the Company and is a consequence of annual cost savings arising from the migration of the Company from the Netherlands to the United Kingdom coupled with the reduction in investment management fee rates implemented from 1 April 2020. The Board will continue to actively monitor costs to maintain the Company's competitiveness.

Operations

Since March 2020 the Board had met by videoconference with representatives of the Manager and with other advisers attending. Although this has worked well, I am pleased to report that since July 2021, most Directors have been able to attend Board meetings physically which I consider a welcome step towards a return to our prepandemic practices.

Annual General Meeting

I am pleased to report that we intend to revert to normal practices for the 2022 Annual General Meeting ("AGM"). The AGM will be held on Tuesday 17 May 2022 at 3.00pm at Exchange House, Primrose Street, London, EC2A 2NY, being the London offices of the Manager. The meeting will include a presentation on the Company and its investment portfolio from Sam Cosh and Lucy Morris.

However, as the situation with regards to the COVID-19 pandemic remains uncertain, if circumstances change on or prior to 17 May 2022 so that laws, regulations or Government guidance no longer permit physical Shareholders' attendance, or if the Board should otherwise determine Shareholders' attendance at an open meeting to be contrary to the safety and wellbeing of Shareholders, alterations may be required to be made to the AGM format. In these circumstances, the Company will communicate to Shareholders any changes to arrangements by a London Stock Exchange announcement and through updates to the Company's website: www.europeanassets.co.uk.

The Board strongly advises all Shareholders to consider their personal circumstances before deciding whether or not to attend the AGM

in person. Any Shareholders who choose not to attend can submit questions regarding the resolutions proposed at the AGM, or the performance of the Company, to the dedicated email account: **europeanassetsagm@bmogam.com**. Questions should be submitted not later than Tuesday 10 May 2022. The Board will endeavour to ensure that questions received by such date are addressed at the meeting. In addition, so all Shareholders have an opportunity to view the AGM, the meeting will be recorded and will be available to view shortly thereafter on the Company's website as detailed above.

To ensure that each Shareholder's votes will count in the event that they cannot attend in person, or that Shareholder attendance has been restricted due to health and safety concerns, the Board would encourage all Shareholders to complete and submit their Form of Proxy or Form of Direction in advance of the AGM, in accordance with the requirements contained in the AGM notice set out on pages 73 to 77. Further, should the AGM be restricted, Shareholders are strongly encouraged to appoint the Chairman of the AGM as their proxy as any other person so appointed may not be admitted to the AGM, resulting in that Shareholder's vote not being counted.

Outlook

As discussed in my opening paragraphs, events in Ukraine have exacerbated what had already been a period of extreme volatility at the beginning of the year. Initial optimism over a recovery from the COVID-19 pandemic has been replaced with concern over not just the war but spiking energy costs and other pressures on the cost of living. Rapidly rising prices have prompted a more hawkish tone from the US Federal Reserve and the expectation that the era of exceptionally low interest rates may well be at its end. Not only has this caused precipitous falls in equity markets but a rapid change in market leadership with cheaper, perhaps, lower quality parts of the market leading performance.

It is fair to say that this might not be the best environment for a quality biased portfolio. We believe, however, the best counter to this uncertainty is to ensure your investments are comprised of highquality dynamic growth businesses. Companies that hold important positions in the value chain should be insulated from the worst effects of inflation while their long-term opportunities should allow them to continue to grow and prosper. Discipline around valuation is also vital as a change in the interest rate regime will have a disproportionate negative impact on expensive, long duration assets.

To help us reflect on the past 50 years, we have developed a 'timeline' to illustrate the major milestones not just in the Company's life but also in European and global history. This is reproduced on the inside back cover of this report. As we now face a volatile geopolitical and economic climate, it is worth remembering that European Assets Trust has weathered many periods of extreme volatility and despite this has over the longer term provided shareholders with an attractive income stream and a growing net asset value. We cannot predict the outcome of the present conflict but we will maintain our disciplined process and philosophy. This has always been our approach to deliver long term returns.

Jack Perry CBE Chairman 21 March 2022

Purpose, Strategy and Business Model

Purpose and strategy

The purpose of the Company is to achieve long-term growth of capital. A high distribution policy has been adopted with dividends paid out of current year net profits and the Distributable Reserve.

The strategy is to invest in quoted small and medium-sized companies in Europe, excluding the United Kingdom.

Investment policy and principal guidelines

The investment policy is to seek investments in small and mediumsized companies in Europe, excluding the United Kingdom, defined as those with a market capitalisation below that of the largest company in the EMIX Smaller European Companies (ex UK) Index.

The Company will not invest more than 20 per cent of its total assets in any one company and does not take legal or management control of any company in which it invests.

The Company does not restrict its investments to any specific industrial or geographical sector; a diversified geographical spread is maintained.

The Company does not seek to create a portfolio to take advantage of anticipated currency fluctuations.

The Company has the ability to undertake stock lending activities but does not anticipate doing so and would need to enter into a new agreement with its custodian before commencing.

The Company has the powers under its Articles to borrow an amount up to 20 per cent of its securities portfolio.

It is the intention of the Company barring unforeseen circumstances, to pay an annual dividend equivalent to six per cent of the NAV of the Company at the end of the preceding year.

Business model

The Directors have a duty to promote the success of the Company. As an investment company with no employees, the Board believes that the optimum basis for doing this and achieving the Company's objective, and strategy is a strong working relationship with the Company's appointed manager, BMO Investment Business Limited (the "Manager"). Within policies set and overseen by the Board, the Manager has been given overall responsibility for the management of the Company's assets, asset allocation, gearing, stock selection and risk.

As an Investment Trust the Company is not constrained by asset sales to meet redemptions and is well suited to investors seeking longer term returns. The share capital structure provides the flexibility to take a long-term view and stay invested while taking advantage of illiquidity throughout normal and volatile market conditions. All the Company's investments are listed. Having the ability to borrow to invest is a significant advantage over a number of other investment fund structures. The Board remains responsible for decisions over corporate strategy; corporate governance; risk and internal control assessment; setting policies as detailed on pages 20 and 21, setting limits on gearing and asset allocation; monitoring investment performance; and monitoring marketing performance.

Implementing the strategy

The investment management contract is with BMO Investment Business Limited ('the Manager') a wholly owned subsidiary of BMO Global Asset Management (Europe) Limited ('BMO GAM'). The Manager has been appointed as Alternative Investment Fund Manager ('AIF Manager'). BMO GAM is owned by Columbia Threadneedle UK International Limited which has Ameriprise Financial, Inc as its ultimate parent company.

Sam Cosh is the lead portfolio manager appointed by the Manager to the Company. He is assisted by Lucy Morris. Biographies of Sam Cosh and Lucy Morris who are members of the Global Smaller team at BMO GAM are provided on page 10. Details of the Manager's approach are provided on pages 14 and 15.

The fee that the Manager receives for its services is based on the value of assets under management of the Company, thus aligning its interests with those of the Shareholders. The ancillary functions of secretarial and marketing services are also provided by the Manager. The Manager is also responsible for the provision of administration to the Company. A separate administration fee is charged. Details of the management and administration fees payable to the Manager are provided on page 35.

Environmental, Social and Governance ('ESG') Impact

Our ESG policies are set out on pages 24 to 27. The direct impact of our activities is minimal as the Company has no employees, premises, physical assets or operations either as a producer or a provider of goods or services. Its indirect impact occurs through the investments that it makes and this is mitigated through BMO GAM's Responsible Investment Approach as explained on pages 24 to 27.

Manager evaluation

Investment performance and responsible ownership are fundamental to delivering sustainable long-term growth in capital for the Company's Shareholders and therefore an important responsibility of the Board is exercising a robust annual evaluation of the Manager's performance. This is conducted by the Management Engagement Committee of the Board. This is an essential part of the strong governance that is carried out by the Board, all the members of which are independent and nonexecutive. The process for the evaluation for the year under review and the basis on which the decision to reappoint the Manager for another year are set out on page 45. As noted above, the management fee is based on the value of assets under management of the Company, thus fully aligning the Manager's interests with those of Shareholders.

Gearing strategy

The Company has the ability to borrow up to an amount of 20 per cent of the value of its investment portfolio.

At 31 December 2021 the Company had drawn \leq 30 million from its \leq 45 million borrowing facility with RBSI and held cash balances of \leq 9.9 million, resulting in gearing of 3.2%.

Liquidity management

The Company has share issuance and buy back authorities which are designed to minimise the volatility of its share price relative to its Net Asset Value ("NAV").

Communication and marketing with key stakeholders

The Company fosters good working relationships with its key stakeholders; the Manager, Shareholders, suppliers and contractors. As an investment trust the Company has no employees. With approximately 83% of the shares held by retail investors, and savings or execution-only platforms representing an increasingly significant and growing element of the Shareholder base, the Company remains focused with its Manager on promoting its success. All appropriate channels are used including the internet and social media as well as the BMO Savings Plans.

The Company's activities and performance are reported through the publication of its financial statements but the majority of Shareholders and BMO Savings Plan investors prefer not to receive such detailed information. To avoid losing this essential line of communication, the Company issues a short notification with the key highlights of its half-yearly and annual results. The Company also issues a monthly factsheet. All stakeholders can locate the full information on the Company's website, www.europeanassets.co.uk.

In normal circumstances the Annual General Meeting ("AGM") of the Company provides a forum, both formal and informal for Shareholders to meet and discuss issues with the Directors and Fund Manager. Through the Manager, the Company also ensures that BMO Savings Plan investors are encouraged to attend and vote at annual general meetings in addition to those who hold their shares on the main shareholder register. Details of the proxy voting results on each resolution are published on the Company's website where there is also a link to the daily publication of the Company's NAV and its monthly factsheet.

The Manager also has in place a programme of meetings designed to foster good relations with wealth managers in promoting the Company's investment proposition. These meetings are reported regularly to the Board. Any contact with the Company's institutional Shareholders is also reported. The Chairman and Senior Independent Director are available to meet with major Shareholders.

Managing risks and opportunities

Like all businesses, investment opportunities do not come without risks and uncertainties and so the performance of the Manager is monitored at each board meeting. In addition to managing the Company's investments, the ancillary functions of administration, secretarial, accounting and marketing services are all carried out by the Manager. The Board receives reports on the investment portfolios; the wider portfolio structure; risks; income and expense forecasts; internal control procedures; marketing; shareholder and other stakeholder issues, including the Company's share price premium or discount to NAV; and accounting and regulatory updates. Shareholders can assess the financial performance of the Company from the Key Performance Indicators that are set out on page 19. The Board has undertaken a robust assessment of the principal and emerging risks facing the Company. The Principal Risks that the Board considers the Company faces are detailed on page 28.

The risk of not achieving the Company's objective, or of consistently underperforming the benchmark or peer group, may arise from any or all of inappropriate asset allocation, poor market conditions, ineffective or expensive gearing, poor cost control, loss of assets and service provider governance issues. In addition to regularly monitoring the Manager's performance, their commitment and available resources and their systems and controls, the Directors also review the quality and value of services provided by other principal suppliers. These include the Custodian and Depositary in their duties in respect of the safeguarding of the assets.

The principal policies that support the strategy are set out on page 20, whilst the Investment Manager's review of activity in the year can be found on page 11.

Investment Managers



Sam Cosh, Lead Manager is a Director at BMO GAM. Sam joined BMO GAM in 2010 from BNP Investment Partners and was appointed Lead Manager for European Assets Trust during 2011. Sam also manages the European investments of BMO Global Smaller Companies PLC. He has twenty years' experience in European equities, principally within small and mid cap mandates.



Lucy Morris, Manager is a Director at BMO GAM in the Global Smaller Companies Team. Lucy joined the business in 2007, originally working in the Performance Analytics team before transferring to Equities in 2011. She has worked on European Small Cap mandates since that point which include European Assets Trust as well as the European investments of BMO Global Smaller Companies PLC. She also manages the BMO European Smaller Companies open ended fund. Lucy holds the Investment Management Certificate and is a CFA Charterholder.

Investment Manager's Review



Sam Cosh, Lead Manager

"Our technology holdings had an exceptional year leading our performance, with good stock selection being the main driver."

Market Backdrop

Investors entered the year with confidence, the markets having rallied on the back of the positive vaccine data announced towards the end of 2020. 2021 was therefore supposed to see the end of COVID-19 and the recovery of the global economy. While this was not quite the case, equities delivered good gains over the year, though most of the returns occurred in the first half when optimism around an uninhibited recovery was strongest. The second half was more challenging with the emergence of new variants, firstly Delta and more recently Omicron, putting a dampener on this optimism, albeit temporarily. In fact, most of the year was characterised by wild swings in sentiment. As COVID-19 variants emerged, the market lurched towards quality, growth assets. However, this changed rapidly, with improving data relating to hospitalisations and vaccination rates and their effectiveness.

The second half of the year also had to contend with the spectre of rising inflation. Corporates were faced with significant supply chain challenges. With improving demand, this led to component shortages and rising input costs, with energy and raw material prices accelerating higher towards the year end. Inflation data consequently increased rapidly with, for example, the US Consumer Price Index in November reaching its highest level for 39 years. This resulted in expectations of more rapid monetary tightening from the Federal Reserve with bond yields increasing, prompting market leadership to rotate towards more value and cyclical areas of the market. These moves have accelerated into the new year which we will discuss in more detail in the outlook section.

Rising inflation can impact interest rate expectations and this in turn can influence currency movements. The UK for example is further along the monetary tightening cycle than Europe, which had lagged in its vaccination rate and maintained more social restrictions, potentially impacting the economy for longer. These factors help explain, at least in part, why the Euro struggled against Pound Sterling ("GBP"). As we translate the value of our assets back to our reporting currency, the depreciation of the Euro against GBP, dampened our returns in 2021, though as has been reported and as discussed below, we were still able to deliver a strong year, both in absolute and relative terms, for our shareholders.

Portfolio Performance/Attribution

We were pleased to report a very strong share price performance and a NAV total return ahead of the benchmark. This performance allowed the Company to announce a 10% increase in dividend. Our technology holdings had an exceptional year leading our performance, with good stock selection being the main driver. Most of our positions in this area benefit from long term structural trends such as digitalisation and while we are aware of significant volatility in the sector currently with valuations under pressure, we are confident in their long-term potential. For example, our semiconductor holdings, Nordic Semiconductor and ASM International, were the largest contributors. Nordic is the leading designer globally of low power Bluetooth chips and is benefitting from the proliferation of connected devices. In addition to Bluetooth, they have been investing in two new business areas; power management integrated circuits and cellular 'internet of things' microchips. Both areas saw some promising progress last year. In total the company's order backlog improved by five times, which clearly bodes well for the future.

ASM International produces semiconductor manufacturing equipment. The semiconductor industry capital spend has increased dramatically over the last few years, driven by huge demand for technology and increased data consumption. The area has also become politically sensitive as countries attempt to break free from the reliance of extended supply chains. We therefore expect this demand to continue. ASM International also benefits from the ever shrinking size of semiconductors with their equipment being particularly relevant for smaller chip manufacturing.

Other technology holdings of note that performed well were Lectra, the French manufacturer of material cutting machines and related software, and Alten, the French listed provider of engineering R&D outsourcing. Both companies benefitted from expectations of an economic recovery and saw better demand as the industrial sectors that they depend on saw increased activity levels.

Our financial holdings also contributed well to performance. Ringkjoebing Landbobank, the regional Danish bank, continued its outstanding record of delivery and this year was no exception, though the expectation of higher interest rates, something that has been a headwind for the sector, provided an additional tailwind. This similarly helped Sparebank, the local Norwegian bank, which also benefitted from a rising energy market and the effect that this would have on the local economy. Storebrand, the Norwegian life insurance company, also performed well. Low interest rates have been a real challenge for its legacy guaranteed life business, but the prospects of higher rates, helps its transition to more profitable fee-based business. This also brought forward expectation of higher dividends. Other stocks worthy of mention are MIPs, the Swedish safety technology business, and IMCD, the Dutch listed specialist chemical distributor. MIPs designs helmet inlays that improve injury outcomes following crashes. They produced an exceptional operating performance last year but also made good progress in growing in the safety industry, a market which is bigger in terms of revenue opportunity than the areas which they are currently exposed to. IMCD also continued their excellent track record of earnings growth, again beating market expectations. They also announced a series of acquisitions which have improved their market position and geographical reach.

Looking at where we suffered, we were a victim of a theme that emerged in the second half of the year. E-commerce, or online companies were de-rated en-masse as the market looked to sell perceived COVID-19 winners to fund investments in the post-virus recovery. Global Fashion Group was hurt particularly badly as, not only did they suffer alongside their regional competitors, but they also issued some disappointing results. A combination of a more competitive market in Latin America and a weak trading period towards the end of the year saw the shares sell off aggressively. We think this has been overdone and believe the long-term investment case remains intact, however, we acknowledge that whilst the market focuses on the impact of higher interest rates, the shares will struggle.

Just Eat Takeaway, the food delivery platform, had similar issues. However, we decided to sell the stock as we felt that the competitive position in key countries had deteriorated markedly. Although the shares hurt us over the year the decision to sell was correct as performance has continued to deteriorate. Mister Spex, an omnichannel glasses retailer, which we bought during its IPO, also struggled as COVID-19 related lockdowns impacted their bricks and mortar revenues.

Another disappointing performer was Fjordkraft, the Norwegian energy provider. Norwegian lockdowns impinged on their ability to acquire new customers, whilst they struggled to pass on rising energy prices on a timely basis. We sold our holding following a reassessment of the quality of the business model.

Portfolio Activity

Shareholders will remember that 2020 was an unusual period of activity for the Company, as we took advantage of the market related sell off. 2021 was far more muted with activity returning to more normalised levels. In addition to Mister Spex mentioned above, we added three more positions.

We bought back into Tecan, the Swiss provider of healthcare automation equipment for the molecular and invitro diagnostics market. The shares had underperformed since we had sold the position late in 2020 and had announced an attractive, value accretive acquisition earlier in the year. Given the attractive growth outlook we felt that the valuation was attractive enough to warrant re-purchase.

The Thule group, listed in Sweden, manufacture bike racks and cargo carriers for vehicles, products for other active outdoor leisure usage and have recently expanded into offering pushchairs and strollers. They have established large market shares and a strong brand reputation in most of their product categories which has led to strong growth and attractive margins. The areas they operate in are



Lotus Bakeries' Biscoff Spread.

anticipated to grow strongly as outdoor pursuits become more popular and populations become more active.

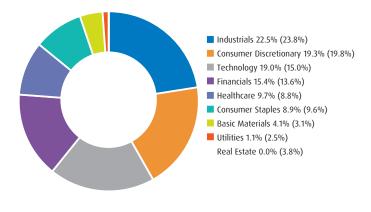
Lotus Bakeries, listed in Belgium, is best known for its famous speculoos biscuits and spread sold under the Biscoff brand. They have the opportunity to expand the global reach of their products into new geographies, such as the United States, which provides an attractive runway for growth whilst also utilising the brand and unique taste to expand into adjacent categories such as ice cream and chocolate. Alongside this the company also own well regarded "healthy snacking" brands Nakd, Trek and Bear which provide an alternative path of growth as they use their wide distribution network to expand their reach beyond the UK market where they were created.

In addition to the disposal of Fjordkraft and Just Eat Takeaway mentioned above, we have sold our holdings in Elekta, the equipment manufacturer used in cancer therapies, and Remy Cointreau, the Cognac brand owner. The former was sold due to concerns over their competitive position and the latter due to concerns over valuation.

Outlook

The year has started with extreme volatility with significant falls across most markets. Initially this was prompted by the US Federal Reserve's response to persistently high inflation data indicating a monetary tightening programme beginning with an interest rate hike in March. Higher interest rates are a valuation headwind for longer duration assets, so it is no surprise that quality, growth areas of the market have suffered. Healthcare and technology significantly underperformed over this period and market leadership transitioned to value areas. We have a quality biased portfolio with significant holdings in these areas, so it is fair to say that it was a challenging start to the year for the Company.

Portfolio Split by Sector at 31 December 2021



The more recent period has of course been dominated by the appalling events in Ukraine. Not surprisingly the market sell off has accelerated and European equities have borne the brunt of this and are now heavily in negative territory. A more defensive bias has now prevailed, and our portfolio has fared better relatively, though inevitably still suffering large absolute losses.

We do not know how long the war will last or what the specific long-term ramifications will be, but we acted quickly on outset of hostilities. We reduced gearing moving to a small net cash position and reduced holdings that have operating exposure to the region or are over exposed to rising energy costs. None of our holdings are listed or domiciled in Russia or Ukraine. We continue to closely assess the portfolio in light of the current environment and will continue to execute our philosophy and process identifying any quality companies that fall to attractive levels as we did during the COVID-19 related sell-off in early 2020. While we of course understand that this crisis is very different and potentially more catastrophic and wide ranging we believe that buying good quality assets at attractive prices is the best way to deliver good long-term returns.

Sam Cosh Lead Investment Manager BMO Investment Business Limited 21 March 2022

Investment Manager's Investment Philosophy and Process

There are approximately 4,000 quoted European (ex UK) small and mid-cap companies. This is a large, diversified universe of exciting opportunities and is not necessarily well researched or understood properly. This leads to 'market inefficiency' that we, as disciplined stock pickers, can take advantage of to deliver superior investment performance over the long term.

Our philosophy is based on our belief that companies that can compound high returns over an enduring period tend to be undervalued by the market. We want to invest in these high-quality companies, or those that have the business models that will achieve quality characteristics in the future. Integral to this approach is understanding the competitive advantages, or moats, of these companies. After all this is what will allow a business to defend or improve its market position delivering growing profits for shareholders.

While we do not necessarily target specific sectors, our philosophy will naturally lead us towards certain areas or themes where long-term growth of superior cash flow is more likely. This will result in a portfolio that is significantly differentiated against the benchmark.

Integral to our assessment of quality is an analysis of Environmental, Social and Governance ("**ESG**") issues that face the Company and its response to them. More details can be found on pages 24 to 27.

Management teams of smaller companies have a huge role to play in the evolution of their businesses. How they are motivated, rewarded, and allocate capital is crucial in a company's development, for better or for worse. We want to invest alongside management teams who make good long-term decisions and are rewarded for doing so. This often leads us to have a natural affinity towards family businesses, owneroperators, who are successful entrepreneurs, who tend to be good guardians of capital and reinvest their profits intelligently. While we believe the evolution of a company's profits and cash generation will be the principal determinant of shareholder returns, we also believe the price that you pay for an asset is also crucial in delivering long term performance. Maintaining valuation discipline is crucial to long term returns and often requires patience. Companies that reach our quality hurdle but do not appear reasonably valued are placed on our watch list. This allows us to execute quickly when the opportunity presents itself.

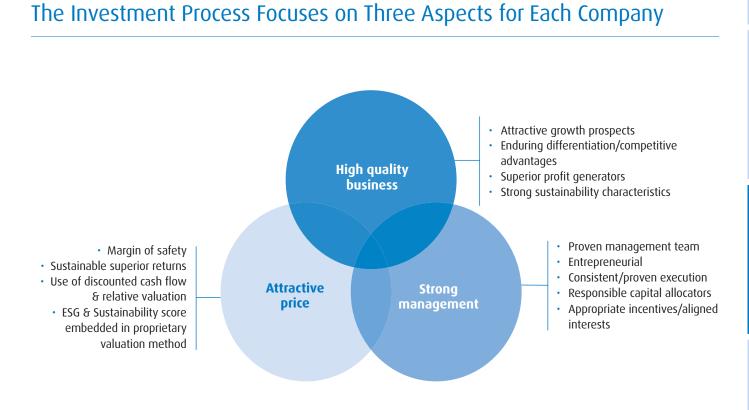
Ultimately this approach should lead to a portfolio of quality smaller companies with the following characteristics:

- Proven business models that are defended by scale, intellectual property, brand or market positions
- Management teams that have the right balance of entrepreneurial flair and rational capital allocation, who are incentivised appropriately
- Higher growth rates, margins and returns on capital than the market
- Superior cash flow generation and strong balance sheets that provide stability and opportunity for value added deployment
- Investments fit for the future with attractive ESG credentials

Continuous Monitoring Process



Source: BMO GAM



Having a disciplined process is essential in driving a consistent application of our philosophy. We undertake our own research which is peer reviewed by the wider investment team prior to a purchase decision. This ensures the benefit of shared knowledge and experience is brought to bear on each investment. The original investment thesis is retested particularly if the company or its share price performs below expectations.

Like all investors, we are having to make assessments about the future and take decisions in the face of uncertainty. There is a real possibility of being wrong. We believe we can mitigate this risk by following this long-term philosophy, emphasising a number of factors: thorough independent research; the need for a margin of safety on purchase; continuous monitoring; and diversification of the investment portfolio. Reasons to sell can be driven by positive or negative factors: positive if the value of the company has risen to an excessive valuation, or negative, if the assessment of the company's long-term value drivers deteriorates significantly. We believe this approach gives us the best chance of delivering attractive long term returns for our shareholders.

Sam Cosh

Lead Investment Manager BMO Investment Business Limited 21 March 2022

Ten Largest Holdings as at 31 December 2021

1.	Ringkjoebing Landbobank (3) Denmark	2.	Nordic Semiconductor (15)	
	High quality regional Danish bank with a long track record of "sticky" customers, low loan losses and good returns on equity. They have a dominant position in their local region, and have been growing outside this as they take advantage of lower quality competitors.		Global leading designer of bluetooth semiconductors with additional potential in power management integrated circuits and cellular internet o things. Demand is driven by the growth in connected devices as the work transforms digitally.	f J
	3.3% of total investments £17,985,225 value		3.2% of total investments £17,081,453 value	5
	www.landbobanken.dk		www.nordicsemi.com	
3.	Interpump (24)	4.	. Lectra (11)	
	Italy Manufacturer of ultra high pressure pumps used for fluid movement and hydraulic components installed on vocational trucks and other machinery. Proven resilient operator as a result of diverse end markets and high quality product, highly cash generative and excellent capital allocation record.		France Manufacturer of Computer Aided Design & Manufacturing (CAD/CAM) software and hardware used for textile processing and cutting primarily b the fashion, automotive and furniture industries. Attractive business mod characterised by high degree of recurring revenue leads to strong margine and returns.	el
	3.0% of total investments £16,159,317 value		2.9% of total investments £15,748,899 value	9
	www.interpumpgroup.it		www.lectra.com/en	
5.	Cancom (17) Germany Leading value added IT hardware and software reseller who are helping German SMEs with their digital transformation. Margins are improving as the mix shifts towards software and cloud related services.	6.	 Storebrand (19) Norway Leading Norwegian life insurer and asset manager. Returns are improving as the capital intensive guaranteed life book diminishes and their more profitable fee based business improves. This should lead to a higher ratin and significant return of capital. 	
	2.9% of total investments £15,515,821 value		2.9% of total investments £15,459,738 value www.storebrand.no	5
7.	MIPS (37)	8.	. Tecan (New)	
	Sweden		Switzerland	
	Safety techology company that have designed a Brain Protection System that sits within helmets and improves injury outcomes following crashes. They are penetrating the bicycle, MOTO, and snow market and significant potential lies in the safety market.		Tecan is a leading global provider of automated laboratory instruments ar solutions. Their systems and components improve productivity in a marke that is growing strongly driven by increasingly personalised diagnostic needs.	
	2.9% of total investments £15,282,134 value		2.8% of total investments £15,262,319 value	e
	www.mipscorp.com/en		www.tecan.com	
9.	Stratec (18)	10	D. flatexDEGIRO (4)	
	Germany		Germany	
	Manufacturer of analyser systems and instruments for global customers in the field of invitro-diagnostics. Has strong customer/partner relationships where they are fully embedded leading to durable and recurring revenues and is exposed to fast growing end markets.		German listed online broker, flatex, recently became a pan-european brol following its acquisition of Dutch company DeGiro. With a strong technolo proposition, low cost online brokers are taking share from the incumbent: who tend to be traditional banks.	qy
	2.8% of total investments £14,885,226 value		2.7% of total investments £14,371,025 value	5
	www.stratec.com		www.flatex.de/en	

Investment Portfolio as at 31 December 2021

Company	Nature of Business	Valuation £'000	% of Total Assets	Country of Incorporation
Ringkjoebing Landbobank	Regional Banking Market London in Low Dower Divisional Science duston Design	17,985	3.4%	Denmark
Nordic Semiconductor	Market Leader in Low Power Bluetooth Semiconductor Design	17,081	3.3%	Norway
Interpump	Industrial Producer of Fluid Movement Pumps and Hydraulic Components	16,159	3.1%	Italy
Lectra	Provider to the Fashion, Automotive and Furniture Industries	15,749	3.0%	France
Cancom	Information Technology Services Provider	15,516	3.0%	Germany
Storebrand	Long-term Savings and Insurance	15,460	2.9%	Norway
MIPS	Helmet Safety	15,282	2.9%	Sweden
Tecan	Automated Laboratory Instruments and Solutions	15,262	2.9%	Switzerland
Stratec	Manufacturer of Invitro Diagnostic Instrumentation and Consumables	14,885	2.8%	Germany
flatexDEGIRO	Online Broker	14,371	2.7%	Germany
Ten largest investments		157,750	30.0%	
IMCD	Speciality Chemical Distributer	14,152	2.7%	Netherlands
Azimut	Asset Management	13,993	2.7%	Italy
Alten	Outsourced Engineering and R&D Provider	13,478	2.6%	France
Atea	Value Added IT Hardware and Software Reseller	13,446	2.6%	Norway
Gerresheimer	Glass and Plastic Containers	13,334	2.5%	Germany
SpareBank	Banking	13,201	2.5%	Norway
Wizz Air	Budget Airline	12,709	2.4%	Switzerland
SIG Combibloc	Systems and Consumables Provider for Aseptic Packaging	11,787	2.2%	Switzerland
Karnov	Mission Critical Information Provider to the Legal Industry	11,585	2.2%	Sweden
ASM International	Semiconductor Equipment	11,088	2.1%	Netherlands
Twenty largest investments		286,523	54.5%	
Dometic	Manufacturer of Cooling Equipment	11,083	2.1%	Sweden
Thule	Outdoor and Transportation Product Manufacturer	11,063	2.1%	Sweden
Sligro Food Group	Food and Beverage Provider	11,020	2.1%	Netherlands
Sdiptech	Industrial Consolidator Focused on Sustainability	11,002	2.1%	Sweden
Forbo	Flooring, Adhesives and Conveyor Belts	10,793	2.1%	Switzerland
Norma	Plastic and Metal Based Components	10,681	2.0%	Germany
Marr	Food Service Provider	10,606	2.0%	Italy
Vidrala	Manufacturer and Supplier of Glass Containers	10,546	2.0%	Spain
Fluidra	Swimming Pool Equipment and Maintenance	10,472	2.0%	Spain
Verallia	Glass Bottle Manufacturer	10,208	1.9%	France
Thirty largest investments		393,997	74.9%	
HelloFresh	Home Meal Kit Provider	9,716	1.9%	Germany
Lotus Bakeries	Indulgent and Natural Snack Manufacturer	9,370	1.8%	Belgium
Marel	Solutions for Poultry, Fish and Meat Processing Industries	9,357	1.8%	Iceland
CTS Eventim	Concerts and Ticketing	9,133	1.7%	Germany
SimCorp	Provider of Highly Specialised Software for the Investment Management Industry	9,019	1.7%	Denmark
Indutrade	Niche Industrial Conglomerate	8,968	1.7%	Sweden
Scout24	Digital Real Estate Marketplace	8,896	1.7%	Germany
Amorim	Cork Product Producer	8,649	1.7%	Portugal
Carasent	Cloud Healthcare Software Provider	8,535	1.6%	Norway
Avanza Bank	Swedish Savings and Investment Platform	8,137	1.6%	Sweden
		-,		2

Company	Nature of Business	Valuation £'000	% of Total Assets	Country of Incorporation
Symrise	Speciality Chemicals	7,927	1.5%	Germany
Coor	Provider of Integrated Facilities Management and Consulting Services	7,904	1.5%	Sweden
Cairn Homes	House Builder	7,567	1.4%	Ireland
Royal Unibrew	Nordic and Baltic Beverage Producer	7,449	1.4%	Denmark
Patrizia	Real Estate Asset Manager	6,124	1.2%	Germany
Global Fashion	Online Fashion Retailer	5,951	1.1%	Germany
Rational	Specialist in Hot Food Preparation for Professionals	5,849	1.1%	Germany
Mister Spex	Omnichannel Eyewear Retailer	3,667	0.7%	Germany
V Zug	Luxury Household Appliance Manufacturer and Service Provider	3,541	0.7%	Switzerland
Total investments		539,756	102.7%	
Net current liabilities		(14,321)	(2.7%)	
Net assets		525,435	100.0%	

Key Performance Indicators

The Board recognises that it is longer term share price performance that is most important to the Company's investors. Underlying share price performance is driven by the performance of the Net Asset Value. The overriding priority is to continue to strive for the consistent achievement of relative outperformance; adding value for Shareholders through Net Asset Value and Share Price Total Return; the management of the Company's share price premium/ discount; dividend yield; low and competitive ongoing charges; and effective marketing. The Board assesses its performance in meeting the Company's objective against the following key performance indicators ("KPIs"):

- 1. Net Asset Value per share Total Return
- 2. Share Price Total Return
- 3. Premium / (discount) to Net Asset Value
- 4. Ongoing charges
- 5. Shares issued / (bought back)

Information in relation to these KPIs is set out in the tables below. Commentary can be found in the Chairman's Statement and the Investment Manager's Review.

Net Asset Value per share Sterling total return performance at 31 December 2021 [‡]					
	1 Year %	3 Years %	5 Years %	10 Years %	
European Assets Trust*	16.3	69.7	76.0	333.2	
EMIX Smaller European (ex. UK) Companies Index [¥]	14.9	64.8	77.4	304.4	

Source: BMO GAM, Refinitiv Eikon

Share price sterling total return performance at 31 December 2021 [‡]					
	1 Year %	3 Years %	5 Years %	10 Years %	
European Assets Trust*	23.2	81.9	88.0	381.1	
EMIX Smaller European (ex. UK) Companies Index [¥]	14.9	64.8	77.4	304.4	

Average (Discount)/Premium ^{‡*}		Ongoing charges as at 31 December ^{‡*}	
For the year ended 31 December	0/0		0/0
2021	(6.7)	2021	0.89
2020	(10.0)	2020	0.95
2019	(5.2)	2019	1.11
2018	(9.5)	2018	1.11
2017	0.7	2017	1.06
	Source: BMO GAM		Source: BMO GA

Shares issued during the year ended 31 December [‡]		
2021	-	
2020	134,573	
2019∞	179,383	
2018 [†]	12,312,883	
2017†	15,553,450	

Source: BMO GAM

[‡] EAT NV prior to the migration on 16 March 2019.

* With effect from 1 April 2021 the benchmark changed from EMIX Smaller European Companies (ex UK) Index (gross) to EMIX Smaller European Companies (ex UK) Index (net).

* See Alternative Performance Measures on page 83 for explanation.

[†] Rebased for stock split of 3 May 2018.

Strategic Report

 $^{^{\}infty}$ Excludes issuance related to the migration on 16 March 2019.

Principal Policies

Investment

The Company is required to have a publicly available investment policy from which shareholders, prospective investors and stakeholders can understand the scope of its investment remit and constraints. Any material changes to this policy can only be made with the approval of Shareholders and the Financial Conduct Authority.

Details of the investment policy are provided on page 8.

In the event of a breach of the Company's investment policy, the Manager shall promptly inform the Board and if the Board considers the breach to be material, notification will be made by a regulatory information service to the London Stock Exchange.

Dividends

The level of dividend paid by the Company each year is determined by the Board in accordance with the Company's distribution policy. It is the intention of the Company, barring unforeseen circumstances, to pay an annual dividend equivalent to six per cent of the NAV of the Company at the end of the preceding year. The Company expects to pay the dividend in four equal instalments in January, April, July and October each year. With effect from 1 January 2020 dividends have been declared in Sterling rather than Euro.

The Company will pay dividends on the shares only to the extent that it has distributable reserves available for that purpose. Dividends are funded from current year revenue profits and the Distributable Reserve.

The Board is mindful that many Shareholders reinvest their dividends through schemes operated by savings plans and platforms.

Borrowings

The Company's borrowings shall not (without the sanction of a general meeting of the Company) exceed an amount equal to the aggregate of 20% of the book value of its securities portfolio and its subsidiaries (if any).

Currency hedging

Due to its investment focus on investing in companies in Europe, the Company's investments can be denominated and quoted in currencies other than Euro. The Company does not seek to create a portfolio to take advantage of anticipated currency fluctuations and has no current intention of seeking to hedge any currency exposure which may arise from investing in non Euro denominated investments. Since January 2020 the Board has declared dividends in Sterling, a change from the previous practice of declaring in Euro. This change provides greater certainty of income for the overwhelming majority of the Company's Shareholders who choose to receive their dividends in Sterling rather than Euros. To attempt to manage any Sterling/ Euro exchange rate exposure which may arise from this change in the currency of the dividend, the Company has entered into forward currency hedging contracts to cover this specific exposure.

Taxation

The Board's policy towards taxation is one of full commitment to complying with applicable legislation and statutory guidelines. It is essential that the Company always retains its investment trust tax status by complying with Section 1158 of the Corporation Tax Act 2010 ("Section 1158") such that it does not suffer UK Corporation Tax on capital gains. The Company has received approval from HMRC as an investment trust under Section 1158 and has since continued to comply with the eligibility conditions. The Manager also ensures that the Company submits correct taxation returns annually to HMRC; settles promptly any taxation due; and claims back, where possible, all taxes suffered in excess of taxation treaty rates on non-UK dividend receipts.

Liquidity

The Board recognises the need to address any sustained and significant imbalance of buyers and sellers which might otherwise lead to shares trading at a material discount or premium to NAV per share. While it has not adopted any formal discount or premium targets which would dictate the point at which the Company would seek to purchase shares or issue further shares, the Board is committed to utilising its share purchase and share issuance authorities where appropriate in such a way as to mitigate the effects of any such imbalance. In considering whether buyback or issuance might be appropriate in any particular set of circumstances, the Board will take into account: the prevailing market conditions; the degree of NAV accretion that will result from the buyback or issuance; the cash resources readily available to the Company; the immediate pipeline of investment opportunities open to the Company; and the working capital requirements of the Company.

Board diversity

The Board's policy towards the appointment of non-executive directors is based on its belief in the benefits of having a diverse range of experience, skills, length of service and backgrounds. The policy is always to appoint the best person for the role and, by way of this policy statement, it is confirmed that there will be no discrimination on the grounds of gender, race, ethnicity, religion, sexual orientation, age or physical ability.

The overriding aim of the policy is to ensure that the Board is composed of the best combination of people for ensuring the delivery of the Company's objective. In achieving gender diversity, the Board's composition on 31 December 2021 of three male and two female Directors met the target of 33% of women on FTSE 350 company boards set under The Hampton-Alexander Review.

The Board is also compliant with the target of the Parker Review to have at least one non-white director by 2021 for FTSE 100 and by 2024 for FTSE 250 companies.

Integrity and business ethics

The Company applies a strict anti-bribery and anti-corruption policy insofar as it applies to any directors or employee of the Manager or of any other organisation with which it conducts business. The Board also ensures that adequate procedures are in place and followed in respect of third-party appointments, acceptance of gifts and hospitality and similar matters.

Prevention of the facilitation of tax evasion

The Company is committed to compliance with the UK's Criminal Finances Act 2017, designed to prevent tax evasion in the jurisdictions in which it operates. The policy is based on a risk assessment undertaken by the Board and professional advice is sought as and when deemed necessary.

Modern Slavery Act 2015

The Company is an investment company with no employees or customers and does not provide goods or services in the normal course of business. The Company has appointed the Manager to manage the investments, engage on ESG issues and to carry out administrative and secretarial services.

The Company's own supply chain consists predominately of professional advisers and service providers in the financial services industry, which is highly regulated. The Board therefore believes that the potential for acts of modern slavery or human trafficking in the Company's own environment is extremely low.

On behalf of the Board

Jack Perry Chairman 21 March 2022

Promoting the Success of the Company

Under Section 172 of the Companies Act 2006, the Directors have a duty to act in a way they consider, in good faith, would be most likely to promote the success of the Company for the benefit of its members as a whole, and in doing so, have regard, amongst other matters, to:

- the likely consequences of any decision in the long term;
- the interests of the Company's Shareholders;
- the need to foster the Company's business relationships with suppliers, customers and others;
- the impact of the Company's operations on the community and environment;
- the desirability of the Company maintaining a reputation for high standards of business conduct; and
- the need to act fairly as between members of the Company.

The Stakeholders of the Company

As explained on page 8, the Company is an externally managed investment company and has no employees, customers or premises. The key stakeholders are the Shareholders, the Manager, suppliers, regulators and service providers.

The Board believes that the optimum basis for meeting its duty to promote the success of the Company is by appointing and managing third parties with the requisite performance records, resources, infrastructure, experience and control environments to deliver the services required to achieve the investment objective and successfully operate the Company.

By developing strong and constructive working relationships with these parties, the Board seeks to ensure high standards of business conduct are adhered to at all times and service levels are enhanced whenever possible. This combined with the careful management of costs is for the benefit of all Shareholders who are also key stakeholders.

Engagement with Shareholders

The Directors value engagement with Shareholders. The Company's website www.europeanassets.co.uk is available to all Shareholders and key decisions are announced to the London Stock Exchange through a Regulatory News Service.

The Company holds an Annual General Meeting. In normal circumstances the Shareholders are invited to attend, and this provides an open forum for them to discuss issues and matters of concern with

the Board and representatives of the Manager and the Company's advisors.

The Manager also engages with the Company's larger Shareholders and the outcome of these discussions are reported to the Board at the following Board Meeting. Shareholders are invited to communicate with the Board through the Chairman or Company Secretary. Alternatively, issues can be discussed with the Company's Senior Independent Director, who can be contacted at the Company's registered office address detailed on page 31.

Manager and Service Providers

The Company's primary working relationship is with the Manager. The portfolio activities undertaken by the Manager and the impact of decisions taken are set out in the Investment Manager's Review on pages 11 to 13. On pages 24 to 27 information is provided on the Company's approach towards responsible investment. The Directors are supportive of the Manager's approach, which includes engagement with the investee companies on ESG issues and how this links with the United Nations Sustainable Development Goals ("**SDGs**"). Further information on the annual evaluation of the Manager, to ensure its continued appointment remains in the best interests of Shareholders, is set out on page 45.

Service providers such as, JP Morgan Chase Bank ("**the Bank** and **the Custodian**"), JP Morgan Europe Limited ("**the Depositary**"), Panmure Gordon ("**the Broker**"), The Bank of Nova Scotia, London Branch ("**the Lender**") and Computershare Investor Services PLC ("**the Registrar**") are also considered key stakeholders. The Board receives regular reports from them and evaluates them to ensure expectations on service delivery are met.

2021 – Key Board Decisions

The Company's Stakeholders are always considered when the Board makes decisions and key examples this year include:

Dividends

The Board is aware that dividend income is important to Shareholders. A high distribution policy has been adopted with a stated aim to pay Shareholders a dividend of 6% based on the NAV on 31 December each year.

The economic impact of COVID-19 resulted in a reduction in the portfolio income the Company receives from its investments. The Directors have, however, been able to maintain the Company's high distribution policy as the dividend can be funded from current year revenue profits and the Distributable Reserve. The Distributable Reserve, which had a value of £322.7 million as at 31 December 2021 was created during the migration of the Company from the Netherlands to the United Kingdom.

Ongoing charges

The Board monitors closely the costs of the Company. The ongoing charges for the year ended 31 December 2021 is 0.89%. This is the lowest rate ever recorded by the Company and is a consequence of annual cost savings arising from the migration of the Company from the Netherlands to the United Kingdom coupled with the reduction in investment management fee rates implemented from 1 April 2020.

Share issuance and buy-backs

Ensuring that liquidity is maintained for the Company's shares is important to Shareholders. The Directors sought and received the authority from Shareholders at the 2021 AGM the power to issue and buyback shares. At each Board Meeting the Directors will consider the current level and direction of the discount that the Company's shares price trades to its NAV. Representatives of the Company's broker, Panmure Gordon, will attend most Board meetings and provide an update on the demand for the Company's shares. During the year ended 31 December 2021 the Company did not buyback or issue shares. The discount as at 31 December 2021 was 4.4% (2020: 9.4%).

Board succession planning

With effect from 26 February 2021 Pui Kei Yuen was appointed to the Board. Laurence Jacquot retired from the Board on 13 May 2021 having served nine years. These changes allowed for the retirement of the Company's longest serving Director while maintaining an appropriate balance of skills and experience on the Board.

A plan for the orderly succession for all directors has been developed, commencing with the planned retirement of the Chairman in 2024. The recruitment for this role, using external consultants, will take place in late 2022/early 2023 with a view to appointing a successor in Spring 2023. This will allow for a period of overlap before the Chairman's retirement.



Thule ProRide is the world's best selling roof mounted bike carrier.

Sustainability and ESG

As stewards of more than £525 million of assets, we support positive change. The Company benefits from the Manager's leadership in this field.

Our approach

Environmental, Social and Governance (**"ESG"**) issues are the three central factors in measuring sustainability and can present both opportunities and threats to the long-term investment performance the Company aims to deliver to Shareholders. The Board is therefore committed to taking a responsible approach to ESG matters. There are two strands to this approach:

- The Company's own responsibilities on matters such as governance; and
- The impact it has through the investments that are made on its behalf by its Manager.

The Company's compliance with the revised AIC Code of Corporate Governance is detailed in the Corporate Governance Statement on pages 37 to 39. In addition, the Principal Policies statement on pages 20 and 21 notes the Company's policies towards board diversity, integrity and business ethics, prevention of the facilitation of tax evasion and the Modern Slavery Act 2015.

The Board recognises that the most material way in which the Company can have an impact is through responsible ownership of its investments. The Manager engages actively with the management of investee companies to encourage that high standards of ESG practice are adopted. The Manager has long been at the forefront of the investment industry in its consideration of these issues and has one of the longest established and largest teams focused solely on ESG.

Responsible ownership

Engaging actively with companies on significant ESG matters, to reduce risk, improve performance, encourage best practice and underpin long-term investor value forms a fundamental part of the Manager's approach towards responsible investment. Engagement in the first instance rather than simply divesting or excluding investment opportunities is also part of this approach.

The Manager's Corporate Governance Guidelines set out its expectations of the management of investee companies in terms of good corporate governance. This includes the affirmation of responsibility for reviewing internal business ethics policies and ensuring that there is an effective mechanism for the internal reporting of wrongdoing, whether within the investee company itself, or involving other parties, such as suppliers, customers, contractors or business partners.

The Manager is also a signatory to the United Nations Principles for Responsible Investment (**"UNPRI"**) under which signatories contribute to the development of a more sustainable global financial system. As a signatory the Manager aims to incorporate ESG factors into its investment processes.

ESG and the investment process

ESG issues are an integral part of the Manager's investment process, forming part of the assessment of the Quality and Management criteria for possible and ongoing investments. The Manager's ESG teams work closely with the portfolio managers to create an internally generated assessment of the relevant ESG issues for each company. As part of the review process, the Manager will also note if the investment is aligned explicitly with any of the UN Sustainable Development Goals. Details of these goals can be found at

www.un.org/sustainabledevelopment/sustainable-development-goals/.

The Manager's own ESG assessment is cross-referenced against external sources, for example MSCI ESG Research to check it is comprehensive. There are two main outcomes of this research. First, the research is used to initiate discussions with the investee company, to clarify the Manager's understanding of the issues involved, to create a dialogue and to encourage higher standards where appropriate. In this the Manager may join with other major investors in order to be a yet more powerful force to drive change. Secondly, it is used to adjust the Manager's assessment of the weighted average cost of capital for the investee company; this is an important component of the valuation model, such that companies with higher ESG standards will warrant a lower cost of capital and in turn a higher valuation, and vice-versa. In these ways, ESG affects each of the cornerstones of the investment process, Quality, Management and Valuation, as well as driving an ongoing dialogue between the Manager and the investee company.

ESG issues present opportunities as well as risks. The Company has investments in a number of companies which the Manager has identified as being leaders in providing sustainable solutions, through the products and services they provide.

Sustainability Leader examples in the reporting period

Storebrand

The Manager considers Storebrand to have a strong commitment to responsible investment practices and is an industry leader against peers. In addition to being a signatory to the UNPRI, it also engages proactively with investee companies on sustainable business practices.

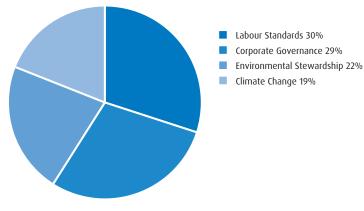
Wizz Air

Wizz Air have set a target to reduce its CO2 emissions by 25% by 2030, with a focus on fuel efficiency and a modern fleet. These factors would make it the lowest carbon airline in Europe by some way. It also has the most ambitious Transition Pathway Initiative plans in the sector.

Engagement

During the year ended 31 December 2021, the Responsible Investment team engaged with **28** investee companies on a range of ESG topics. The most common topics for discussion were climate change, corporate governance, labour standards and environmental stewardship. Analysis of this engagement follows.

2021 engagement analysis



Source: BMO Investment Business Limited

Engagement examples in the re	Engagement examples in the reporting period				
Tecan	Following Tecan's Global Leadership Conference, during which the Manager gave a presentation, the Manager discussed with senior company representatives Tecan's progress on integrating sustainability considerations into its corporate planning and board oversight. The Manager also discussed Tecan's approach to reducing its carbon emissions. The company's global carbon footprint (including Scope 3 emissions) is currently being evaluated, and Tecan has committed to set carbon emission reduction targets in 2022. Additional disclosure on its waste strategy has also been requested. The Manager continues to be impressed by the company's willingness to make progress on a range of environmental and social issues.				
Cairn Homes	The Manager held a call with the chair and remuneration committee chair to discuss executive pay. It specifically discussed the increase to annual bonus postponed from last year and the inclusion of the CEO in the long-term plan. The CEO has historically participated in a founder share scheme that has seen him receive in excess of EUR 10 million additional pay. Meanwhile the share price has halved and now the company seeks to include the CEO in the conventional long-term scheme. The Manager considered the timing of the move to be inappropriate and asked for additional consideration to be given.				

Engagement examples in the reporting period (continued)			
Marel	The Manager met the board members of Marel to discuss its composition and succession planning, executive pay structures and its sustainability strategy. The Manager shared its view on the incoming chair's independence given his long association with the company. The Manager was pleased that the company published a 2020 remuneration report and, having listened to investor concerns, was committed to continued improvement of pay disclosure, with an emphasis on KPIs and target setting including around ESG metrics. The issue of external auditor rotation was also raised. It highlighted areas of disclosure that need improvement and hopes to see this in future publications.		

Voting on portfolio investments

As noted previously, the Manager's Corporate Governance Guidelines set out expectations of the boards of investee companies in terms of good corporate governance. The Board expects to be informed by the Manager of any sensitive voting issues involving the Company's investments. In the absence of explicit instructions from the Board, the Manager is empowered to exercise discretion in the use of the Company's voting rights and reports at each meeting to the Board on its voting record.

We expect the Company's shares to be voted on all holdings where possible. During the year, the Manager voted at **40** meetings of investee companies. The Manager did not support management's recommendations on at least one resolution at approximately **83%** of all meetings. With respect to all items voted, the Manager supported over **91%** of all management resolutions. One of the most contentious voting issues remained remuneration. Either by voting against or abstaining, the Manager did not support **26%** of all management resolutions relating to pay, often due to either poor disclosure or a misalignment of pay with long-term performance.

The Manager's strategic approach to engagement helps to achieve positive outcomes, or 'milestones', relating to the targets that have been set under each of the Sustainable Development Goals. Two examples of milestones achieved in the reporting period are set out below.

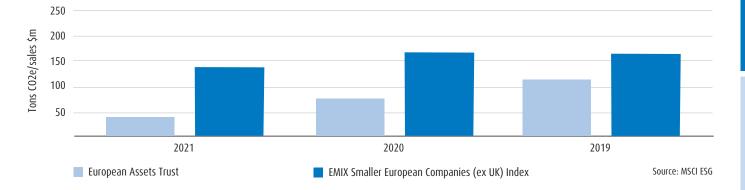
Milestone examples in the reporting period			
Symrise	Symrise has responded to the Workforce Disclosure Initiative's (' WDI ') annual survey. The WDI is a multi- stakeholder initiative calling for enhanced workforce data that allows investors to better assess companies' workforce initiatives and engage on specific topics. The participation, still not common, is an important step to enhancing the management of workforce-related issues.		
Cairn Homes	The company has updated its tender process to require that timber products are sourced from certified renewable sources. Sustainable timber sourcing is now ensured, helping address deforestation-related risks and opportunities. The Manager has been engaging on this topic for more than a year.		

Climate Change

Of all the ESG issues the Manager considers, climate change is one of the most important both in terms of the scale of potential impact and in how widespread this impact could be across sectors and regions. The Company expects the Manager to incorporate considerations around climate change risks and opportunities in its investment processes.

In this report, the Company discloses its assessment of the carbon footprint of its investments, in line with the recommendations of the Task Force on Climate-related Financial Disclosures. This measures the amount of greenhouse gas emissions produced by each investee company, per US\$1m of revenue they generate. This is then aggregated for the Company as a whole, using the portfolio weights of the companies, and compared with the benchmark.

The carbon footprint is a measure of the carbon intensity of the companies the Company invests in. Whilst it does not provide a full picture of climate risks – since it does not, for instance, capture the innovation that companies may be undertaking to find solutions – it is a valuable starting point both for analysis and for shareholder dialogue. The table highlights that the Company's portfolio of investments is significantly less carbon intensive than its benchmark.



2022

Last year, the ongoing Covid-19 pandemic and extreme weather events reinforced the importance of creating a more resilient future. Climate change, biodiversity loss and human rights are all issues that require urgent action and it is these areas that engagement focused on in 2021. It is these areas that will continue to be of focus in 2022.

Climate related engagement activity focuses on the phase-out of unabated coal generation by 2030 for developed markets, and 2050 for developing markets, both of which are essential to achieve the Paris goals. The Manager will hold companies to account on net zero pledges, engaging with all portfolio companies, to ensure the thorough implementation of net zero strategies. Effective supply chain management practices are essential to ensuring the protection of human rights and in 2022 the Manager will engage with corporates on implementing due diligence across supply chains, as part of efforts to protect human rights, and enhance business continuity and general supply chain management practices.

Furthermore, with an over-reliance on social audit firms to assess supplier compliance, the Manager's Responsible Investment team will focus on ensuring audit quality, and for companies in apparel, retail and service sectors, on appropriately fulfilling their human rights and labour standards obligations.

Principal Risks and Changes in the Year

The Board has carried out a comprehensive robust assessment of the principal risks as well as a thorough process for the identification of emerging risks and reviewed the uncertainties that could threaten the Company's success.

Most of the Company's principal risks are market-related and no different to those of other investment trusts investing in listed markets.

Since the beginning of 2020, the global economy has suffered considerable disruption due to the effects of the COVID-19 pandemic. The Directors have reviewed the risk register for the Company which identifies the risks that the Company is exposed to, the controls in place and the actions being taken to mitigate them. The principal ongoing risks and uncertainties currently faced by the Company, and the controls and actions to mitigate those risks, are described below.

In addition a detailed review of the risks of the Company's investment portfolio including market, credit, foreign currency and liquidity is provided in note 22 beginning on page 67. Details of actions taken to reduce the potential impact of these risks is also provided.

Principal Risks	Mitigation	
Poor absolute and/or relative performance Inappropriate stock selection, asset allocation and gearing levels result in poor NAV and share price performance against benchmark and/or peer group. Failing performance results in reduced demand for the Company's shares and a widening share price discount.	At each Board meeting the Directors monitor performance against benchmark and peer group. The Manager attends each regular board meeting and will discuss the reasons for any over or underperformance. The Company's broker, Panmure Gordon, will provide market intelligence at each meeting noting underlying demand for the Company's shares. The Company has received the necessary authority from shareholders to regulate the premium or discount that the Company's shares may trade at by purchasing or issuing	
No change in overall risk in year	shares.	
Relevance/attractiveness of the investment strategy and policy An unattractive investment strategy, loss of cost competitiveness and/or a changing investment product environment, including ESG, leads to a fall in demand for the Company's shares resulting in an increasing share price discount.	Investment policy and performance are reviewed by the Board at each meeting. Rigorous individual stock reviews are regularly performed by the Manager and action taken to either hold, accumulate or sell. Cash, borrowing and gearing limits are set and monitored regularly.	
The Manager Failure of Investment Manager or loss of senior staff could cause reputational damage and/or place the business in jeopardy. Execution risk arising from the acquisition of BMO GAM EMEA by Columbia Threadneedle.	The Board meets regularly with the management of BMO and receives an annual Audit Assurance Faculty Report on its procedures. The Manager's appointment can be terminated at six months' notice. Key man risk is limited by the team approach adopted by the Global Smaller team at BMO.	
No change in overall risk in year		
Regulatory and compliance (including ESG reporting) To maintain its investment trust status, the Company is required to comply with Section 1158 of the UK Corporation Taxes Act. The Company is also required to comply with UK company law, is subject to the requirements of the AIFMD and the relevant regulations of the London Stock Exchange and the Financial Conduct Authority. In future years it is anticipated that the Company will be subject to increasing ESG related reporting.	At each Board meeting the Company receives an update from the Secretary on legal, regulatory and accounting developments. The Company is a member of the Association of Investment Companies which provides guidance on regulatory developments. The Company has appointed EY LLP as its tax advisor and Shepherd and Wedderburn as its legal counsel. The Manager has a long established and highly regarded Responsible Investment team which presents to the Board annually.	
No change in overall risk in year		
Service provider failure Error, fraud or control failures at service providers or loss of data through cyber-attack or business continuity failure could damage reputation or result in loss of assets.	The Board receives regular reports from the Investment Manager on oversight of third party service providers, together with annual ISAE 3402 reports on controls. The Depositary oversees custody of investments and cash in accordance with the requirements of the AIFMD. The Custodian also provides an annual ISAE 3402 report.	
No change in overall risk in year		



Actions taken in the year

An annual strategy meeting of the Board is held to consider longer terms issues and opportunities for the Company. This includes a review of the Company's investment policy. Representatives of the Company's broker attended most Board meetings and update Directors with regard to changes in the demand for the Company's shares.

During the year the Board sought and received from Shareholders at the Annual General Meeting held in May 2021 the powers to issue and buyback shares.

Share price total return (23.2 per cent in Sterling) and net asset value total return (16.3 per cent in Sterling) exceeding the benchmark, the EMIX Smaller European Companies (ex UK) Index (14.9 per cent) over the year.

The share price discount of the Company has fallen to 4.4% as at 31 December 2021 (2020: 9.4%). This is a reflection of increased demand for the Company's shares. Sustainability and ESG disclosures are included on pages 24 to 27.

At the Board's annual strategy meeting held in November 2021, the CEO of Columbia Threadneedle Investments EMEA updated the Board with regard to the acquisition of BMO GAM EMEA. In addition, the Chairman met the CEO earlier in the year when the acquisition was first announced.

Following the onset of the COVID-19 pandemic home working arrangements have been implemented at the Manager without any impact upon service delivery and operations.

The Company has lodged its 2020 Annual Report with Companies House. It has also submitted its 2021 tax return to HMRC.

At the Board's annual strategy meeting held in November 2021, the Manager presented an update on the latest investment trust developments on ESG reporting.

The 2021 Annual General Meeting of the Company was held on 13 May 2021. Due to travel and gathering restrictions arising from the COVID-19 pandemic, Shareholders were not able to attend in person. However, Shareholders were able to view online a presentation by the Company's Investment Manager and participate in a live question and answer session with him and the Chairman.

The Investment Manager continues to strengthen and develop its Risk, Compliance and Internal Control functions including IT security. Supervision of BMO GAM's third party service providers has been maintained by BMO GAM and includes assurances regarding IT security and cyber-attack prevention. The Depositary oversees custody of investments and cash and reports to the Board in accordance with the AIFMD.

Following the onset of the COVID-19 pandemic home working arrangements have been implemented at many of the Company's service providers without any impact upon service delivery and operations. Rational's range of combi-steamer ovens reduce costs, energy consumption and improve the quality of the prepared food.

Directors



Jack Perry CBE

Chairman and Chair of Management Engagement Committee

is a portfolio non-executive director and has served on the Boards of FTSE 250 and other public and private companies. He is currently Chairman of ICG-Longbow Senior Secured UK Property Debt Investments Limited and a non-executive director and Chairman of the Audit and Risk Committee of Witan Investment Trust plc. In his executive career he was Chief Executive of Scottish Enterprise and prior to this, Managing Partner, Glasgow and a Regional Industry Leader for Scotland and Northern Ireland for Ernst and Young LLP. He is a member of the Institute of Chartered Accountants of Scotland and is a past Chairman of CBI Scotland. Shared directorships with other Directors: None



Martin Breuer

is Founder and CEO of 2M SRLS and Gruppo Glossip Srl, both companies active in the international beauty business. Previously he was an executive with Siemens, Chief Financial Officer of SEVES and Intercos Group. In addition he has served as Chief Executive Officer for Intercos in Asia Pacific and Chief Executive Officer of Italian cosmetic manufacturer Gotha Cosmetics.

Shared directorships with other Directors: None



Julia Bond OBE

Senior Independent Director and Chair of Remuneration and Nomination Committee has 29 years' experience of capital markets in the financial services sector, most recently at Credit Suisse where she led global client facing teams alongside leading One Bank Delivery. She has served on various boards and is currently a non-executive director of International Public Partnerships, Strategic Command and the British Foreign and Commonwealth Development Office. Julia was formerly Vice Chair of the Royal Academy of Dance.

Shared directorships with other Directors: None



Stuart Paterson

Chair of Audit and Risk Committee is a co-founder and partner of Scottish Equity Partners, one of Europe's leading technology growth equity investors. He is an experienced technology investor with over 20 years of equity investing and board positions in European private companies. He is a member of the Institute of Chartered Accountants of Scotland.

Shared directorships with other Directors: None



Pui Kei Yuen

has worked for over 25 years in equities. Her roles included UK institutional equity portfolio management and research at Mercury Asset Management, Pan European equity responsibilities at UBS and Bank of America Merrill Lynch advising large institutional investors and hedge funds, and more recently working with earlier stage private companies.

She was appointed to the Board on 26 February 2021. Shared directorships with other Directors: None

Management and Advisers

Board

Jack Perry (Chairman and Chair of the Management Engagement Committee) Julia Bond (Senior Independent Director and Chair of the Remuneration and Nomination Committee) Stuart Paterson (Chair of the Audit and Risk Committee) Martin Breuer Pui Kei Yuen (appointed 26 February 2021) *All Directors are non-executive*

Registered Office

Exchange House Primrose Street London EC2A 2NY

Investment Manager, Secretary and AIF Manager

BMO Investment Business Limited 6th Floor Quartermile 4 7a Nightingale Way Edinburgh EH3 9EG Tel No. 0131 718 1000

Registrar

Computershare Investor Services PLC The Pavilions Bridgwater Road Bristol BS99 6ZZ Tel No. 0370 889 4094 Email: webgueries@computershare.com

Loan Provider

The Bank of Nova Scotia, London Branch 201 Bishopsgate 6th Floor London EC2M 3NS

Brokers

Panmure Gordon (UK) Limited One New Change London EC4M 9AF

Depositary

JP Morgan Europe Limited 25 Bank Street Canary Wharf London E14 5JP

Custodian

JP Morgan Chase Bank National Association, London Branch 25 Bank Street Canary Wharf London E14 5JP

Independent Auditors

PricewaterhouseCoopers LLP 7 More London Riverside London SE1 2RT

Lawyers

Shepherd and Wedderburn LLP 1 Exchange Crescent Conference Square Edinburgh EH3 8UL

Tax Advisers

Ernst & Young LLP Atria One 144 Morrison Street Edinburgh EH3 9EX

Website

www.europeanassets.co.uk

irman's statemen

Directors' Report

The Directors submit the Report and Accounts of the Company for the year ended 31 December 2021. The Directors' biographies, the Corporate Governance Statement; the Reports of the Remuneration and Nomination Committee; the Audit and Risk Committee and the Management Engagement Committee; and the Directors' Remuneration Report form part of this Directors' Report.

Statement regarding Report and Accounts

The Directors consider that, following advice from the Audit and Risk, Management Engagement and Remuneration and Nomination Committees, the Report and Accounts, taken as a whole, is fair, balanced and understandable and provides the information necessary for Shareholders to assess the Company's position and performance, business model and strategy. The Audit and Risk Committee has reviewed the final draft Report and Accounts for the purposes of this assessment. The market outlook for the Company can be found on page 7. Principal risks can be found on page 28 with further information on page 67. There are no instances where the Company is required to make disclosures in respect of Listing Rule 9.8.4R.

The Company is exempt from Streamlined Energy and Carbon Reporting Disclosures as it has consumed less than 40,000 kilowatts of energy in the United Kingdom during the year.

Accounting

Shareholders will be asked to approve the adoption of the Report and Accounts at the forthcoming AGM (**Resolution 1**).

The financial statements, starting on page 53, comply with current International Financial Reporting Standards, supplemented by the Statement of Recommended Practice "Financial Statements of Investment Trust Companies and Venture Capital Trusts" ("**SORP**"). The significant accounting policies of the Company are set out in note 2 to the accounts. The auditor's unqualified opinion on the financial statements appears on pages 47 to 52.

Results and dividends

The results for the period are set out in the attached accounts. The Company's dividend payments during the year ended 31 December 2021 are set out below.

Dividends paid in the year ended 31 December 2021			
First interim dividend for the year ended 31 December 2021 paid on 29 January 2021	2.00p		
Second interim dividend for the year ended 31 December 2021 paid on 30 April 2021	2.00p		
Third interim dividend for the year ended 31 December 2021 paid on 30 July 2021	2.00p		
Fourth interim dividend for the year ended 31 December 2021 paid on 29 October 2021	2.00p		

As explained in the Chairman's Statement, the Board has resolved to pay an interim dividend of, in aggregate, 8.80 pence per share for 2022. The interim dividend for 2022 will be paid in four equal, quarterly instalments on 31 January, 29 April, 29 July and 31 October 2022 to registered holders of shares at an appropriate record time. The first quarterly dividend of 2.20 pence per share was paid on 31 January 2022 to Shareholders on the register of members on 14 January 2022 with an ex-dividend date of 13 January 2022.

As the Company's current practice is to pay dividends quarterly at the end of January, April, July and October, the Company does not pay a final dividend that would otherwise require formal Shareholder approval at a General Meeting. In the absence of such a requirement for Shareholder approval of a final dividend, approval will be sought at the forthcoming 2022 Annual General Meeting ("**AGM**") to approve the Company's dividend policy as set out on page 20 of this report. (**Resolution 2** in the Notice of AGM set out on pages 73 to 77).

Company status

The Company is a public limited company and an investment company as defined by section 833 of the Companies Act 2006. The Company is limited by shares and is registered in England and Wales with company registration number 11672363. It is subject to the Listing Rules of the UK Financial Conduct Authority, UK legislation and regulations including company law, financial reporting standards, taxation law and its own articles of association.

Taxation

As set out on page 20 and in note 9 to the accounts, the Company is exempt from UK Corporation Tax on its dividend income and from UK Corporation Tax on any capital gains arising from the portfolio of investments, provided it complies at all times with section 1158 of the Corporation Tax Act 2010. Dividends received from investee companies domiciled outside the UK are subject to taxation in those countries in accordance with relevant double taxation treaties.

Viability and going concern statements

The UK Corporate Governance Code requires a board to assess the future prospects for a company, and report on the assessment within the annual report.

- The Company as an active investor looks to long-term outperformance compared to its benchmark rather than short term opportunities.
- The Company is a closed-end investment company and as such is not required to sell investments in a market downturn in order to fund investor redemptions.
- The Company's investment objective, strategy and policy, which are subject to regular Board monitoring, mean that it is invested in realisable, listed securities and that the level of borrowings is restricted.
- The Company's business model and strategy is not time limited.

Also relevant were a number of aspects of the Company's operational arrangements:

- It retains title to all assets held by the Custodian under the terms of formal agreements with the Custodian and Depositary.
- The annual dividend declared by the Company is determined in accordance with the year-end net asset value.
- Revenue and expenditure forecasts of the Company are reviewed by the Directors at each Board Meeting.

In addition, the Board carried out a robust assessment of the principal risks which could threaten the Company's objective, strategy, future performance, liquidity and solvency. These risks, mitigating actions in place to ensure the Company's resilience and the processes for monitoring risks are set out on page 28 and in Note 22 of the accounts. These principal risks were identified as relevant to the viability assessment. In undertaking this assessment, the Board took into account the following factors:

- the liquidity of the Company's portfolio;
- the existence of a borrowing facility;
- the effects of any significant future falls in investment values and income receipts on the ability to repay and re-negotiate borrowings;
- the maintenance of dividend payments and the retention of investors;
- the potential need for more share issuance capacity in the event of unexpected market demand; and
- minimising the discount between the Company's share price and net asset value.

The Board gave careful consideration to the impact of COVID-19 and the resulting volatility in stockmarkets and economic disruption when making this assessment.

As discussed in note 23 to the financial report on page 72, the Company has a number of banking covenants and at present the Company's financial position does not suggest that any of these are close to being breached. The primary risk is that there is a very substantial decrease in the net asset value of the Company in the short to medium term. Financial modelling has been undertaken to consider compliance with these covenants in several scenarios including the outcome of the 2008 Global Financial Crisis. These extreme but plausible scenarios indicate that the loan covenants would not be breached. In addition, the Directors have considered the remedial measures that are open to the Company if such a covenant breach appears possible. As at 17 March 2022, the latest practicable date before the publication of this report, borrowings amounted to €30 million. This is comparison to a net asset value of €508.5 million. In accordance with its investment policy the Company is invested mainly in readily realisable listed securities. These can be realised if necessary, to repay the loan facility and fund the cash requirements for future dividend payments.

These matters were assessed over a five year period to March 2027. The Board of the Company will continue to assess viability over five year rolling periods, taking account of foreseeable severe but plausible scenarios. A rolling five year period represents the horizon over which the Board believes it can form a reasonable expectation of the Company's prospects, balancing its financial flexibility and scope with the current uncertain outlook for longer-term economic conditions affecting it and its shareholders.

Based on their assessment, and in the context of the Company's business model, strategy and operational arrangements set out above, the Board has a reasonable expectation that the Company will be able to continue in operation and meet its liabilities as they fall due over the five year period to March 2027. For this reason, the Board also considers it appropriate to continue adopting the going concern basis in preparing the Report and Accounts.

Statement as to disclosure of information to the auditor

Each of the Directors confirms that, so far he or she is aware, there is no information relevant to the preparation of the Report and Accounts of which the auditor is unaware and that he or she has taken all the steps that a Director ought to have taken to be aware of relevant audit information and to establish that the auditor is aware of that information.

Appointment of auditors and auditor's remuneration

Resolutions 4 and 5 seek shareholder approval, respectively, for the re-appointment of PricewaterhouseCoopers LLP as the auditor of the Company and to authorise the Audit and Risk Committee to determine their remuneration for the year ended 31 December 2022.

Capital structure

As at 31 December 2021 there were 360,069,279 Ordinary Shares in issue. As at 17 March 2022 (being the latest practicable date before publication of this report) the number of Ordinary Shares in issue was 360,069,279. No Ordinary Shares were held in treasury.

All ordinary shares rank equally for dividends and distributions and carry one vote each. There are no restrictions concerning the transfer of securities in the Company, no special rights with regard to control attached to securities, no agreements between holders of securities regarding their transfer known to the Company and no agreement which the Company is party to that affects its control following a takeover bid.

Details of the capital structure can be found in note 16 to the accounts. The revenue profits of the Company, together with the realised capital profits and the balance of the Distributable Reserve

are available for distribution by way of dividends to the holders of the Ordinary Shares.

Upon a winding-up, after meeting the liabilities of the Company, the surplus assets would be distributed to Shareholders pro-rata to their holdings of Ordinary Shares. Full details are set out in the Company's articles of association.

Share capital

At 31 December 2021 the Company had received notification of the following holding of voting rights (under the FCA's Disclosure and Transparency Rules):

	Ordinary Shares Held	% of Ordinary Shares Held
1607 Capital Partners LLC	18,152,817	5.04%

Since 31 December 2021, 1607 Capital Partners LLC has notified the Company that its holding has been reduced to 17,873,069 shares.

BMO Retail Products owned 116,289,634 Ordinary Shares or 32.3 per cent of the issued share capital of the Company, at 31 December 2021. For non-contentious resolutions the nominee company holding these shares votes the shares held on behalf of planholders who have not returned their voting directions in proportion to the directions of those who have ("proportional voting"). Implementation of this arrangement is subject to a minimum threshold of 5% of the shares held in the BMO savings plans being voted. A maximum limit of 50,000 shares that any one individual investor can vote, being approximately 1.0% of the relevant minimum threshold, also applies. Any individual voting directions received in excess of the maximum limit will remain valid but will not form part of the proportional voting basis. Planholders have the right to exclude their shares from the proportional voting arrangement.

Borrowings

In March 2021 the Company entered in to a €45 million multi-currency revolving loan facility with Royal Bank of Scotland International expiring March 2022. The loan covenants have all been met during the period. The interest rate on the amount drawn down and commitment fees payable on undrawn amounts are based on the commercial terms agreed with Royal Bank of Scotland International. As at 31 December 2021 the loan facility was €30 million drawn. Following the year end, the Company has agreed to refinance its facility with The Bank of Nova Scotia. London Branch on favourable terms.

Remuneration Report

The Directors' Remuneration Report, which can be found on page 41, provides detailed information on the remuneration arrangements for Directors of the Company, including the Directors' Remuneration Policy.

Shareholders are asked to approve the policy at an AGM every three years. There have been no changes to the policy since approval by Shareholders in 2020.

Remuneration is set at a level commensurate with the skills and experience necessary for the effective stewardship of the Company and the expected contribution of the Board as a whole in continuing to achieve the investment objective. It is intended that the policy approved by Shareholders at the 2020 AGM will continue for the three-year period ending at the AGM in 2023.

Shareholders will be asked to approve the Directors' Remuneration Report (**Resolution 3**).

Director re-elections

The names of the Directors, along with their biographical details, are set out on page 30.

With the exception of Pui Kei Yuen, who was appointed on 26 February 2021, all the Directors held office throughout the period under review.

All directors will stand for re-election by Shareholders at the AGM.

Following a review of their performance, the Board believes that each of the Directors standing for re-election has and will continue to make a valuable and effective contribution to the Company. The skills and experience each Director brings to the Board for the long-term sustainable success of the Company are set out below. The Board recommends that Shareholders vote in favour of the election and reelections of the Directors (**Resolutions 6 to 10**).

Resolution 6 concerns the re-election of Jack Perry, who has served the Company and its predecessor for over 7 years, 6 as Chairman. He has served on the Boards of FTSE 250 and other public and private companies and is a member of the Institute of Chartered Accountants of Scotland. He was Managing Partner for Scotland and Northern Ireland for Ernst and Young and is currently Chairman of one other investment company and non-executive director of another.

Resolution 7 concerns the re-election of Julia Bond, who has served the Company and its predecessor for over 7 years and has a strong financial sector background having held senior positions within Credit Suisse. She is currently a non-executive director of another investment trust, Strategic Command and the British Foreign and Commonwealth Development Office.

Resolution 8 concerns the re-election of Stuart Paterson who has served on the Board for over two years. He was a co-founder and is a partner of Scottish Equity Partners, one of Europe's leading technology growth equity investors. He is an experienced technology investor with over 20 years of equity investing in European private companies and is a member of the Institute of Chartered Accountants of Scotland.

Resolution 9 concerns the re-election of Martin Breuer, who has served the Company and its predecessor for over 5 years. He is a German national, currently based in Italy, with extensive industrial experience with Continental European companies.

Resolution 10 concerns the re-election of Pui Kei Yuen, who was appointed to the Board on 26 February 2021. She has extensive experience in the fund management and investment banking industries at Mercury Asset Management, UBS and Bank of America Merrill Lynch.

Directors' interests and indemnification

There were no contracts of significance to which the Company was a party and in which a Director is, or was, materially interested during the period. There are no agreements between the Company and its Directors concerning compensation for loss of office.

The Company has granted deeds of indemnity to the Directors in respect of liabilities that may attach to them in their capacity as Directors of the Company. These deeds cover any liabilities that may arise to a third party for negligence, default or breach of trust or duty. These deeds of indemnity are qualifying third-party provisions (as defined by section 234 of the Companies Act 2006) and have been in force throughout the period of review and remain in place at the date of this report. They are available for inspection at the Company's registered office during normal business hours and at the AGM. The Company also maintains directors' and officers' liability insurance.

Safe custody of assets

The Company's investments are held in safe custody by JP Morgan Chase Bank ("**the Custodian**"). Operational matters with the Custodian are carried out on the Company's behalf by the Manager in accordance with the provisions of the management agreement. The custodian is paid a variable fee dependent on the number of trades transacted and location of the securities held.

Depositary

JPMorgan Europe Limited acts as the Company's depositary, (**"the Depositary**") in accordance with the AIFMD. The Depositary's responsibilities, which are set out in an Investor Disclosure Document on the Company's website, include: cash monitoring; ensuring the proper segregation and safekeeping of the Company's financial instruments that are held by the custodian; and monitoring the Company's compliance with investment and leverage limits requirements.

Although the Depositary has delegated the safekeeping of all assets held within the Company's investment portfolio to the Custodian, in the event of loss of those assets that constitute financial instruments under the AIFMD, the Depositary will be obliged to return to the Company financial instruments of an identical type, or the corresponding amount of money, unless it can demonstrate that the loss has arisen as a result of an external event beyond its reasonable control, the consequences of which would have been unavoidable despite all reasonable efforts to the contrary.

The Manager's fee

The Manager receives a fee equal to 0.75 per cent per annum of the value of funds under management up to the value of \leq 400 million. Funds under management is calculated as the value of total assets less current liabilities (excluding borrowings) at the end of the preceding quarter. Where the value of funds under management exceeds \leq 400 million, the applicable rate over such excess value is 0.6 per cent per annum.

An additional fee of £100,000 per annum is payable by the Company to the Manager for the provision of administrative services.

AGM

AGM The Notice of AGM to be held on 17 May 2022 at 3.00pm is set out on pages 73 to 77.

Directors' authority to allot shares and disapplication of preemption rights

The Directors are seeking to renew their authority to allot shares. **Resolution 11** in the Notice of AGM, which will be proposed as an ordinary resolution, seeks renewal of such authority to allot Ordinary Shares up to an aggregate nominal amount of £3,600,692 (being an amount equal to 10 per cent of the total issued share capital of the Company as at the date of this report).

Under **Resolution 12**, which will be proposed as a special resolution, the Directors are also seeking to renew the authority to allot new Ordinary Shares and/or sell Ordinary Shares held by the Company as treasury shares for cash as if section 561 of the Companies Act 2006 did not apply. (This section requires that, when equity securities are allotted for cash, such new shares are first offered to existing equity shareholders in proportion to their existing holdings of shares, this entitlement being known as "pre-emption rights").

Allotments of Ordinary Shares pursuant to these authorities would enable the Directors to issue shares for cash and/or to sell equity securities held as treasury shares to take advantage of changes in market conditions that may arise, in order to increase the amount of the Company's issued share capital. A likely purpose of such an increase would be to improve the liquidity of the market in the Company's shares and to spread the fixed costs of administering the Company over a wider base. The Directors believe that this authority, if granted to the Directors, would provide the necessary flexibility permitted by investor protection guidelines to respond to market developments in the interest of existing Shareholders. Except where authorised by Shareholders, no shares will be issued or sold from treasury by the Directors at a price which (after costs and expenses) is less than the NAV per share at the time of the issue or sale, unless the shares are first offered pro rata to shareholders on a pre-emptive basis. The Company has been authorised to sell any treasury shares held from time to time at below NAV subject to the limitation on asset dilution set out below.

The absolute level of dilution through the sale of treasury shares is restricted to 0.5% of Net Asset Value in any one year, and treasury shares which are sold at a discount to Net Asset Value will only be sold where the discount at which the shares are sold is lower than the average discount at which the shares have been acquired, and in addition the price at which shares are sold must not be less than the market bid price at time of sale.

Resolution 12, if passed, will give the Directors power to allot for cash Ordinary Shares of the Company and to sell Ordinary Shares out of treasury up to a maximum nominal amount of £1,800,346 (being an amount representing 5 per cent of the total issued ordinary share capital of the Company as at the date of this report) without the application of the pre-emption rights described above. The calculation of the above figure is in accordance with the Investment Association Share Capital Management Guidelines and other applicable investor protection guidelines, and the Directors will not use the authority other than in accordance with those guidelines. The authorities contained in Resolutions 11 and 12 will continue until the AGM of the Company in 2023, and the Directors envisage seeking renewal of these authorities in 2023 and in each succeeding year, subject to such renewals again being in accordance with the applicable investor protection guidelines.

Directors' Authority to Buy Back Shares

The current authority of the Company to make market purchases of up to 10 per cent of the issued Ordinary Shares expires at the end of the AGM and **Resolution 13**, as set out in the Notice of the AGM, seeks renewal of such authority. The renewed authority to make market purchases will be in respect of a maximum of 10 per cent of the issued Ordinary Shares as at the date of the passing of the resolution (approximately 36 million Ordinary Shares). The price paid for Ordinary Shares under this authority will not be less than the nominal value of 10p per Ordinary Share nor more than the highest of:

- 5 per cent above the average of the middle market values of those shares for the five business days before the shares are purchased;
- (ii) the price of the last independent trade on the trading venue where the purchase is carried out; and
- (iii) the highest current independent bid on that venue.

This power will only be exercised if, in the opinion of the Directors, a purchase will result in an increase in net asset value per share of the Ordinary Shares and be in the interests of shareholders as a whole. Purchases would only be made for cash at a cost which is below the prevailing net asset value per share. Any shares purchased under this

authority will be cancelled or held in treasury for future re-issue. The effect of any cancellation would be to reduce the number of shares in issue. For most purposes, where held in treasury, shares are treated as if they had been cancelled (for example they carry no voting rights and do not rank for dividends).

The purpose of holding some shares in treasury is to allow the Company to re-issue or sell these shares quickly and cost effectively, thus providing the Company with greater flexibility.

The authority contained in Resolution 13, if passed, will continue until the AGM of the Company in 2023, and the Directors envisage seeking renewal of this authority in 2023 and in each succeeding year, subject to such renewals again being in accordance with the applicable investor protection guidelines.

Recommendation

The Board considers that the passing of the resolutions to be proposed at the AGM is in the interests of the Company and its Shareholders as a whole and they unanimously recommend that Shareholders vote in favour of all of them.

Statement Regarding Report and Accounts

Following a detailed review of the Report and Accounts by the Audit and Risk Committee, the Directors consider that taken as a whole it is fair, balanced and understandable and provides the information necessary for Shareholders to assess the Company's performance, business model and strategy. In reaching this conclusion, the Directors have assumed that the reader of the Report and Accounts would have a reasonable level of knowledge of the investment industry in general and investment trusts in particular.

> By order of the Board BMO Investment Business Limited Secretary

> > 21 March 2022

Corporate Governance

Introduction

The Company is committed to high standards of corporate governance and accordingly adheres, in so far as they are relevant to an investment trust the requirements of the 2018 revised Corporate Governance Code ("**the Code**") of the Financial Reporting Council ("**FRC**"). The Association of Investment Companies ("**the AIC**") has issued its own revised Code ("**the AIC Code**"). Both revised codes are effective for accounting periods beginning on or after 1 January 2019. The Company has adopted corporate governance arrangements which follow the general principles of the AIC Code. Significant differences in actual practice are detailed below.

Since all Directors are non-executive, the provisions on the role of the chief executive and on Directors' remuneration are not relevant to the Company (except in so far as they apply to non-executive Directors) and are therefore not reported on further.

In view of its non-executive nature and the requirement of the Articles of Association that all in accordance are subject to retirement by rotation, the Board does not consider it appropriate for the Directors to be appointed for a specified term. The Articles of Association require the Directors to retire by rotation at least every three years, and the Board has agreed that in accordance with the AIC Code all directors will retire annually.

AIFMD

The Company is defined as an Alternative Investment Fund ("AIF") under the AIFMD issued by the European Parliament, and which has been implemented into UK law. This requires that all AIFs must appoint a Depositary and an Alternative Investment Fund Manager ("AIFM"). The Board remains fully responsible for all aspects of the Company's strategy, operations and compliance with regulations. The Manager is the Company's AIFM.

Articles of association

The Company's articles of association may only be amended by special resolution at general meetings of Shareholders.

The Board

The Board of the Company is entirely non-executive. The Company has no employees. A management contract between the Company and the Manager sets out the matters over which the Manager has authority and the limits above which Board approval must be sought. All other matters, including strategy, investment and dividend policies, gearing, and corporate governance procedures are reserved for the approval of the Board. With regard to these matters it is the responsibility of the Board to provide the Manager with general instruction and guidance. It is the responsibility of the Manager to act and manage the Company in accordance with these general directives and to report to the Board upon its corporate management.

During the period the performance of the Board, committees and individual Directors was evaluated through a discussion process led by the Chairman. The performance of the Chairman was evaluated by the other Directors.

Amongst other considerations, the performance evaluation considered the balance of skills and diversity of the Board, as well as the Board's overall effectiveness. The Board believes it has an appropriate balance of skills and experience, length of service and knowledge of the Company. The Board does not consider that the use of external consultants to conduct this evaluation is likely to provide any meaningful advantage over the process adopted. The option is, however, kept under review.

The table on page 38 sets out the number of scheduled and adhoc Board and Committee meetings held during the year ended 31 December 2021 and the number of meetings attended by each Director.

At the Annual General Meeting held on 13 May 2021 all Directors attended the online investor presentation. Three Directors attended the closed formal business of this meeting.

Individual Directors may, at the expense of the Company, seek independent professional advice on any matter that concerns them in the furtherance of their duties. No such advice was sought during the period. The Company maintains appropriate Directors' and Officers' liability insurance.

The Board receives full information on the Company's investment performance, assets, liabilities and other relevant information in advance of Board meetings. The Board has direct access to the company secretarial advice and services provided by the Manager. The proceedings at all board meetings are fully recorded through a process that allows Director's concerns to be recorded in the minutes. The Board has the power to appoint or remove the Company Secretary.

Appointments and Succession Planning

The Board has established a Remuneration and Nomination Committee. This committee is responsible for the review of the reappointment of Directors, as they fall due for re-election and to make recommendations to the Board.

In order to comply with the spirit of the Code, the Directors consider that their period of office commenced with their appointment to the Board of European Assets Trust NV, the Company's predecessor.

Year ended 31 December 2021	Board meetings of Directors		Audit and Risk Committee Meetings		Remuneration and Nomination Committee Meetings		Management Engagement Committee Meetings	
	Held	Attended	Held	Attended	Held	Attended	Held	Attended
Jack Perry CBE	5	5	3	3	2	2	1	1
Julia Bond OBE	5	5	3	3	2	2	1	1
Stuart Paterson	5	5	3	3	2	2	1	1
Martin Breuer	5	5	3	3	2	2	1	1
Pui Kei Yuen ⁽¹⁾	4	4	2	2	1	1	1	1
Laurence Jacquot ⁽²⁾	3	3	2	2	2	2	1	1

⁽¹⁾ Appointed 26 February 2021.

(2) Retired 13 May 2021.

In addition, this committee is responsible for making recommendations to the Board regarding the nomination of additional Directors, where appropriate, for approval by the General Meeting of Shareholders.

In accordance with the AIC Code all Directors will now be subject to annual re-election at each AGM. Following the evaluation process set on page 37, the Board confirms that the performances of all Directors continue to be effective and demonstrate commitment to the role. The Board therefore believes that it is in the interest of Shareholders that all Directors seeking re-election be re-elected.

Appointments of all new Directors are made on a formal basis using professional search consultants, with the Board agreeing the selection criteria and the method of selection, recruitment and appointment. A Director role specification is prepared to assist with this process. Each appointment is subject to Shareholder approval at the subsequent AGM.

The length of tenure of the Chairman is determined by the UK Code's nine-year limit subject to the AIC Code derogation. Factors that will be considered include board rotation and retention of experience. The Board has an agreed succession plan for the orderly retirement of existing directors and to provide for the regular refreshment of skills and talent. Regular retirements of directors will take place ensuring that the Company complies with both the letter and spirit of the AIC Code. As part of this plan Pui Kei Yuen was appointed to the Board with effect from 26 February 2021. Laurence Jacquot retired at the conclusion of the AGM of the Company held on 13 May 2021.

Full details of the duties of a Director are provided at the time of their appointment. An induction process takes place for new appointees, who meet the Investment Manager, Company Secretary and other key employees of the Manager and are given briefings on the workings and processes of the Company.

Directors are encouraged to attend relevant training courses and seminars and receive regular updates on the industry and changes to regulation from external advisors and the Company Secretary.

Independence of Directors

All Directors are considered by the Board to be independent of the Manager. The Board does not consider that a Director's tenure or

other board memberships necessarily reduces his or her ability to act independently and, following performance evaluations, believes that each Director is independent in character and judgement and that continuity and experience add to the strength of the Board.

Board committees

The Board has appointed committees with sufficient expertise, in accordance with the AIC Code in order to increase the efficiency of the Board's work. The respective chairs of the committees report to the Board on the work of the committees. The Company has established an Audit and Risk Committee, a Remuneration and Nomination Committee and a Management Engagement Committee.

Audit and Risk Committee

The Company has established an Audit and Risk Committee which is chaired by Stuart Paterson and is comprised of all the independent members of the Board. The Audit and Risk Committee meets at least twice a year. The Board considers that the members of the Audit and Risk Committee have the requisite skills and experience to fulfil the responsibilities of the Audit and Risk Committee. The Audit and Risk Committee is responsible for ensuring that the financial performance of the Company is properly reported on and monitored and provides a forum through which the Company's external auditors may report to the Board. The Audit and Risk Committee reviews and recommends to the Board on the annual and half yearly reports and financial statements, financial announcements, internal control systems and procedures and accounting policies of the Company. The Report of the Audit and Risk Committee is contained on pages 43 and 44.

Management Engagement Committee

The Company has established a Management Engagement Committee, which is chaired by Jack Perry and consists of all the independent members of the Board. The Management Engagement Committee meets at least once a year and its principal duties are to review the terms and conditions of the appointment of the Manager and other significant service providers including the Depositary and Custodian, corporate broker, administrator and legal counsel. Full The Report of Management Engagement Committee is contained on page 45.

Remuneration and Nomination Committee

The Company has established a Remuneration and Nomination Committee, which is chaired by the Senior Independent Director, Julia Bond and consists of all the independent members of the Board. The Remuneration and Nomination Committee meets at least once a year.

The Report of the Remuneration and Nomination Committee on page 40 includes details of its duties.

Conflicts of interest

A company director has a statutory obligation to avoid a situation in which he or she has, or potentially could have, a direct or indirect interest that conflicts with the interests of the Company (a "situational conflict"). The Board therefore has procedures in place for the authorisation and review of situational conflicts relating to the Company's Directors.

Other than the formal authorisation of the Directors' other directorships and appointments, no authorisations have been sought.

Stuart Paterson is a member of the Supervisory Board of Mister Spex SE, an investment of the Company, and therefore is recused from Board discussions on this holding.

Aside from situational conflicts, the Directors must also comply with the statutory rules requiring company directors to declare any interest in an actual or proposed transaction or arrangement with the Company. In the year under review there have been no instances of a Director being required to be excluded from a discussion or abstain from voting because of a conflict of interest.

Relations with Shareholders

The Company welcomes the views of Shareholders and places importance on communication with its members. The Managers hold meetings with the Company's largest Shareholders and report back to the Board on these meetings. In normal circumstances, each year, the Company will hold an Annual General Meeting to be followed by a presentation by the Investment Manager in London.

In accordance with the UK Code, in the event that when votes of 20 per cent or more have been cast against a resolution at a General Meeting the Company will announce the actions it intends to take to consult Shareholders to understand the reasons behind the result. A further update will be published within six months. No such votes were received during 2021. Julia Bond has been appointed Senior Independent Director. The Senior Independent Director is available to Shareholders if they have concerns which initial contact through the Chairman or Company Secretary has failed to resolve or for which such contact is inappropriate. Shareholders wishing to communicate with the Chairman or other members of the Board may do so by writing to European Assets Trust PLC, 6th Floor, Quartermile 4, 7a Nightingale Way, Edinburgh EH3 9EG.

> By order of the Board BMO Investment Business Limited Secretary

> > 21 March 2022

Report of the Remuneration and Nomination Committee

Role of the Committee

The Committee met on two occasion during the year. The duties of the Remuneration and Nomination Committee are:

- To periodically review the level of Directors' fees and recommend any changes to the Board;
- The annual Board evaluation process.
- To be responsible for reviewing and making recommendations to the Board regarding nominating candidates for the approval by the General Meeting of Shareholders to fill vacancies on the Board of Directors;
- To consider and review the composition and balance of the Board from time to time and, where appropriate, to make recommendations to the Board;
- To review the re-appointment of Directors, as they fall due for re-election, under the terms of the Articles, and to make recommendations to the Board as considered appropriate;
- To review actual or possible conflicts of interest in respect of each Director and any authorised conflicts; and
- To consider other relevant topics, as defined by the Board.

Composition of the Committee

All the Directors are members of the Committee the terms of reference of which can be found on the website at www.europeanassets.co.uk. The Committee is chaired by the Senior Independent Director, Julia Bond.

Succession planning

Appointments of all new Directors are made on a formal basis, normally using professional search consultants, with the Remuneration and Nomination Committee agreeing the selection criteria and the method of recruitment, selection and appointment.

The Board has an agreed succession plan for the orderly retirement of existing Directors and to provide for the regular refreshment of skills and talent. Regular retirements of Directors will take place in the following years to ensure the Board enjoys the right balance of both continuity and the regular refreshment of talent as well as compliance with the requirements of the AIC Code. Following a rigorous selection process Pui Kei Yuen was appointed to the Board with effect from 26 February 2021. Laurence Jacquot retired from the Board at the AGM held on 13 May 2021.

It is planned that the Chairman of the Company will retire in 2024. The recruitment for this role, using external consultants, will take place in late 2022/early 2023 with a view to appointing a successor in Spring 2023. This will allow for a period of overlap before the Chairman's retirement.

Diversity

The Board's diversity policy, objective and progress in achieving it are set out on page 21.

Committee evaluation

The activities of the committee were considered as part of the Board appraisal process completed in accordance with standard governance arrangements as summarised on page 37. The conclusion from the process was that the committee was operating effectively, with the right balance of membership, experience and skills.

> **Julia Bond** Remuneration and Nomination Committee Chairman

> > 21 March 2022

Directors' Remuneration Report

Introduction

This Directors' remuneration report covers the year ended 31 December 2021.

Directors' Remuneration Policy

The Board's policy is to set Directors' remuneration at a level commensurate with the skills and experience necessary for the effective stewardship of the Company and the expected contribution of the Board as a whole in continuing to achieve the investment objective. The policy aims to be fair and reasonable in relation to comparable investment trusts and other similar sized financial companies. Time committed to the Company's affairs and the role that individual Directors fulfil in respect of Board and committee responsibilities are taken into account. The policy also provides for the Company's reimbursement of all reasonable travel and associated expenses incurred by the Directors in attending Board and committee meetings, including those treated as a benefit in kind subject to tax and national insurance. The Directors are not eligible for pension benefits, share options, long-term incentive schemes or other benefits.

This policy was last approved by Shareholders at the AGM held in May 2020 with 93.5% voting in favour and 6.5% against. The policy will next be put to Shareholders for approval at the AGM to be held in 2023.

The Company's articles of association limit the aggregate fees payable to the Board to a total of £500,000 per annum. The Remuneration and Nomination Committee considers the level of Directors' fees at least annually. The Committee receives details of the fees paid to directors of commensurate companies. The Committee will then recommend to the Board a proposal for its approval. The fees are fixed and are payable in cash, quarterly in arrears.

Following the latest review the Board agreed that with effect from 1 April 2022 the annual rates of remuneration will be increased by approximately 4% to £46,250 for the Chairman, £36,750 for the Chairman of the Audit and Risk Committee, £35,750 for the Senior Independent Director and £31,500 for a Non-executive Director.

As disclosed in the Report and Accounts 2019, during the year ended 31 December 2020 and in line with the recommendations of external consultants, Trust Associates, the Directors received a one-off fee of £5,000 each to compensate for the additional work involved in the migration. The one-off fee for the senior independent director was £7,500 and £10,000 in the case of the Chairman. As Stuart Paterson and Pui Kei Yuen joined the Board following the completion of the migration it is confirmed that neither were eligible for a one-off fee.

The Board is composed solely of non-executive Directors, none of whom has a service contract with the Company. Each new Director is provided with a letter of appointment. There is no provision for compensation upon early termination of appointment. In normal circumstances these letters of appointment are available for inspection at the Company's registered office during business hours and will be available for 15 minutes before and during the forthcoming AGM.

Each Director's appointment is subject to election at the first AGM and continues thereafter subject to re-election at each subsequent AGM. All the Directors will stand for re-election at the AGM to be held on 17 May 2022.

Fees for services to the Company for the year ended 31 December (audited)							
	Fees (audited)		Taxable Benefits ⁽¹⁾ (audited)		Total (audited)		Fees (unaudited)
	2021	2020 ⁽²⁾	2021	2020	2021	2020 ⁽²⁾	2022
Director	£	£	£	£	£	£	£
Jack Perry CBE	44,375	54,000	941	1,687	45,316	55,687	45,810
Stuart Paterson	35,300	33,223	382	-	35,682	33,223	36,410
Julia Bond OBE	34,300	41,500	888	45	35,188	41,545	35,410
Martin Breuer	30,225	35,000	457	585	30,682	35,585	31,200
Laurence Jacquot ⁽³⁾	11,070	35,000	38	686	11,108	35,686	n/a
Pui Kei Yuen ⁽⁴⁾	25,520	n/a	803	n/a	26,323	n/a	31,200
Professor Robert van der Meer ⁽⁵⁾	n/a	17,969	n/a	725	n/a	18,694	n/a
Total	180,790	216,692	3,509	3,728	184,299	220,420	180,030

⁽¹⁾ Comprises amounts reimbursed for expenses incurred in carrying out business for the Company which have been grossed up to include PAYE and NI contributions. ⁽²⁾ Includes one-off payment per additional work in relation to the migration.

(3) Retired 13 May 2021.

(4) Appointed 26 February 2021.

(5) Retired 14 May 2020

Governance Report

Policy implementation

The Directors' Remuneration Report is subject to an annual advisory vote and therefore an ordinary resolution for its approval will be put to Shareholders at the forthcoming AGM. The results of this vote is made available on the Company's website as soon as practicably possible afterwards.

At the AGM held on 13 May 2021 Shareholders approved the Directors' Remuneration Report in respect of the year ended 31 December 2020. 95.1% of votes were cast in favour of the resolution and 4.9% against.

Directors' remuneration for the year

The Directors who served during the year received remuneration at the following annualised rates for services as non-executive Directors. Directors can expect to receive fees at the rates indicated for 2022 as well as reimbursement for expenses necessarily incurred.

The fees for specific responsibilities are set out below.

Annual fee rates for Board responsibilities					
	With effect from 1 April 2022 £	With effect from 1 April 2021 £			
Chairman	46,250	44,500			
Chairman of Audit and Risk Committee	36,750	35,400			
Senior Independent Director	35,750	34,400			
Non-executive Director	31,500	30,300			

Directors' Share interests (audited)	2021	2020
Jack Perry	81,606	77,168
Julia Bond	91,428	91,428
Stuart Paterson	95,000	95,000
Martin Breuer	90,000	90,000
Pui Kei Yuen ⁽¹⁾	7,700	n/a
Laurence Jacquot ⁽²⁾	n/a	25,000

⁽¹⁾ Appointed 26 February 2021.

(2) Retired 13 May 2021.

Since the year end Martin Breuer has purchased 10,000 shares. No Director held any interests in the issued Share Capital of the Company other than as stated above. Directors are encouraged but not required to hold shares in the Company.

Relative importance of spending on pay

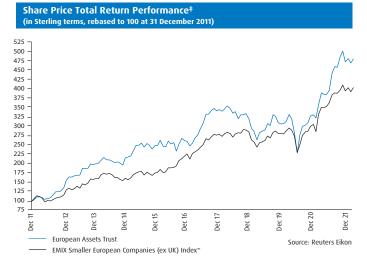
The table below shows the actual expenditure in relation to Board remuneration, other expenses, Shareholder dividends and 31 December net asset value:

	2021 £′000s	2020 £'000s	%
Aggregate Board remuneration (excluding taxable benefits) [°]	181	217	-16.6
Management and other expenses	4,513	3,714	+21.5
Dividends paid to Shareholders	28,804	25,272	+14.0
Year end Net Asset Value	525,435	478,004	+9.9

^{*} 2020 Includes one-off payment for additional work in relation to the migration.

Company performance

The Board is responsible for the Company's investment strategy and performance. The management of the investment portfolio is delegated to the Manager. An explanation of the performance of the Company is given in the Chairman's Statement and Investment Manager's Review. A comparison of the Company's performance over the required ten-year period is set out in the following graph. This shows the total return (assuming all dividends are re-invested) to ordinary Shareholders against the Benchmark.



⁺ European Assets Trust NV prior to migration on 16 March 2019.

 $^{\circ\circ}$ With effect from 1 April 2021 the benchmark changed from EMIX Smaller European Companies (ex UK) Index (gross) to EMIX Smaller European Companies (ex UK) Index (net).

On behalf of the Board

Jack Perry Chairman 21 March 2022

Report of the Audit and Risk Committee

All of the Directors are members of the Committee. The Committee is chaired by Stuart Paterson.

The duties of the committee include reviewing the annual and interim Accounts, the system of internal controls, and the terms of appointment and remuneration of the auditor, PricewaterhouseCoopers LLP ('PwC'), including its independence and objectivity. It is also the forum through which the auditor reports to the Board of Directors. The terms of reference of the Audit and Risk Committee can be found on the website at www.europeanassets.co.uk.

The committee meets at least twice yearly including at least one meeting with the auditor.

The Audit and Risk Committee met on three occasions during the year and the attendance of each of the members is set out on page 38. In the course of its duties, the committee had direct access to the auditor and senior members of the Manager's fund management and investment trust teams. Amongst other things, the Audit and Risk Committee considered and reviewed the following matters and reported thereon to the Board:

- The annual results announcements, and annual and half-yearly reports and accounts;
- The accounting policies of the Company;
- The principal risks faced by the Company and the effectiveness of the Company's internal control environment;
- The effectiveness of the audit process and related non-audit services and the independence and objectivity of the auditor, their re-appointment, remuneration and terms of engagement;
- The policy on the engagement of the auditor to supply non-audit services;
- The implications of proposed new accounting standards and regulatory changes;
- The receipt of an internal controls report from the Manager; and
- Whether the Annual Report and Accounts is fair, balanced and understandable.

As part of its review of the scope and results of the audit, during the period the Audit and Risk Committee considered and approved the

Significant issues considered by the Audit and Risk Committee for the year ended 31 December 2021					
Matter	Action				
Existence and valuation of investments					
The Company's portfolio is invested in listed securities. Errors in valuation could have a material impact on the Company's net asset value per share.	The Board reviews the full portfolio valuation at each Board meeting and receives quarterly reports from the AIF Manager and the Depositary.				
	The Board receives at each Board meeting analysis from the investment managers reviewing the liquidity of the portfolio.				
Appropriateness of viability assessment					
The Company discloses a viability assessment and statement in accordance with the requirements of the UK Corporate Governance Code.	Mindful of the guidance issued by the Financial Reporting Council, when assessing viability, the Company's cash position, availability of the loan facility and the operational resilience of its service providers was considered. Further analysis of the five year viability assessment and the application of the going concern principle are detailed on page 32 and note 23 to the financial statements.				
Effectiveness of internal control environment					
On an annual basis the Audit and Risk Committee considers the Company's internal control environment.	The Audit and Risk Committee meeting considered the control reports and written assurances received from third party service providers with regard to the operation of internal controls during the year ended 31 December 2021.				
	During the year, the Chair of the Committee met representatives of the Manager to discuss the control reports of a third party service provider.				

auditor's plan for the audit of the financial statements for the year ended 31 December 2021. At the conclusion of the audit the auditor did not highlight any issues to the Audit and Risk Committee which would cause it to qualify its audit report nor did it highlight any fundamental internal control weaknesses. The auditor issued an unqualified audit report which is included on pages 47 to 52.

Following the implementation of the Statutory Audit Amending Disclosure, with effect from 1 January 2017, the auditor is unable to provide tax compliance and advisory services to the Company.

As part of the review of auditor independence and effectiveness, PwC has confirmed that it is independent of the Company and has complied with relevant auditing standards. In evaluating the auditor, the Audit and Risk Committee has taken into consideration the standing, skills and experience of the firm and the audit team. In addition, the Audit and Risk Committee reviewed the FRC's Audit and Quality review for PwC and discussed the findings with the Company's audit partner to determine if any of the indicators in the report had specific relevance to this year's audit of the Company. The Audit and Risk Committee discussed the audit plan and PwC's final report and concluded that an effective external audit had been conducted. PwC Netherlands was appointed auditors to the Company's predecessor, European Assets Trust NV, on 24 April 2014. PricewaterhouseCoopers LLP UK was appointed auditors to the Company on 17 May 2019. The Company is not required to change its auditors at least until after the audit in respect of the year ended 31 December 2024. It is the current intention of the Audit and Risk Committee not to change the auditor until then. The Audit and Risk Committee, from direct observation and enquiry of the Manager, remains satisfied that the auditor continues to provide effective independent challenge in carrying out its responsibilities. Following professional guidelines, the audit partner rotates after five years. The current audit partner, Jennifer March, is in the first year of her appointment. On the basis of this assessment, the Audit and Risk Committee has recommended the continuing appointment of the auditor to the Board. The auditor's performance will continue to be reviewed annually taking into account all relevant guidance and best practice.

Internal Control

The Board is responsible for the Company's system of internal control and for reviewing its effectiveness. The Board has therefore established an ongoing process designed to meet the particular needs of the Company in managing the risks to which it is exposed.

The process is based principally on the Manager's existing risk-based approach to internal control whereby a matrix is created for the Company that include the key functions and activities carried out by the Manager and other service providers, the risks associated with these functions and activities and the controls employed to minimise these risks. These functions and activities include the financial reporting process. A residual risk rating is then applied. The matrix is regularly updated and reviewed by the committee and the Board.

A formal annual review of these procedures is carried out by the Audit and Risk Committee and includes consideration of internal control reports issued by the Manager and other service providers. Such review procedures have been in place throughout the financial year and up to the date of approval of the annual report, and the Board is satisfied with their effectiveness. These procedures are designed to manage rather than eliminate risk and, by their nature, can only provide reasonable, but not absolute, assurance against material misstatement or loss. At each Board meeting the Board monitors the investment performance of the Company in comparison to its stated objective, its peer group and its benchmark index. The Board also reviews the Company's activities since the previous Board meeting to ensure that the Manager adheres to the agreed investment policy and approved investment guidelines. The Depositary reports to the Board and carries out daily independent checks on cost and investment transactions, annually verifies asset ownership and has strict liability for the loss of Company's financial assets in respect of which it has safe keeping duties.

The Board has reviewed the need for an internal audit function. It has decided that the systems and procedures employed by the Manager, including its own internal audit function, provide sufficient assurance that a sound system of internal control, which safeguards Shareholders' investments and the Company's assets, is maintained. An internal audit function specific to the Company is therefore considered unnecessary but this decision will be kept under review.

> Stuart Paterson Chairman of the Audit and Risk Committee 21 March 2022

Report of the Management Engagement Committee

The duties of the Management Engagement Committee are to review the terms and conditions of the appointment and the appropriateness of the continuing appointment of:

- The Investment Manager,
- Other significant service providers including the Depositary and Custodian, corporate broker, administrator and legal counsel.

The Management Engagement Committee also reviews the fees paid during the year to all of the Company's service providers.

Composition of the Committee

The Management Engagement Committee is appointed by the Board from amongst the Board Directors of the Company. A quorum is two members.

The Chairman of the Management Engagement Committee is the Chairman of the Board, Jack Perry.

Currently all members of the Board have been appointed to the Management Engagement Committee.

The terms of reference of the Management Engagement Committee are available on the the Company's website www.europeanassets.co.uk.

The Manager's Evaluation Process

The Committee meets annually. Its most recent meeting was March 2022 which included a formal evaluation of the performance and remuneration of the Manager. At each Board meeting throughout the year the performance of the Company is reviewed. The Board receives detailed papers, reports and reviews from the Manager on performance at each regular Board meeting. These papers include details of portfolio attribution, asset and sector allocation, gearing and risk. These enable the Board to assess the success or failure of the Manager's performance against the Key Performance Indicators determined by the Board.

The Manager's Re-appointment

During March 2022, the Management Engagement Committee of the Board reviewed the appropriateness of the Manager's continuing appointment. In carrying out the review, consideration was given to past investment performance and the ability of the Manager to produce satisfactory investment performance in the future. Consideration was also given to the standard of other services provided which include company secretarial, accounting, administration and marketing. The length of notice of the investment management contract and fees payable to the Manager were also reviewed. Following this review, it is the Board's opinion that the continuing appointment of the Manager on the terms agreed is in the interests of Shareholders as a whole.

The Manager's Fee

An important responsibility of the Committee is the review of the Manager's fee. Details of the investment management fee are included in Note 5 to the Accounts. At each annual Committee meeting the Directors compare the basis of the remuneration of the Manager against that of the peer group.

Service providers

At each meeting of the Committee the Directors consider the remuneration, quality of service provided and value for money received from each of the key service providers of the Company.

Reporting Procedures

The Secretary circulates the minutes of meetings of the Management Engagement Committee to all members of the Board at the next Board meeting following a Management Engagement Committee Meeting.

A member of the Management Engagement Committee attends the Annual General Meeting and is available to answer questions on the Management Engagement Committee's activities and responsibilities.

> **Jack Perry** Chairman

21 March 2022

Governance Report

Statement of Directors' Responsibilities in Respect of the Financial Statement

The Directors are responsible for preparing the Report and Accounts and the financial statements in accordance with applicable law and regulation.

Company law requires the Directors to prepare Financial Statements for each financial year. Under that law the Directors have prepared the financial statements in accordance with UK-adopted International Accounting Standards.

Under company law, Directors must not approve the financial statements unless they are satisfied that they give a true and fair view of the state of affairs of the Company and of the profit or loss of the Company for that period. In preparing the financial statements, the Directors are required to:

- select suitable accounting policies and then apply them consistently;
- state whether applicable UK-adopted International Accounting Standards have been followed, subject to any material departures disclosed and explained in the financial statements;
- make judgements and accounting estimates that are reasonable and prudent; and
- prepare the financial statements on the going concern basis unless it is inappropriate to presume that the Company will continue in business.

The Directors are responsible for safeguarding the assets of the Company and hence for taking reasonable steps for the prevention and detection of fraud and other irregularities.

The Directors are also responsible for keeping adequate accounting records that are sufficient to show and explain the Company's transactions and disclose with reasonable accuracy at any time the financial position of the Company and enable them to ensure that the financial statements and the Directors' Remuneration Report comply with the Companies Act 2006.

The Directors are responsible for the maintenance and integrity of the Company's website. Legislation in the United Kingdom governing the preparation and dissemination of financial statements may differ from legislation in other jurisdictions.

Directors' confirmations

Each of the Directors, whose names and functions are listed on page 30 confirm that, to the best of their knowledge:

- the Company financial statements, which have been prepared in accordance with UK-adopted International Accounting Standards, give a true and fair view of the assets, liabilities, financial position and profit of the Company;
- the Strategic Report includes a fair review of the development and performance of the business and the position of the Company, together with a description of the principal risks and uncertainties that it faces; and
- the annual report and financial statements, taken as a whole, are fair, balanced and understandable and provide the information necessary for Shareholders to assess the Company's position and performance, business model and strategy.

In the case of each Director in office at the date the Directors' report is approved:

- so far as the Director is aware, there is no relevant audit information of which the Company's Auditors are unaware; and
- they have taken all the steps that they ought to have taken as a director in order to make themselves aware of any relevant audit information and to establish that the Company's Auditors are aware of that information.

On behalf of the Board Jack Perry Chairman 21 March 2022

Independent Auditors' Report

To the members of European Assets Trust PLC

Report on the audit of the financial statements

Opinion

In our opinion, European Assets Trust PLC's financial statements:

- give a true and fair view of the state of the Company's affairs as at 31 December 2021 and of its profit and cash flows for the year then ended;
- have been properly prepared in accordance with UK-adopted international accounting standards; and
- have been prepared in accordance with the requirements of the Companies Act 2006.

We have audited the financial statements, included within the Report and Accounts (the 'Annual Report') which comprise: the Statement of Financial Position as at 31 December 2021; the Statement of Comprehensive Income, the Statement of Cash Flow and the Statement of changes in Equity for the year then ended; and the notes to the financial statements, which include a description of the significant accounting policies.

Our opinion is consistent with our reporting to the Audit and Risk Committee.

Basis for opinion

We conducted our audit in accordance with International Standards on Auditing (UK) ("ISAs (UK)") and applicable law. Our responsibilities under ISAs (UK) are further described in the Auditors' responsibilities for the audit of the financial statements section of our report. We believe that the audit evidence we have obtained is sufficient and appropriate to provide a basis for our opinion.

Independence

We remained independent of the Company in accordance with the ethical requirements that are relevant to our audit of the financial statements in the UK, which includes the FRC's Ethical Standard, as applicable to listed public interest entities, and we have fulfilled our other ethical responsibilities in accordance with these requirements.

To the best of our knowledge and belief, we declare that non-audit services prohibited by the FRC's Ethical Standard were not provided. We have provided no non-audit services to the Company in the period under audit.

Our audit approach

Overview

Audit scope

- The Company is a standalone Investment Trust Company and engages BMO Investment Business Limited (the "Manager") to manage its assets.
- We conducted our audit of the financial statements using information from State Street Bank & Trust Company (the "Administrator") to whom the Manager has, with the consent of the directors, delegated the provision of certain administrative functions.
- We tailored the scope of our audit taking into account the types of investments within the Company, the involvement of the third parties referred to above, the accounting processes and controls, and the industry in which the Company operates.
- We obtained an understanding of the control environment in place at both the Manager and the Administrator and adopted a fully substantive testing approach using reports obtained from the Administrator.

Key audit matters

- Valuation and existence of investments
- · Accuracy, occurrence and completeness of Income from investments

Materiality

- Overall materiality: £5,254,345 (2020: £4,780,044) based on 1% of Net Asset Value (NAV).
- Performance materiality: £3,940,759 (2020: £3,585,033).

The scope of our audit

As part of designing our audit, we determined materiality and assessed the risks of material misstatement in the financial statements.

Key audit matters

Key audit matters are those matters that, in the auditors' professional judgement, were of most significance in the audit of the financial statements of the current period and include the most significant assessed risks of material misstatement (whether or not due to fraud) identified by the auditors, including those which had the greatest effect on: the overall audit strategy; the allocation of resources in the audit; and directing the efforts of the engagement team. These matters, and any comments we make on the results of our procedures thereon, were addressed in the context of our audit of the financial statements as a whole, and in forming our opinion thereon, and we do not provide a separate opinion on these matters.

This is not a complete list of all risks identified by our audit.

'Consideration of impacts of COVID-19' and 'Change in presentational currency', which were key audit matters last year, are no longer included because of reduced uncertainty of the impact of COVID-19 in the current year as markets and economies continue to recover and the completion of the work to change the presentational currency of the Trust from Euros to Pounds Sterling in the prior year. Otherwise, the key audit matters below are consistent with last year.

Key audit matter	How our audit addressed the key audit matter
Valuation and existence of investments The investment portfolio at the year-end comprised listed equity investments valued at £539.8m. We focused on the valuation and	We tested the valuation of 100% of the listed equity investments by agreeing the prices used in the valuation to independent third-party sources.
existence of investments because investments represent the principal element of the net asset value as disclosed on the Statement of Financial Position within the financial statements.	We tested the existence of the investment portfolio by agreeing investment holdings to an independent custodian confirmation.
	Based on the results of the audit procedures performed we are satisfied that the listed equity investments exist and that the valuation of listed equity investments is not materially misstated.
Accuracy, occurence and completeness of income from investments ISAs (UK) presume there is a risk of fraud in income recognition because	We tested the accuracy of dividend receipts by agreeing the dividend rates from investments to independent market data.
of the pressure management may feel to achieve a certain objective. In this instance, we consider that 'income' refers to all the Company's	We tested occurrence by testing that all dividends recorded in the year had been declared in the market by investment holdings.
income streams, both revenue and capital (including gains and losses on investments). Income from investments comprised dividend income. We focused on the accuracy, occurrence and completeness of dividend	To test for completeness, we tested that the appropriate dividends had been received in the year by reference to independent data of dividends declared for all dividends during the year.
income recognition as incomplete or inaccurate income could have a material impact on the Company's net asset value and dividend cover.	In addition, we tested dividend receipts by agreeing the dividend rates from all investments to independent third party sources.
We also focused on the accounting policy for income recognition and its presentation in the Income Statement as set out in the requirements of The Association of Investment Companies Statement of Recommended Practice (the "AIC SORP") as incorrect application could indicate a	We tested the allocation and presentation of dividend income, including special dividends, between income and capital by agreeing treatments to third party sources.
misstatement in income recognition.	We assessed the accounting policy for dividend income recognition for compliance with accounting standards and the AIC SORP and performed testing to check that income had been accounted for in accordance with this stated accounting policy.
	We found that the accounting policies implemented were in accordance with accounting standards and the AIC SORP, and that income has been accounted for in accordance with the stated accounting policy.
	No misstatements were identified which required reporting to those charged with governance.

How we tailored the audit scope

We tailored the scope of our audit to ensure that we performed enough work to be able to give an opinion on the financial statements as a whole, taking into account the structure of the Company, the accounting processes and controls, and the industry in which it operates.

The Company's accounting is delegated to the Administrator who maintains the Company's accounting records and who has implemented controls over those accounting records. We obtained our audit evidence from substantive tests. However, as part of our risk assessment, we understood and assessed the internal controls in place at both the Manager and the Administrator to the extent relevant to our audit. This assessment of the operating and accounting structure in place at both organisations involved obtaining and analysing the relevant controls reports issued by the independent service auditor of the Manager and the Administrator in accordance with generally accepted assurance standards for such work. Following this assessment, we applied professional judgement to determine the extent of testing required over each balance in the financial statements.

Materiality

The scope of our audit was influenced by our application of materiality. We set certain quantitative thresholds for materiality. These, together with qualitative considerations, helped us to determine the scope of our audit and the nature, timing and extent of our audit procedures on the individual financial statement line items and disclosures and in evaluating the effect of misstatements, both individually and in aggregate on the financial statements as a whole.

Based on our professional judgement, we determined materiality for the financial statements as a whole as follows:

Overall company materiality	£5,254,345 (2020: £4,780,044).
How we determined it	1% of Net Asset Value.
Rationale for benchmark applied	We have applied this benchmark, which is generally accepted auditing practice for investment trust audits, in the absence of indicators that an alternative benchmark would be appropriate and because we believe this provides an appropriate and consistent year-on-year basis for our audit.

We use performance materiality to reduce to an appropriately low level the probability that the aggregate of uncorrected and undetected misstatements exceeds overall materiality. Specifically, we use performance materiality in determining the scope of our audit and the nature and extent of our testing of account balances, classes of transactions and disclosures, for example in determining sample sizes. Our performance materiality was 75% (2020: 75%) of overall materiality, amounting to £3,940,759 (2020: £3,585,033) for the company financial statements.

In determining the performance materiality, we considered a number of factors - the history of misstatements, risk assessment and aggregation risk and the effectiveness of controls - and concluded that an amount at the upper end of our normal range was appropriate.

We agreed with the Audit and Risk Committee that we would report to them misstatements identified during our audit above £262,717 (2020: £239,002) as well as misstatements below that amount that, in our view, warranted reporting for qualitative reasons.

Conclusions relating to going concern

Our evaluation of the directors' assessment of the Company's ability to continue to adopt the going concern basis of accounting included:

- evaluating the Director's updated risk assessment and considering whether it addressed the relevant threats presented by Covid-19;
- evaluating the Directors' assessment of potential operational impacts, considering their consistency with other available information and our understanding of the business and assessed the potential impact on the financial statements;
- reviewing the Directors' assessment of the Company's financial position in the context of its ability to meet future expected operating expenses, their assessment of liquidity as well as their review of the operational resilience of the Company and oversight of key third-party service providers; and
- assessing the implication of significant reductions in NAV as a result of a severe but plausible downside in the market's performance on the
 ongoing ability of the Company to operate.

Based on the work we have performed, we have not identified any material uncertainties relating to events or conditions that, individually or collectively, may cast significant doubt on the Company's ability to continue as a going concern for a period of at least twelve months from when the financial statements are authorised for issue.

In auditing the financial statements, we have concluded that the directors' use of the going concern basis of accounting in the preparation of the financial statements is appropriate.

However, because not all future events or conditions can be predicted, this conclusion is not a guarantee as to the Company's ability to continue as a going concern.

In relation to the directors' reporting on how they have applied the UK Corporate Governance Code, we have nothing material to add or draw attention to in relation to the directors' statement in the financial statements about whether the directors considered it appropriate to adopt the going concern basis of accounting.

Our responsibilities and the responsibilities of the directors with respect to going concern are described in the relevant sections of this report.

Reporting on other information

The other information comprises all of the information in the Annual Report other than the financial statements and our auditors' report thereon. The directors are responsible for the other information. Our opinion on the financial statements does not cover the other information and, accordingly, we do not express an audit opinion or, except to the extent otherwise explicitly stated in this report, any form of assurance thereon.

In connection with our audit of the financial statements, our responsibility is to read the other information and, in doing so, consider whether the other information is materially inconsistent with the financial statements or our knowledge obtained in the audit, or otherwise appears to be materially misstated. If we identify an apparent material inconsistency or material misstatement, we are required to perform procedures to conclude whether there is a material misstatement of the financial statements or a material misstatement of the other information. If, based on the work we have performed, we conclude that there is a material misstatement of this other information, we are required to report that fact. We have nothing to report based on these responsibilities.

With respect to the Strategic Report and Directors' Report, we also considered whether the disclosures required by the UK Companies Act 2006 have been included.

Based on our work undertaken in the course of the audit, the Companies Act 2006 requires us also to report certain opinions and matters as described below.

Strategic Report and Directors' Report

In our opinion, based on the work undertaken in the course of the audit, the information given in the Strategic Report and Directors' Report for the year ended 31 December 2021 is consistent with the financial statements and has been prepared in accordance with applicable legal requirements.

In light of the knowledge and understanding of the Company and its environment obtained in the course of the audit, we did not identify any material misstatements in the Strategic Report and Directors' Report.

Directors' Remuneration

In our opinion, the part of the Directors' Remuneration Report to be audited has been properly prepared in accordance with the Companies Act 2006.

Corporate Governance Statement

The Listing Rules require us to review the directors' statements in relation to going concern, longer-term viability and that part of the corporate governance statement relating to the Company's compliance with the provisions of the UK Corporate Governance Code specified for our review. Our additional responsibilities with respect to the corporate governance statement as other information are described in the Reporting on other information section of this report.

Based on the work undertaken as part of our audit, we have concluded that each of the following elements of the corporate governance statement is materially consistent with the financial statements and our knowledge obtained during the audit, and we have nothing material to add or draw attention to in relation to:

- The directors' confirmation that they have carried out a robust assessment of the emerging and principal risks;
- The disclosures in the Annual Report that describe those principal risks, what procedures are in place to identify emerging risks and an
 explanation of how these are being managed or mitigated;
- The directors' statement in the financial statements about whether they considered it appropriate to adopt the going concern basis of accounting in preparing them, and their identification of any material uncertainties to the Company's ability to continue to do so over a period of at least twelve months from the date of approval of the financial statements;
- The directors' explanation as to their assessment of the Company's prospects, the period this assessment covers and why the period is appropriate; and
- The directors' statement as to whether they have a reasonable expectation that the Company will be able to continue in operation and meet its liabilities as they fall due over the period of its assessment, including any related disclosures drawing attention to any necessary qualifications or assumptions.

Our review of the directors' statement regarding the longer-term viability of the group was substantially less in scope than an audit and only consisted of making inquiries and considering the directors' process supporting their statement; checking that the statement is in alignment with the relevant provisions of the UK Corporate Governance Code; and considering whether the statement is consistent with the financial statements and our knowledge and understanding of the Company and its environment obtained in the course of the audit.

In addition, based on the work undertaken as part of our audit, we have concluded that each of the following elements of the corporate governance statement is materially consistent with the financial statements and our knowledge obtained during the audit:

- The directors' statement that they consider the Annual Report, taken as a whole, is fair, balanced and understandable, and provides the information necessary for the members to assess the Company's position, performance, business model and strategy;
- · The section of the Annual Report that describes the review of effectiveness of risk management and internal control systems; and
- The section of the Annual Report describing the work of the Audit and Risk Committee.

We have nothing to report in respect of our responsibility to report when the directors' statement relating to the Company's compliance with the Code does not properly disclose a departure from a relevant provision of the Code specified under the Listing Rules for review by the auditors.

Responsibilities for the financial statements and the audit

Responsibilities of the directors for the financial statements

As explained more fully in the Statement of Directors' Responsibilities in Respect of the Financial Statements, the directors are responsible for the preparation of the financial statements in accordance with the applicable framework and for being satisfied that they give a true and fair view. The directors are also responsible for such internal control as they determine is necessary to enable the preparation of financial statements that are free from material misstatement, whether due to fraud or error.

In preparing the financial statements, the directors are responsible for assessing the Company's ability to continue as a going concern, disclosing, as applicable, matters related to going concern and using the going concern basis of accounting unless the directors either intend to liquidate the Company or to cease operations, or have no realistic alternative but to do so.

Auditors' responsibilities for the audit of the financial statements

Our objectives are to obtain reasonable assurance about whether the financial statements as a whole are free from material misstatement, whether due to fraud or error, and to issue an auditors' report that includes our opinion. Reasonable assurance is a high level of assurance, but is not a guarantee that an audit conducted in accordance with ISAs (UK) will always detect a material misstatement when it exists. Misstatements can arise from fraud or error and are considered material if, individually or in the aggregate, they could reasonably be expected to influence the economic decisions of users taken on the basis of these financial statements.

Irregularities, including fraud, are instances of non-compliance with laws and regulations. We design procedures in line with our responsibilities, outlined above, to detect material misstatements in respect of irregularities, including fraud. The extent to which our procedures are capable of detecting irregularities, including fraud, is detailed below.

Based on our understanding of the Company and industry, we identified that the principal risks of non-compliance with laws and regulations related to breaches of section 1158 of the Corporate Tax Act 2010, and we considered the extent to which non-compliance might have a material effect on the financial statements. We also considered those laws and regulations that have a direct impact on the financial statements such as the Companies Act 2006 and Chapter 15 of the UK Listing Rules applicable to Closed-Ended Investment Funds. We evaluated management's incentives and opportunities for fraudulent manipulation of the financial statements (including the risk of override of controls), and determined that the principal risks were related to posting inappropriate journal entries to increase revenue (investment income and capital gains) or to increase net asset value, and management bias in accounting estimates. Audit procedures performed by the engagement team included:

- Discussions with the Manager and the Audit and Risk Committee, including consideration of known or suspected instances of non-compliance with laws and regulation and fraud;
- · Reviewing relevant meeting minutes, including those of the Audit and Risk Committee;
- Assessment of the Company's compliance with the requirements of section 1158 of the Corporation Tax Act 2010, including recalculation of numerical aspects of the eligibility conditions;
- Identifying and testing journal entries, in particular year-end journal entries posted by the Administrator during the preparation of the financial statements and any journals with unusual account combinations; and
- Designing audit procedures to incorporate unpredictability around the nature, timing or extent of our testing.

There are inherent limitations in the audit procedures described above. We are less likely to become aware of instances of non-compliance with laws and regulations that are not closely related to events and transactions reflected in the financial statements. Also, the risk of not detecting a material misstatement due to fraud is higher than the risk of not detecting one resulting from error, as fraud may involve deliberate concealment by, for example, forgery or intentional misrepresentations, or through collusion.

Our audit testing might include testing complete populations of certain transactions and balances, possibly using data auditing techniques. However, it typically involves selecting a limited number of items for testing, rather than testing complete populations. We will often seek to target particular items for testing based on their size or risk characteristics. In other cases, we will use audit sampling to enable us to draw a conclusion about the population from which the sample is selected.

A further description of our responsibilities for the audit of the financial statements is located on the FRC's website at: www.frc.org.uk/auditorsresponsibilities. This description forms part of our auditors' report.

Use of this report

This report, including the opinions, has been prepared for and only for the Company's members as a body in accordance with Chapter 3 of Part 16 of the Companies Act 2006 and for no other purpose. We do not, in giving these opinions, accept or assume responsibility for any other purpose or to any other person to whom this report is shown or into whose hands it may come save where expressly agreed by our prior consent in writing.

Other required reporting

Companies Act 2006 exception reporting

Under the Companies Act 2006 we are required to report to you if, in our opinion:

- we have not obtained all the information and explanations we require for our audit; or
- adequate accounting records have not been kept by the Company, or returns adequate for our audit have not been received from branches not visited by us; or
- · certain disclosures of directors' remuneration specified by law are not made; or
- the financial statements and the part of the Directors' Remuneration Report to be audited are not in agreement with the accounting records and returns.

We have no exceptions to report arising from this responsibility.

Appointment

Following the recommendation of the Audit and Risk Committee, we were appointed by the members on 17 May 2019 to audit the financial statements for the year ended 31 December 2019 and subsequent financial periods. The period of total uninterrupted engagement is 3 years, covering the years ended 31 December 2019 to 31 December 2021.

Jennifer March (Senior Statutory Auditor) for and on behalf of PricewaterhouseCoopers LLP Chartered Accountants and Statutory Auditors London 21 March 2022

Statement of Comprehensive Income

Revenue Notes	Votes			the year end December 20		31	Year ended 31 December 2020		
Revenue	Capital Notes		Revenue £'000s	Capital £′000s	Total £′000s	Revenue £'000s	Capital £′000s	Total £'000s	
	12	Gains on investments held at fair value through profit or loss	-	102,892	102,892	-	63,376	63,376	
		Foreign exchange gains/(losses)	8	469	477	134	(1,464)	(1,330)	
3		Income	8,157	-	8,157	3,934	-	3,934	
5	5	Management fees	(739)	(2,954)	(3,693)	(582)	(2,329)	(2,911)	
6	6	Other expenses	(995)	(7)	(1,002)	(904)	(116)	(1,020)	
		Profit before finance costs and taxation	6,431	100,400	106,831	2,582	59,467	62,049	
8	8	Finance costs	(50)	(201)	(251)	(19)	(76)	(95)	
		Profit before taxation	6,381	100,199	106,580	2,563	59,391	61,954	
9		Taxation	(937)	-	(937)	(413)	-	(413)	
		Profit for the year and total comprehensive income	5,444	100,199	105,643	2,150	59,391	61,541	
	11	Earnings per share basic and diluted – pence	1.51	27.83	29.34	0.60	16.49	17.09	

The total column of this statement represents the Company's Statement of Comprehensive Income, prepared in accordance with UK-adopted International Accounting Standards. The supplementary revenue return and capital return columns are both prepared under guidance published by the Association of Investment Companies.

All revenue and capital items in the above statement derive from continuing operations.

Statement of changes in Equity

Notes	For the year ended 31 December 2021	Share capital £′000s	Distributable reserve* £'000s	Capital reserve* £'000s	Revenue reserve* £'000s	Cumulative translation reserve £'000	Total Shareholders' funds £'000s
	Balance at 31 December 2020	37,506	346,054	88,462	-	5,982	478,004
	Movement during the year ended 31 December 2021						
10	Interim dividends distributed and reinvested	-	(23,360)	-	(5,444)	-	(28,804)
	Total comprehensive income	-	-	100,199	5,444	-	105,643
	Cumulative translation adjustment	-	-	-	-	(29,408)	(29,408)
	Balance as at 31 December 2021	37,506	322,694	188,661	-	(23,426)	525,435

Notes	For the year ended 31 December 2020	Share capital £'000s	Distributable reserve* £'000s	Capital reserve* £'000s	Revenue reserve* £'000s	Cumulative translation reserve £'000	Total shareholders' funds £'000s
	Balance at 31 December 2019	37,493	369,191	28,942	-	(17,484)	418,142
	Movement during the year ended 31 December 2020						
10	Interim dividends distributed and reinvested	13	(23,122)	129	(2,150)	-	(25,130)
	Total comprehensive income	-	-	59,391	2,150	-	61,541
17	Costs associated with share issues	-	(15)	-	-	-	(15)
	Cumulative translation adjustment	-	-	-	-	23,466	23,466
	Balance as at 31 December 2020	37,506	346,054	88,462	-	5,982	478,004

*These reserves include balances that are distributable by way of dividend, as disclosed in note 2(k).

Statement of Financial Position

		31 December	31 December
S		2021	2020
Notes		£'000s	£'000s
	Non-current assets		
12	Investments at fair value through profit or loss	539,756	499,946
	Current assets		
13	Other receivables	2,680	2,276
	Cash and cash equivalents	8,342	2,950
	Total current assets	11,022	5,226
	Current liabilities		
14	Other payables	(155)	(315)
15	Bank loan	(25,188)	(26,853)
	Total current liabilities	(25,343)	(27,168)
	Net current liabilities	(14,321)	(21,942)
	Net assets	525,435	478,004
	Capital and reserves		
16	Share capital	37,506	37,506
17	Distributable reserve*	322,694	346,054
18	Capital reserves*	188,661	88,462
18	Revenue reserve*	-	-
	Cumulative translation reserve	(23,426)	5,982
	Total Shareholders' funds	525,435	478,004
19	Net Asset Value per ordinary share – pence	145.93	132.75

*These reserves include balances that are distributable by way of dividend, as disclosed in note 2(k).

Approved by the Board and authorised for issue on 21 March 2022 and signed on its behalf of by:

Jack Perry, Chairman.

Statement of Cash Flow

for the year ended 31 December		
	2021 £′000s	20 £'00
Cash flows from operating activities before dividends received and interest paid	(4,660)	(3,7
Dividends received	6,842	3,4
Interest paid	(271)	
Cash flows from operating activities	1,911	(4
Investing activities		
Purchase of investments	(107,481)	(204,7
Sale of investments	139,299	195,3
Other capital expenses	(7)	(1
Cash flows from investing activities	31,811	(9,4
Cash flows before financing activities	33,722	(9,8
Financing activities		
Equity dividends paid	(28,804)	(25,1
Costs associated with share issues	-	
Drawdown of bank loan	8,538	26,8
Repayment of bank loan	(8,500)	
Cash flows from financing activities	(28,766)	1,7
Net movement in cash and cash equivalents	4,956	(8,1
Cash and cash equivalents at the beginning of the year	2,950	11,5
Effect of movement in foreign exchange	477	(1,3
Translation adjustment	(41)	9
Cash and cash equivalents at the end of the year	8,342	2,9

Cash at bank	13	811
Short term deposits	8,329	2,139
	8,342	2,950

Notes to the Financial Statements

1. General Information

European Assets Trust PLC is an investment company incorporated in England (UK) with a premium listing on the London Stock Exchange. The Company registration number is 11672363 and the registered office is Exchange House, Primrose Street, London, EC2A 2NY, England.

The Company has conducted its affairs so as to qualify as an investment trust under the provisions of Section 1158 of the Corporation Tax Act 2010. Approval of the Company under Section 1158 has been received. The Company intends to conduct its affairs so as to enable it to continue to comply with the requirements. Such approval exempts the Company from UK Corporation Tax on gains realised in the relevant year on its portfolio of fixed asset investments.

The accounting policies have been applied consistently throughout the year ended 31 December 2021, with no significant changes, as set out in note 2 below.

2. Significant accounting policies

a) Basis of Preparation

The financial statements of the Company have been prepared on a going concern basis under the historical cost convention modified to include fixed asset investments and derivatives at fair value, and in accordance with the Companies Act 2006, UK-adopted International Accounting Standards, which comprise standards and interpretations approved by the International Accounting Standards Board (the "IASB"), and International Accounting Standards and Standing Interpretations Committee interpretations approved by the International Accounting Standards Committee ("IASC") that remain in effect, and to the extent that they have been adopted by the European Union.

Where presentational guidance set out in the 2021 Statement of Recommended Practice "Financial Statements of Investment Trust Companies and Venture Capital Trusts" ("SORP") for investment trusts issued by the Association of Investment Companies ("AIC") is consistent with the requirements of UK-adopted International Accounting Standards, the Directors have sought to prepare the financial statements on a basis compliant with the recommendations of the SORP.

All of the Company's operations are of a continuing nature. The functional currency of the Company is the Euro and presentational currency is the Pound Sterling as the Board believe this will provide clarity of the Company's financial statements for its Shareholders, the overwhelming majority of whom are located in the United Kingdom.

All transactions during the year are translated on the date of execution and the Statement of Financial Position as at the year end date.

The Board confirms that no other significant accounting judgements or estimates have been applied to the financial statements and therefore there is no significant risk of causing a material adjustment to the carrying amounts of assets and liabilities within the next financial year. As referred to in the Directors' Report on page 33 and note 23 to the accounts the Directors believe that it is appropriate for the accounts to be prepared on a going concern basis.

b) New and revised Accounting Standards

The Company adopted the following amended or new standards and interpretations during the year, none of which the Board expect to have a significant effect on the Company's accounts:

- IAS 1 Amendment Presentation of Financial Statements;
- IAS 8 Amendment Accounting Policies, Changes in Accounting Estimates and Errors.
- IFRS 9, IAS 39 and IFRS 7 Amendments Interest Rate Benchmark Reform.

Other new standards, amendments and interpretations issued by the International Accounting Standards Board (IASB) but not effective for the current financial year and not early adopted by the Company include:

Amendments to IFRS 17 – Insurance contracts (effective 1 January 2023). The IASB has issued this new standard as a replacement for IFRS 4, which currently allows a range of accounting treatments for insurance contracts. IFRS 17 will fundamentally change the accounting for insurance and investment contracts by all entities with discretionary participation features.

The IASB have issued a number of other new standards, amendments and interpretations that are not yet effective for the current financial year end and are not expected to be relevant or material to the Company's operations. They are therefore not expected to have an impact on the Company's financial statements when they become effective.

c) Presentation of Statement of Comprehensive Income

In order to reflect better the activities of an investment trust company and in accordance with guidance issued by the AIC, supplementary information which analyses the Statement of Comprehensive Income between items of a revenue and capital nature has been presented alongside the Statement of Comprehensive Income. The net revenue return is the measure the Directors believe appropriate in assessing the Company's compliance with certain requirements set out in section 1158 Corporation Tax Act 2010.

d) Financial instruments

Investments are recognised and derecognised on the trade date where a purchase or sale is under a contract whose terms require delivery within the timeframe established by the market concerned, and are measured at fair value.

Financial Statements

2. Significant accounting policies (continued)

d) Financial instruments (continued)

Investments are classified as fair value through profit or loss. As the entity's business is investing in financial assets with a view to profiting from their total return in the form of interest, dividends or increases in fair value, listed equities and fixed income securities are designated as fair value through profit or loss on initial recognition.

Financial assets designated as at fair value through profit or loss are measured at subsequent reporting dates at fair value, which is either the bid price or the last traded price, depending on the convention of the exchange on which the investment is quoted. Unlisted investments are valued at fair value by the Directors on the basis of all information available to them at the time of valuation.

Where securities are designated upon initial recognition as fair value through profit or loss, gains and losses arising from changes in fair value are included in net profit or loss for the period as a capital item.

Accounting standards recognise a hierarchy of fair value measurements for financial instruments which gives the highest priority to unadjusted quoted prices in active markets for identical assets or liabilities (Level 1) and the lowest priority to unobservable inputs (Level 3). The classification of financial instruments depends on the lowest significant applicable input, as follows:

Level 1 - quoted (unadjusted) prices in active markets for identical assets or liabilities.

Level 2 - other techniques for which all inputs that have a significant effect on the recorded fair value are observable, either directly or indirectly.

Level 3 - techniques that use inputs that have a significant effect on the recorded fair value that are not based on observable market data.

e) Receivables

Receivables do not carry any interest and are short term in nature and are accordingly stated at their nominal value as reduced by appropriate allowances for estimated irrecoverable amounts. Receivables are recognised initially at fair value based on contractual settlement amounts and subsequently measured at amortised cost using the effective interest rate method. The Company records any impairment allowance on financial assets receivable at amortised cost using the expected credit loss model under the simplified method.

f) Cash and cash equivalents

Cash at banks and short term deposits that are held to maturity are carried at cost. Cash and cash equivalents consist of cash at bank and short term deposits with an original maturity of three months or less.

g) Financial liabilities and equity

Financial liabilities and equity instruments are classified according to the substance of the contractual arrangements entered into. An equity instrument is any contract that evidences a residual interest in the assets of the Company after deducting all of its liabilities. Financial liabilities and equity instruments are initially recorded at the proceeds received, net of issue costs.

h) Bank borrowings

Interest-bearing bank loans and overdrafts are recorded at the proceeds received. Finance charges, including premiums payable on settlement or redemption and direct issue costs, are accounted for on an accruals basis in the Statement of Comprehensive Income using the effective interest method and are added to the carrying amount of the instrument to the extent that they are not settled in the period in which they arise.

i) Derivative financial instruments

Derivatives are classified as fair value through profit or loss – held for trading and are held at fair value and changes in fair value are recognised in the capital return column of the Statement of Comprehensive Income.

j) Payables

Payables are not interest bearing and are recognised initially at fair value based on contractual settlement amounts and subsequently measured at amortised cost using the effective interest rate method.

k) Share capital and reserves

- (i) Share capital is held at the year end as Sterling denominated ordinary Shares.
- (ii) Distributable reserve created by cancellation of the share premium account. This reserve is available as distributable profits and may be used for the payment of dividends and the repurchase of Company shares.
- (iii) Capital reserve

Capital reserves – arising on investments sold and distributable by way of a dividend in accordance with the Companies Act sections 830(2), 832, and 833.

The following are accounted for in this reserve:

- gains and losses on the disposal of fixed asset investments and derivatives;
- settled foreign exchange differences of a capital nature; and
- other capital charges and credits charged or credited to this account in accordance with the above policies.

2. Significant accounting policies (continued)

k) Share capital and reserves (continued)

Capital reserves - arising on investments held and are non-distributable

The following are accounted for in this reserve:

- · increases and decreases in the valuation of fixed asset investments and derivatives held at the year-end; and
- unsettled foreign exchange valuation differences of a capital nature.

(iv) Revenue Reserve

The revenue reserve represents accumulated revenue profits retained by the Company that have not currently been distributed to Shareholders as a dividend as defined by the Institute of Chartered Accountants in England and Wales and the Institute of Chartered Accountants in Scotland technical guidance TECH 02/17BL.

(v) Cumulative translation reserve

This reserve comprises all foreign exchange differences arising from the translation from the Company's functional currency, Euros, to the reporting currency, Pound Sterling. The figure represents:

- the differences arising from translation of transactions made by the Company at the exchange rate on the date of execution;
- the translation of assets and liabilities held at the Statement of Financial Position (SOFP) date at the exchange rate prevailing on that date; and,
- the translation of brought forward assets translated at the exchange rate prevailing on the SOFP date and brought forward capital and reserves at prior period exchange rates.

Income

Dividends are recognised as income on the date that the related investments are marked ex-dividend.

Dividends receivable on equity shares where no ex-dividend date is quoted are brought into account when the Company's right to receive payment is established.

Special dividends of a non-capital nature are recognised through the revenue column of the Statement of Comprehensive Income. Where the Company has elected to receive its dividends in the form of additional shares rather than cash, an amount equal to the cash dividend is recognised as income.

Interest income from fixed interest securities is accrued on a time apportioned basis, by reference to the principal outstanding and at the effective interest rate applicable, which is the rate that exactly discounts estimated future cash receipts through the expected life of the financial asset to that asset's net carrying amount. Other investment income and deposit interest are included on an accruals basis.

m) Taxation

The tax expense represents the sum of the tax currently payable and deferred tax.

The tax currently payable is based on taxable profit for the period. Taxable profit differs from profit before tax as reported in the Statement of Comprehensive Income because it excludes items of income or expense that are taxable or deductible in other periods and it further excludes items that are never taxable or deductible. The Company's liability for current tax is calculated using tax rates that have been enacted or substantively enacted by the balance sheet date.

n) Deferred taxation

Deferred tax is the tax expected to be payable or recoverable on differences between the carrying amounts of assets and liabilities in the financial statements and the corresponding tax bases used in the computation of taxable profit, and is accounted for using the balance sheet liability method. Deferred tax liabilities are recognised for all taxable temporary differences and deferred tax assets are recognised to the extent that it is probable that taxable profits will be available against which deductible temporary differences can be utilised.

Investment trusts which have approval under section 1158 Corporation Tax Act 2010 are not liable for taxation on capital gains.

The carrying amount of deferred tax assets is reviewed at each balance sheet date and reduced to the extent that it is no longer probable that sufficient taxable profits will be available to allow all or part of the asset to be recovered.

Deferred tax is calculated at the tax rates that are expected to apply in the period when the liability is settled or the asset is realised. Deferred tax is charged or credited in the Statement of Comprehensive Income, except when it relates to items charged or credited directly to equity, in which case the deferred tax is also dealt with in equity.

o) Expenses and interest

All expenses are accounted for on an accruals basis. Expenses are charged through the revenue column of the Statement of Comprehensive Income except those incurred as a consequence of the migration and where incurred in connection with the maintenance or enhancement of the value of the Company's investment portfolio taking account of the expected long term split of returns as follows:

- Management fees and finance costs have been allocated 20 per cent to revenue and 80 per cent to capital.

2. Significant accounting policies (continued)

p) Foreign currency

Foreign currency monetary assets and liabilities are expressed in Sterling at rates of exchange ruling at the Balance Sheet date. Purchases and sales of investment securities, dividend income, interest income and expenses are translated at the rates of exchange prevailing at the respective dates of such transactions. Exchange profits and losses on fixed assets investments are included within the changes in fair value in the Capital Reserve. Exchange profits and losses on other currency balances are separately credited or charged to the Capital Reserve except where they relate to revenue items.

Rates of exchange as at 30 December (with regard to Sterling)	2021	2020
Danish Krone	8.85844	8.31584
Norwegian Krone	11.94395	11.70375
Euro	1.19104	1.11720
Swedish Krona	12.26299	11.22614
Swiss Franc	1.23411	1.20831

q) Use of judgements, estimates and assumptions

The presentation of the financial statements in accordance with accounting standards require the Board to make judgements, estimates and assumptions that effect the accounting policies and reported amounts of assets, liabilities, income and expenses. Estimates and judgements are continually evaluated and are based on perceived risks, historical experience, expectations of plausible future events and other factors. Actual results may differ from these estimates.

The areas requiring the most significant judgement and estimation in preparation of the financial statements are: recognising and classifying unusual or special dividends received as either revenue or capital in nature; and setting the level of dividends paid and proposed in satisfaction of both the Company's long-term objective and its obligations to adhere to Investment Trust status rules under Section 1158 of the Corporation Tax Act 2010.

Dividends received which appear to be unusual in size or circumstance are assessed on a case-by-case basis, based on interpretation of the investee companies' relevant statements, to determine their allocation in accordance with the SORP to either the Revenue Account or Capital Reserves. Dividends which have clearly arisen out of the investee company's reconstruction or reorganisation are usually considered to be capital in nature and allocated to Capital Reserves. Investee company dividends which appear to be paid in excess of current year profits may nevertheless still be considered to be wholly revenue in nature unless evidence suggests otherwise. The value of dividends received in the year treated as capital in nature is disclosed in note 18 to the Accounts. The value of special dividends receivable in any period cannot be foreseen as such dividends are declared and paid by investee companies without prior reference to the Company.

3. Income	2021	2020
	£′000s	£'000s
Dividend income ⁽¹⁾ from listed investments in:		
- Austria	-	297
- Denmark	414	647
- France	607	212
- Germany	1,023	683
- Iceland	108	135
- Ireland	180	-
- Italy	850	360
- Netherlands	171	233
- Norway	2,477	268
- Portugal	213	152
- Spain	187	292
- Sweden	1,566	341
- Switzerland	361	314
Total income	8,157	3,934

⁽¹⁾ Dividend income includes special dividends classified as revenue in nature in accordance with note 2(q) of £147,000 (2020: £892,000).

Strategic

c Report

overnance Repo

2

4. Operating Segments

The Board has considered the requirements of IFRS 8 'Operating Segments'. The Board is of the view that the Company is engaged in a single segment of business, of investing in equity and that therefore the Company has only a single operating segment. The Board of Directors, as a whole, has been identified as constituting the chief operating decision maker of the Company.

5. Management fee

		2021				2020
	Revenue £'000	Capital £′000	Total £'000	Revenue £'000	Capital £'000	Total £'000
Management fee	739	2,954	3,693	582	2,329	2,911

The Manager receives a fee equal to 0.75 per cent per annum of the value of funds under management up to \leq 400 million. Funds under management is calculated as the value of total assets less current liabilities (excluding borrowings) at the end of the preceding quarter. Where the value of funds under management exceeds \leq 400 million, the applicable rate over such excess value is 0.6 per cent per annum.

Detailed regulatory disclosures including those on the AIF Manager's remuneration policy and costs are available on Company's website or from BMO on request.

		2021			2020
Revenue	Capital	Total	Revenue	Capital	Total
£′000s	£′000s	£′000s	£′000s	£′000s	£'000s
163	-	163	112	-	112
181	-	181	184	-	184
-	-	-	33	-	33
2	-	2	14	-	14
11	-	11	12	-	12
46	-	46	51	-	51
119	-	119	131	-	131
36	-	36	37	-	37
242	-	242	149	-	149
195	7	202	181	116	297
995	7	1,002	904	116	1,020
	£'000s 163 181 - 2 11 46 119 36 242 195	£'000s £'000s 163 - 181 - - - 2 - 11 - 46 - 119 - 36 - 242 - 195 7	Revenue £'000s Capital £'000s Total £'000s 163 - 163 181 - 181 - - - 2 - 2 11 - 11 46 - 46 119 - 119 36 - 36 242 - 242 195 7 202	Revenue £'000s Capital £'000s Total £'000s Revenue £'000s 163 - 163 112 181 - 181 184 - - 33 33 2 - 2 14 11 - 11 12 46 - 46 51 119 - 119 131 36 - 36 37 242 - 242 149 195 7 202 181	Revenue £'000sCapital £'000sTotal £'000sRevenue £'000sCapital £'000s163-163112-181-18118433-2-214-11-1112-46-4651-119-119131-36-3637-242-242149-1957202181116

All expenses are stated gross of irrecoverable VAT, where applicable.

⁽¹⁾ See the Directors' Remuneration Report on page 41.

⁽²⁾ Total Auditors' remuneration for audit services, exclusive of VAT amounts to £39,000 (2020: £45,700). There were no non-audit services paid to PwC in the year (2020: none).

7. Directors fees

The emoluments of the Chairman, the highest paid Director, were at the rate of £44,500 per annum (2020: £44,000).

Other Directors' emoluments amounted to £30,300 (2020: £30,000) each per annum, with the chairman of the Audit and Risk Committee receiving an additional £5,100 (2020: £5,000) per annum and the Senior Independent Director an additional £4,100 (2020: £4,000). Full details are provided in the Directors' Remuneration Report on pages 41 and 42.

As a result of additional work required for the migration of the Company from the Netherlands to the United Kingdom, consultants recommended that the Board of Directors received an additional one-off payment of £33,000 in total, paid in 2020.

8. Finance costs

8. Finance costs	Revenue £'000s	Capital £′000s	2021 Total £′000s	Revenue £'000s	Capital £′000s	2020 Total £'000s
Loan interest	41	164	205	10	39	49
Bank interest charges	9	37	46	9	37	46
Total finance cost	50	201	251	19	76	95

Finance costs have been allocated 80% to capital reserve in accordance with the Company's accounting policies.

9. Taxation

(a) Analysis of tax charge / (credit) for the year			2021			2020
	Revenue £'000s	Capital £′000s	Total £′000s	Revenue £'000s	Capital £'000s	Total £'000s
Overseas taxation	937	-	937	413	_	413
Total taxation (see note 9(b))	937	-	937	413	-	413

The tax assessed for the year is lower (2020: lower) than the standard rate of corporation tax in the UK.

(b) Factors affecting the current tax charge for the year			2021			2020
(,,	Revenue £′000s	Capital £′000s	Total £′000s	Revenue £′000s	Capital £'000s	Total £′000s
Net profit on ordinary activities before taxation	6,381	100,199	106,580	2,563	59,391	61,954
Net profit on ordinary activities multiplied by the standard rate of corporation tax of 19% (2020: 19%) Effects of:	1,212	19,038	20,250	487	11,284	11,771
Dividends*	(1,549)	-	(1,549)	(748)	-	(748)
Capital returns*	-	(19,550)	(19,550)	-	(12,041)	(12,041)
Currency (gains)/losses	(2)	(89)	(91)	(25)	278	253
Expenses not utilised in the year	339	601	940	286	479	765
Overseas taxation not relieved	937	-	937	413	-	413
Total taxation (see note 9(a))	937	-	937	413	-	413

*These items are not subject to corporation tax in an investment trust company.

No deferred tax asset in respect of unutilised expenses at 31 December 2021 (2020: same) has been recognised as it is uncertain that there will be taxable profits from which the future reversal of a deferred tax asset could be deducted.

Strategic Rep

(7,201)

(7,201)

(23,360)

10. Dividends

The level of dividend paid by the Company each year is determined in accordance with the Company's distribution policy. The Company has stated that, barring unforeseen circumstances, it will pay an annual dividend equivalent to 6 per cent of the net asset value at the end of the preceding year. The dividend is funded from a combination of current year net profits and the Distributable Reserve.

The Company distributed the following interim dividends to Shareholders:

Third of four interims for the year ended 31 December 2021 of 2.000 pence per share

Fourth of four interims for the year ended 31 December 2021 of 2.000 pence per share

	Register date	Payment date	2021 £′000s	2020 £′000s
First of four interims for the year ended 31 December 2020 of 1.755 pence per share	17 Jan 20	31 Jan 20	-	6,317
Second of four interims for the year ended 31 December 2020 of 1.755 pence per share	14 Apr 20	30 Apr 20	-	6,318
Third of four interims for the year ended 31 December 2020 of 1.755 pence per share	10 Jul 20	31 Jul 20	-	6,318
Fourth of four interims for the year ended 31 December 2020 of 1.755 pence per share	9 Oct 20	30 Oct 20	-	6,319
First of four interims for the year ended 31 December 2021 of 2.000 pence per share	15 Jan 21	29 Jan 21	7,201	-
Second of four interims for the year ended 31 December 2021 of 2.000 pence per share	9 Apr 21	30 Apr 21	7,201	-
Third of four interims for the year ended 31 December 2021 of 2.000 pence per share	9 Jul 21	30 Jul 21	7,201	-
Fourth of four interims for the year ended 31 December 2021 of 2.000 pence per share	8 Oct 21	29 Oct 21	7,201	-
			28,804	25,272
				2021 £'000s
Net revenue return attributable to Shareholders				5,444
First of four interims for the year ended 31 December 2021 of 2.000 pence per share				(7,201)
Second of four interims for the year ended 31 December 2021 of 2.000 pence per share				(7,201)

Shortfall paid from distributable reserves

11. Earnings per share

The net revenue results is equivalent to profit before tax per the Statement of Comprehensive Income. The return per share figure is based on the net profit or loss for the period or year and on the weighted average number of shares in issue during the period or year. The return per share amount can be further analysed between revenue and capital, as follows:

	Revenue £'000s	Capital £′000s	2021 Total £'000s	Revenue £'000s	Capital £′000s	2020 Total £'000s
Net return attributable to equity Shareholders	5,444	100,199	105,643	2,150	59,391	61,541
Return per share – pence	1.51	27.83	29.34	0.60	16.49	17.09

Both the revenue and capital returns per share are based on a weighted average of 360,069,279 ordinary shares in issue during the year (2020: 360,012,510).

12. Investments held at fair value through profit or loss

	2021 Total (Level 1) £'000s	2020 Total (Level 1) £'000s
Cost brought forward Unrealised gains brought forward	361,025 138,921	329,967 74,623
Fair value of investments at 1 January Movements in the period:	499,946	404,590
Purchases at cost	107,287	204,922
Sales proceeds	(139,299)	(195,377)
Gains on investments sold in the year	39,828	21,512
Movement in unrealised gains on investments held at the year end	63,064	41,864
Translation adjustment	(31,070)	22,435
Fair value of investments at 31 December	539,756	499,946
Cost at 31 December	368,841	361,025
Unrealised gains carried forward	170,915	138,921
Fair value of investments at 31 December	539,756	499,946
	2021	2020
	£′000s	£′000s
Gains on investments sold in the year	39,828	21,512
Movement in unrealised gains on investments held at the year end	63,064	41,864

Total gains on investments All assets held by the Company were classified as Level 1 in nature as described in note 2(d) and include

All assets held by the Company were classified as Level 1 in nature as described in note 2(d) and includes investments and when applicable, derivatives, listed on any recognised stock exchange.

102,892

63,376

Investments sold during the year have been revalued over time since their original purchase, and until they were sold any unrealised gains/ losses was included in the fair value of the investments.

Included within the capital reserve movement for the year are £94,000 of transaction costs including stamp duty on purchases of investments (2020: £169,000) and £69,000 of transaction costs on sales of investments (2020: £104,000).

Listed equities designated at fair value through profit or loss on initial recognition, incorporated in:	2021 £′000s	2020 £′000s
	20005	
- Austria	-	10,326
- Belgium	9,370	-
- Denmark	34,453	33,788
- France	39,435	25,455
- Germany	126,050	127,663
- Iceland	9,357	12,365
- Ireland	7,567	6,925
- Italy	40,758	42,327
- Netherlands	36,259	40,645
- Norway	67,723	53,144
- Portugal	8,649	9,434
- Spain	21,018	26,305
- Sweden	85,024	71,033
- Switzerland	54,093	40,536
	539,756	499,946

The investment portfolio is set out on pages 17 and 18.

13. Other receivables

	2021 £′000s	2020 £′000s
Prepayments	55	29
Overseas taxation recoverable	2,625	2,247
	2,680	2,276

14. Other payables

	2021 £′000s	2020 £′000s
Investments purchased awaiting settlement	-	194
Loan Interest	8	28
Accruals	147	93
	155	315

15. Borrowings

In March 2021 the Company entered into a \leq 45 million multi-currency revolving loan facility with RBS Internaltional expiring March 2022 and subject to compliance with loan covenants. These Covenants have all been met during the year. The interest rate on the amount drawn down and commitment fees payable on undrawn amounts are based on commercial terms agreed with RBS International.

As at 31 December 2021 the Company had drawn down €30 million of the loan facility.

Following the year end, the Company has agreed to refinance its loan facility with The Bank of Nova Scotia, London Branch.

16. Share capital

		2021 issued, allotted and fully paid		2020 issued, allotted and fully paid
	Number	£'000s	Number	£'000s
Ordinary shares of £0.10 each				
Balance brought forward	360,069,279	37,506	359,934,706	37,493
Issued as scrip	-	-	134,573	13
Balance at 31 December	360,069,279	37,506	360,069,279	37,506

17. Distributable reserve

	2021 £′000s	2020 £'000s
Balance brought forward	346,054	369,191
Dividends paid from distributable reserve	(23,360)	(23,122)
Costs associated with share issues	-	(15)
Balance carried forward	322,694	346,054

18. Capital & Revenue Reserves

	Capital reserve - realised £'000s	Capital reserve - unrealised £'000s	Capital reserve - Total £'000s	Revenue reserve £′000s
Movements in the year:				
Gains on investments sold in year	39,828	-	39,828	-
Gains on investments held at year end	-	63,064	63,064	-
Foreign exchange gains	453	16	469	-
Management fee (see note 5)	(2,954)	-	(2,954)	-
Finance costs (see note 8)	(201)	-	(201)	-
Other capital charges (see note 6)	(7)	-	(7)	-
Revenue return	-	-	-	5,444
Return attributable to shareholders	37,119	63,080	100,199	5,444
Dividends paid in year (see note 10)	-	-	-	(5,444)
Balance at 31 December 2020	(44,937)	133,399	88,46 2	-
Balance at 31 December 2021	(7,818)	196,479	188,661	-

There were no special dividends recognised as capital during the year (2020: £nil).

19. Net asset value per ordinary share

The net asset value per share is based on the net assets attributable to the ordinary shares in issue as at 31 December:	2021	2020
Net asset value per share - pence	145.93	132.75
Net assets attributable at the year end - (£'000s)	525,435	478,004
Number of ordinary shares in issue at the year end	360,069,279	360,069,279

20. Reconciliation of total return before taxation to net cash flows from operating activities

	2021	2020
	£′000s	£′000s
Net return on ordinary activities before taxation	106,580	61,954
Adjustments for non-cash flow items, dividend income and interest expense:		
Gains on investments	(102,892)	(63,376)
Foreign exchange movements	(477)	1,330
Non-operating expenses of a capital nature	7	116
Dividend income receivable	(8,157)	(3,934)
Interest payable	251	95
(Increase) / decrease in other debtors	(26)	12
Increase in other creditors	54	18
	(111,240)	(65,739)
Net cash outflows from operating activities (before dividends received and interest paid)	(4,660)	(3,785)

overnance Repor

ditors' Report

21. Reconciliation of liabilities arising from financing activities

		2021		2020
	Bank loans	Total	Bank loans	Total
	£′000s	£'000s	£′000s	£′000s
Financial liabilities brought forward	26,853	26,853	_	-
Cash-flows:				
Drawdown of bank loans	8,538	8,538	26,853	26,853
Repayment of bank loans	(8,500)	(8,500)	-	-
Non-cash:				
Effect of movement in foreign exchange	(1,703)	(1,703)	-	-
Financial liabilities carried forward	25,188	25,188	26,853	26,853

22. Financial risk management

The Company is an investment company, listed on the London Stock Exchange, and conducts its affairs so as to qualify in the United Kingdom ("UK") as an investment trust under the provisions of section 1158 of the CTA. In so qualifying, the Company is exempted in the UK from corporation tax on capital gains on its portfolio of investments.

The Company invests in equities in order to achieve its investment objective, which is to achieve growth of capital through investment in quoted small and medium-sized companies in Europe, excluding the United Kingdom. In pursuing this objective, the Company is exposed to financial risks which could result in a reduction in the Company's value of the net assets and profits available for distribution by way of dividend. These financial risks are principally related to the market (currency movements, interest rate changes and security price movements), liquidity and credit.

The Company's use of leverage and borrowings can increase its exposure to these risks, which in turn can also increase the potential returns it can achieve. The Company has specific limits on these instruments to manage the overall potential exposure. These limits include the ability to borrow against the assets of the Company up to a level of 20 per cent of assets as permitted under the Articles of Association.

The Board, together with the Manager, is responsible for the Company's risk management, as set out in detail in the Strategic Report and Directors' Report. The Directors' policies and processes for managing the financial risks are set out in (a), (b) and (c) on the following pages.

The accounting policies which govern the reported Balance Sheet carrying values of the underlying financial assets and liabilities, as well as the related income and expenditure, are set out in note 2. The policies are in compliance with International accounting standards and best practice. The Company does not make use of hedge accounting rules.

(a) Market risks

The fair value of equity and other financial securities including derivatives held in the Company's portfolio fluctuates with changes in market prices. Prices are themselves affected by movements in currencies and interest rates and by other financial issues, including the market perception of future risks. The Board sets policies for managing these risks within the Company's objective and meets regularly to review full, timely and relevant information on investment performance and financial results. The Manager minimises the price risk by making a balanced selection of companies with regard to distribution across the European countries, sectors and individual stocks, assessing exposure to market risks when making each investment decision and monitors the ongoing market risk within the portfolio.

22. Financial risk management (continued)

(a) Market risks (continued)

Details of the geographical exposure of investments can be found in note 12, the table below is a summary of the sector concentrations with the portfolio:

	2021	2020
	%	%
Company's securities portfolio:		
Industrials	22.5	23.8
Technology	19.0	15.0
Consumer Discretionary	19.3	19.8
Financials	15.4	13.6
Health Care	9.7	8.8
Consumer Staples	8.9	9.6
Basic Materials	4.1	3.1
Real Estate	1.1	3.8
Utilities	-	2.5
	100.0	100.0

Based on the portfolio of investments held at each Balance Sheet date, and assuming other factors, including the management charge, remain constant, an increase or decrease in the fair value of the portfolio in Euro terms by 20% would have had the following approximate effects on the net capital return attributable to Shareholders and on the NAV per share:

	Increase in value £′000s	2021 Decrease in value £'000s	Increase in value £'000s	2020 Decrease in value £'000s
Capital return	107,951	(107,951)	99,989	(99,989)
NAV per share – pence	29.98	(29.98)	27.77	(27.77)

Income earned on foreign currencies is converted to Euros on receipt. The Board regularly monitors the effects on net revenue of interest earned on deposits and paid on gearing.

(b) Currency risk

The Company invests in securities denominated in European currencies other than the Euro which gives rise to currency risk. It is not the Company's policy to hedge this risk. The table below is a summary of the Company currency exposure:

	2021 £′000s	2020 £'000s
Danish Krone	34,453	33,788
Norwegian Krone	67,723	53,144
Pound Sterling	12,709	13,268
Swedish Krona	85,024	71,033
Swiss Franc	41,384	27,268
Total	241,293	198,501

22. Financial risk management (continued)

(b) Currency risk (continued)

Based on the financial assets and liabilities held and the exchange rates applying at the Balance Sheet date, a weakening or strengthening of Euro against other currencies by 10% would have the following approximate effect on returns attributable to Shareholders and on the NAV per share.

2021	2020
£′000s	£'000s
472	158
26,887	22,097
27,359	22,255
7.60	6.18
2021	2020
£′000s	£'000s
(386)	(129)
(21,998)	(18,079)
(22,384)	(18,208)
(6.22)	(5.06)
	f'000s 472 26,887 27,359 7.60 2021 f'000s (386) (21,998) (22,384)

These effects are representative of the Company's activities although the level of the Company's exposure to the other currencies fluctuates in accordance with the investment and risk management processes. As this analysis only reflects financial assets and liabilities, it does not include the impact of currency exposures on the management fee.

During the year, the Company entered in to Forward Currency Contracts for the purpose of hedging the Euro to Pound Sterling exposure as a result of the differing functional currency and dividend payment currency. See page 20 for further details.

The fair values of the Company's assets and liabilities at 31 December by currency are shown below:

2021	Short-term debtors £′000s	Cash and cash equivalents £′000s	Short-term creditors - other £′000s	Short-term creditors - Ioans £'000s	Net monetary (liabilities)/ assets £′000s	Investments £′000s	Net exposure £′000s
Euro	1,840	8,342	(8)	(25,188)	(15,014)	298,463	283,449
Danish Krone	242	-	-	-	242	34,453	34,695
Norwegian Krone	355	-	-	-	355	67,723	68,078
Pound Sterling	56	-	(147)	-	(91)	12,709	12,618
Swedish Krona	24	-	-	-	24	85,024	85,048
Swiss Franc	163	-	-	-	163	41,384	41,547
Total	2,680	8,342	(155)	(25,188)	(14,321)	539,756	525,435

22. Financial risk management (continued)

(b) Currency risk (continued)

		Cash	Short-term	Short-term	Net monetary		
	Short-term	and cash	creditors	creditors	assets/		Net
	debtors	equivalents	- other	- Ioans	(liabilities)	Investments	exposure
2020	£'000s	£′000s	£′000s	£′000s	£′000s	£′000s	£′000s
Euro	1,641	2,950	(53)	(26,853)	(22,315)	301,445	279,130
Danish Krone	207	-	-	-	207	33,788	33,995
Norwegian Krone	186	-	(191)	-	(5)	53,144	53,139
Pound Sterling	27	-	(71)	-	(44)	13,268	13,224
Swedish Krona	25	-	-	-	25	71,033	71,058
Swiss Franc	190	-	-	-	190	27,268	27,458
Total	2,276	2,950	(315)	(26,853)	(21,942)	499,946	478,004

(c) Interest rate risk

Interest rate risk is the risk that the value of a financial instrument will fluctuate as a result of changes in interest rates. When the Company retains cash balances, the cash is held with approved banks, usually on overnight deposit. In addition, the Company has a bank loan facility which is exposed to a floating interest rate risk. Interest received or paid on cash balances and bank overdrafts is at market rates and is monitored and reviewed by the investment manager and the board.

The exposure of the financial assets and liabilities to interest rate movements at 31 December was:

	Within one year £'000s	More than one year £′000s	2021 Net total £′000s	Within one year £'000s	More than one year £'000s	2020 Net total £'000s
Exposure to floating rates:						
Cash and cash equivalents	8,342	-	8,342	2,950	-	2,950
Loans	(25,188)	-	(25,188)	(26,853)	-	(26,853)
Net exposure	(16,846)	-	(16,846)	(23,903)	-	(23,903)

The Company had no exposure to fixed interest rates at the year end.

Exposures vary throughout the year as a consequence of changes in the composition of the net assets of the Company arising out of the investment and risk management processes.

Based on the financial assets and liabilities held and the interest rates ruling at each balance sheet date, an increase or decrease in interest rates of 2% would have the following approximate effects on the Income Statement revenue and capital returns after tax and on the NAV per share:

		2021		2020 Decrease
	Increase	Decrease	Increase	
	in rate	in rate	in rate	in rate
	£′000s	£′000s	£'000s	£'000s
Revenue return	33	(447)	(60)	(468)
Capital return	67	270	96	382
Total return	100	(177)	36	(86)
NAV per share – pence	0.028	(0.049)	0.010	(0.024)

22. Financial risk management (continued)

(d) Credit risk and counterparty exposure

Credit and Counterparty risk is the risk that a counterparty to a financial instrument will fail to discharge an obligation or commitment that it has entered into with the Company. The Company has in place a monitoring procedure in respect of counterparty risk which is reviewed on an ongoing basis. The carrying amounts of financial assets best represent the maximum credit risk exposure at the balance sheet date.

Credit risk arising on transactions with brokers relates to transactions awaiting settlement. Risk relating to unsettled transactions is considered to be small due to the short settlement period involved and the financial stability and credit quality of the brokers used, which are monitored on an ongoing basis by the investment manager. The investment manager also monitors the quality of service provided by the brokers used to further mitigate this risk.

The Company has an ongoing contract with its custodian for the provision of custody services. The contract is reviewed regularly. Details of securities held in custody on behalf of the Company are received and reconciled monthly. The Company's Depositary, JP Morgan Europe Limited, has regulatory responsibilities relating to segregation and safe keeping of the Company's financial assets, amongst other duties, as set out in the Directors' Report. The Board has direct access to the Depositary and receives regular reports from it via the Manager.

To the extent that the Manager carries out management and administrative duties (or causes similar duties to be carried out by third parties) on the Company's behalf, the Company is exposed to counterparty risk. The Board assesses this risk through regular meetings with the management of BMO GAM (including the Fund Manager) and with its Risk Management function. In reaching its conclusions, the Board also reviews BMO GAM's annual Audit and Assurance Faculty Report.

In summary, compared to the amounts held at the balance sheet date of £nil, the maximum exposure to credit risk during the year was £nil (2020: Balance Sheet: £nil; maximum exposure: £nil).

None of the Company's financial liabilities is past its due date or impaired.

(e) Liquidity risk

The Company is required to raise funds to meet commitments associated with financial instruments and share buybacks. These funds may be raised either through the realisation of assets or through increased borrowing. The risk of the Company not having sufficient liquidity at any time is not considered by the Board to be significant, given: the number of quoted investments held in the Company's portfolio (100% at 31 December 2021 and 100% at 31 December 2020); the liquid nature of the portfolio of investments; the industrial and geographical diversity of the portfolio (see pages 64 and 68); and the existence of a loan agreement. All investments are realisable within one year and therefore no detailed maturity analysis has been included. Cash balances are held with approved banks, usually on overnight deposit. The Manager reviews liquidity at the time of making each investment decision. The Board reviews liquidity exposure at each meeting.

The Company has a \leq 45 million unsecured revolving floating rate credit facility with RBS International, available until March 2022. From this date, the Company has agreed to refinance its credit facility with The Bank of Nova Scotia, London Branch until March 2023.

(f) Fair values of financial assets and liabilities

IFRS 13 requires disclosures relating to fair value measurements using a three-level hierarchy. The level within which the fair value measurement is categorised in its entirety is determined on the basis of the lowest level input that is significant to the fair value measurement. Assessing the significance of a particular input requires judgement, considering factors specific to the asset or liability.

The assets and liabilities of the Company are, in the opinion of the Directors, reflected in the Balance Sheet at fair value, or at a reasonable approximation thereof. Borrowings under loan and overdraft facilities do not have a value materially different from their capital repayment amount.

(g) Capital risk management

The objective of the Company is stated as being to achieve growth of capital through investment in quoted small and medium-sized companies in Europe, excluding the United Kingdom. In pursuing this objective, the Board has a responsibility for ensuring the Company's ability to continue as a going concern. It must therefore maintain an optimal capital structure through varying market conditions. This involves the ability to: issue and buy back share capital within limits set by the Shareholders in general meeting; borrow monies in the short and long term; and pay dividends to Shareholders out of current year revenue earnings as well as out of other distributable reserves.

Changes to ordinary share capital are set out in note 16, dividend payments in note 10 and details of loans in note 15.

23. Going Concern

In assessing the going concern basis of accounting the Directors have had regard to the guidance issued by the Financial Reporting Council. They have also considered the Company's objective, strategy and policy, the current cash position of the Company, the availability of the loan facility and compliance with its covenants and the operational resilience of the Company and its service providers.

At present the global economy is suffering considerable disruption due to the effects of the COVID-19 pandemic and the Directors have given serious consideration to the consequences for this Company. The Company has a \leq 45 million multi-currency loan facility with RBSI which will expire on 18 March 2022. As at 31 December 2021 \leq 30.0 million was drawndown. Following the year end the Company has agreed to refinance its facility with The Bank of Nova Scotia, London Branch on favourable terms.

The Company has a number of banking covenants and at present the Company's financial position does not suggest that any of these are close to being breached. The primary risk is that there is a very substantial decrease in the net asset value of the Company in the short to medium term.

Financial modelling has been undertaken to consider compliance with these covenants in several scenarios including the outcome of the 2008 Global Financial Crisis. These extreme but plausible scenarios indicate that the loan covenants would not be breached. In addition, the Directors have considered the remedial measures that are open to the Company if such a covenant breach appears possible. As at 17 March 2022, the latest practicable date before the publication of this report, borrowings amounted to \leq 30.0 million. This is comparison to a net asset value of \leq 508.5 million. In accordance with its investment policy the Company is invested mainly in readily realisable listed securities. These can be realised if necessary, to repay the loan facility and fund the cash requirements for future dividend payments.

The Company operates within a robust regulatory environment. The Company retains title to all assets held by the Custodian. Cash is held with banks approved and regularly reviewed by the Manager and the Board. The Directors have noted that home working arrangements have been implemented at the Manager and many of the Company's key suppliers without any impact upon service delivery and operations.

The Company's annual dividend, which is declared in Sterling, is determined by reference to the year-end net asset value. The Company manages any Sterling/Euro exchange rate exposure which may arise from the declaration of a Sterling denominated dividend by entering into specific matched forward currency hedging contracts. As at 31 December 2021 the Company had a Distributable Reserve of £322.7 million.

Since the onset of the COVID-19 pandemic, the Company in common with many investment companies has suffered a reduction in dividend income. The amount of this reduction, while significant, has not had a material impact on either net asset value or distributable reserves.

As at 31 December 2021 the Company had net current liabilities of £14.3 million. The Company invests in listed securities which can be realised to fund any short term cash shortfall that may arise.

Based on this information the Directors believe that the Company has the ability to meet its financial obligations as they fall due for a period of at least twelve months from the date of approval of these financial statements. Accordingly, these financial statements have been prepared on a going concern basis.

24. Related party transactions

The Directors of the Company are considered a related party. There are no transactions with the Board other than aggregated remuneration for services as Directors as disclosed in the Directors' Remuneration Report on pages 41 to 42 and as set out in note 7 to the financial statements.

There are no outstanding balances with the Board at the year end.

The beneficial interests of the Directors in the Ordinary shares of the Company are disclosed on page 42.

25. Transactions with the Manager

Transactions between the Company and BMO Investment Business Limited are detailed in note 5 on management fees. The existence of an independent Board of Directors demonstrates that the Company is free to pursue its own financial and operating policies and therefore under the AIC SORP, the Manager is not considered a related party.

26. Subsequent Events

Subsequent to the year end, investment valuations have fallen as a result of market reaction to the Russian invasion of Ukraine. As at 17 March 2022 (being the latest practicable date before publication of this report), this had resulted in an decrease in Net Asset Value of 18.4% to 119.2p and the Company's share price closing 19.3% lower at 113.0p compared to the Balance Sheet date.

These movements relate to post year-end activity and will be reported in the Company's Report and Accounts for the year ended 31 December 2022.

Notice of Annual General Meeting of European Assets Trust PLC

THIS DOCUMENT IS IMPORTANT AND REQUIRES YOUR IMMEDIATE ATTENTION

If you are in any doubt as to any aspect of the proposals referred to in this document or as to the action you should take, you should seek your own advice from a stockbroker, solicitor, accountant, or other independent professional adviser immediately. If you have sold or otherwise transferred all of your shares, please pass this document together with the accompanying documents to the purchaser or transferee, or to the person who arranged the sale or transfer, so they can pass these documents to the person who now holds the shares.

European Assets Trust PLC

(incorporated in England and Wales under the Companies Act 2006 with registered number 11672363)

Notice is hereby given that the fourth Annual General Meeting of Shareholders of European Assets Trust PLC, the "Company", will be held on Tuesday, 17 May 2022 at 3.00 pm at Exchange House, Primrose Street, London, EC2A 2NY, to transact the following business.

The resolutions to be proposed to the meeting are set out below. Resolutions 1 to 11 will be proposed as ordinary resolutions, meaning that for each of those resolutions to be passed, more than half the votes cast must be in favour. Resolutions 12 and 13 will be proposed as special resolutions, meaning that for either of those resolutions to be passed, at least three-quarters of the votes cast must be in favour.

Ordinary Resolutions

- 1. To receive and adopt the Directors' report and accounts for the year ended 31 December 2021 together with the Independent Auditor's Report thereon (the "2021 Report and Accounts").
- 2. To approve the Company's dividend policy with regard to quarterly payments as set out on page 20 of the Report and Accounts 2021.
- 3. To approve the Directors' Remuneration Report for the year ended 31 December 2021 set out on pages 41 to 42 of the 2021 Report and Accounts.
- 4. To re-appoint PricewaterhouseCoopers LLP as auditor to European Assets Trust PLC, to hold office from the conclusion of the meeting until the conclusion of the next general meeting at which accounts are laid before the Company.
- 5. To authorise the Audit and Risk Committee to determine the remuneration of the auditor.
- 6. To re-appoint Jack Perry to the Board of European Assets Trust PLC.
- 7. To re-appoint Julia Bond to the Board of European Assets Trust PLC.
- 8. To re-appoint Stuart Paterson to the Board of European Assets Trust PLC.
- 9. To re-appoint Martin Breuer to the Board of European Assets Trust PLC.
- 10. To re-appoint Pui Kei Yuen to the Board of European Assets Trust PLC.
- 11. That, in accordance with section 551 of the Companies Act 2006 (the "Act"), the Directors be and they are hereby generally and unconditionally authorised to allot shares in the Company to an aggregate nominal amount of £3,600,692 equal to 10 per cent of the total issued share capital of the Company as at 17 March 2022. Unless previously varied, revoked or renewed, this authority shall expire at the conclusion of the Annual General Meeting of the Company in 2023, save that the Company may, before the expiry of any authority contained in this resolution, make an offer or agreement which would or might require shares to be allotted or rights to be granted after such expiry and the Directors may allot shares or grant rights in pursuance of such offer or agreement as if the authority conferred hereby had not expired. This authority is in substitution for all previous unexercised authorities conferred on the Directors in accordance with section 551 of the Act.

Special Resolutions

12. That, subject to the passing of resolution 11, the directors be empowered pursuant to section 570 of the Companies Act 2006 (the "Act") to allot equity securities (as defined in section 560 of the Act) for cash pursuant to the general authority conferred on them by resolution 11 and/or to sell equity securities held as treasury shares for cash pursuant to section 727 of the Act 2006, in each case as if section 561 of the Act did not apply to any such allotment or sale, provided that this power shall be limited to:

- a) any such allotment and/or sale of equity securities in connection with an offer or issue by way of rights or other pre-emptive offer or issue, open for acceptance for a period fixed by the directors, to holders of shares (other than the Company) on the register on any record date fixed by the directors in proportion (as nearly as may be) to the respective number of shares deemed to be held by them, subject to such exclusions or other arrangements as the directors may deem necessary or expedient in relation to fractional entitlements, legal or practical problems arising in any overseas territory, the requirements of any regulatory body or stock exchange or any other matter whatsoever; and
- b) any such allotment and/or sale, otherwise than pursuant to sub-paragraph (a) above, of equity securities having an aggregate nominal value not exceeding the sum of £1,800,346 (being an amount equal to 5 per cent of the total issued share capital of the Company as at 17 March 2022, being the latest practicable date before the publication of this notice).

This authority shall expire, unless previously varied, revoked or renewed by the Company in general meeting, at the conclusion of the Annual General Meeting of the Company in 2023, except that the Company may before such expiry make any offer or agreement which would or might require equity securities to be allotted or equity securities held as treasury shares to be sold after such expiry and the directors may allot equity securities and/or sell equity securities held as treasury shares in pursuance of such an offer or agreement as if the power conferred by this resolution had not expired.

- 13. That the Company be and it is hereby authorised in accordance with section 701 of the Companies Act 2006 (the "Act") to make market purchases (within the meaning of section 693(4) of the Act) of ordinary shares of 10 pence each in the capital of the Company ("Ordinary Shares") provided that:
 - (i) the maximum number of Ordinary Shares authorised to be purchased shall be 10 per cent of the number of the Ordinary Shares in issue at the date on which this resolution is passed;
 - (ii) the minimum price (exclusive of expenses) which may be paid for an Ordinary Share shall be 10p;
 - (iii) the maximum price (exclusive of expenses) which may be paid for an Ordinary Share shall not be more than the highest of:
 - (a) 5 per cent above the average of the middle market quotations of Ordinary Shares as derived from the London Stock Exchange Daily Official List for the five business days immediately preceding the date of purchase;
 - (b) the price of the last independent trade on the trading venue where the purchase is carried out; and
 - (c) the highest current independent purchase bid for any of the Ordinary Shares on that venue.
 - (iv) unless previously varied, revoked or renewed, the authority hereby conferred shall expire at the conclusion of the Annual General Meeting of the Company in 2023, save that the Company may, prior to such expiry, enter into a contract to purchase Ordinary Shares under such authority which will or might be executed wholly or partly after the expiration of such authority and may make a purchase of Ordinary Shares pursuant to any such contract.

By order of the Board

BMO Investment Business Limited 6th Floor Quartermile 4 7a Nightingale Way Edinburgh EH3 9EG

21 March 2022

A member who is entitled to attend and vote at this meeting is entitled to appoint one or more proxies to attend and, on a poll, vote on his/her behalf. Such a proxy need not also be a member of the Company.

A Form of Proxy for use by Shareholders is enclosed with this Report. Completion of the Form of Proxy will not prevent a shareholder from attending the meeting and voting in person.

Chairman's stat

Notes to the Notice of Annual General Meeting

- 1. If law or Government guidance so requires at the time of the meeting, or the Board otherwise determines that to do so would be in the best interest of the safety and wellbeing of the Shareholders, the Chairman may, in his sole discretion, limit the number of individuals in attendance at the meeting on health and safety grounds. Should any Shareholder not be permitted to attend the Annual General Meeting on such grounds, all of the notes to this notice and, in particular, any reference to attendance at the Meeting, whether by a Shareholder, its proxy or its corporate representative, shall be construed accordingly. Where any such limitation or restriction is put in place prior to the meeting, Shareholders are strongly advised to appoint the chairman of the meeting as their proxy, as a third party proxy holder may not be admitted to the meeting. In addition, the Company may impose entry restrictions on certain persons wishing to attend the meeting in order to secure the orderly and proper conduct of the business in the accordance with the Articles.
- 2. A member of the Company at the time set out in note 8 below is entitled to appoint one or more proxies to exercise all or any of the member's rights to attend, speak and vote at the meeting. A proxy need not be a member of the Company but must attend the meeting for the member's vote to be counted. If a member appoints more than one proxy to attend the meeting, each proxy must be appointed to exercise the rights attached to a different share or shares held by that member.

A member who wishes to attend the AGM in person should arrive at the venue for the AGM in good time to allow their attendance to be registered. As they may be asked to provide evidence of their identity prior to being admitted to the AGM, it is advisable for members to have some form of identification with them.

- 3. Any person holding 3% or more of the voting rights in the Company who appoints a person other than the Chairman as their proxy will need to ensure that both he and such person complies with their respective disclosure obligations under the Disclosure Guidance and Transparency Rules.
- 4. A Form of Proxy is provided with this notice for members. If a member wishes to appoint more than one proxy and so requires additional proxy forms, the member should contact Computershare Investor Services PLC on 0370 889 4094. To be valid, the Form of Proxy and any power of attorney or other authority under which it is signed (or a notarially certified copy of such authority) must be received by post or (during normal business hours only) by hand at the Company's Registrar, Computershare Investor Services PLC, The Pavilions, Bridgwater Road, Bristol BS99 6ZZ, not less than 48 hours before the time of the holding of the meeting or any adjournment thereof. Amended instructions must also be received by the Company's Registrar by the deadline for receipt of Forms of Proxy.
- 5. Alternatively, members may register the appointment of a proxy for the meeting electronically, by accessing the website www. eproxyappointment.com where full instructions for the procedure are given. The Control Number, Shareholder Reference and PIN as printed on the Form of Proxy will be required in order to use the electronic proxy appointment system. This website is operated by Computershare Investor Services PLC. The proxy appointment and any power of attorney or other authority under which the proxy appointment is made must be received by Computershare Investor Services PLC not less than 48 hours before the time for holding the meeting or adjourned meeting or (in the case of a poll taken otherwise than at or on the same day as the meeting or adjourned meeting) for the taking of the poll at which it is to be used. If you want to appoint more than one proxy electronically please contact Computershare Investor Services PLC on 0370 889 4094.
- 6. Investors holding shares in the Company through the BMO Investment Trust ISA, Lifetime ISA, Junior ISA, Child Trust Fund, General Investment Account and/or Junior Investment Account should ensure that forms of direction are returned to Computershare Investor Services PLC not later than 3.00 p.m. on 10 May 2022. Alternatively, voting directions can be submitted electronically at www.eproxyappointment.com by entering the Control Number, Shareholder Reference Number and PIN as printed on the form of direction. Voting directions must be submitted electronically no later than 3.00 p.m. on 9 May 2022.
- 7. Any person receiving a copy of this notice as a person nominated by a member to enjoy information rights under section 146 of the Act (a "Nominated Person") should note that the provisions in notes 2, 4 and 5 concerning the appointment of a proxy or proxies to attend the meeting in place of a member do not apply to a Nominated Person as only Shareholders have the right to appoint a proxy. However, a Nominated Person may have a right under an agreement between the Nominated Person and the member by whom he or she was nominated to be appointed, or to have someone else appointed, as a proxy for the meeting.

If a Nominated Person has no such proxy appointment right or does not wish to exercise it, he/she may have a right under such an agreement to give instructions to the member as to the exercise of voting rights at the meeting.

8. Pursuant to Regulation 41(1) of the Uncertificated Securities Regulations 2001 (as amended) and for the purposes of section 360B of the Act, the Company has specified that only those members registered on the register of members of the Company at 3 p.m. on 13 May 2022 (the "Specified Time") (or, if the meeting is adjourned to a time more than 48 hours after the Specified Time, by 11 p.m. on the day which is two

days prior to the time of the adjourned meeting) shall be entitled to attend and vote at the meeting in respect of the number of shares registered in their name at that time. If the meeting is adjourned to a time not more than 48 hours after the Specified Time, that time will also apply for the purpose of determining the entitlement of members to attend and vote (and for the purposes of determining the number of votes they may cast) at the adjourned meeting. Changes to the register of members after the relevant deadline shall be disregarded in determining the rights of any person to attend and vote at the meeting.

9. If you are an institutional investor you may be able to appoint a proxy electronically via the Proxymity platform, a process which has been agreed by the Company and approved by the Registrar. For further information regarding Proxymity, please go to www.proxymity.io. Your proxy must be lodged by 3.00 p.m. on 13 May 2022 in order to be considered valid.

Before you can appoint a proxy via this process you will need to have agreed to Proxymity's associated terms and conditions. It is important that you read these carefully as you will be bound by them and they will govern the electronic appointment of your proxy.

CREST members who wish to appoint a proxy or proxies through the CREST electronic proxy appointment service may do so for the meeting and any adjournment(s) thereof by using the procedures described in the CREST Manual. CREST Personal Members or other CREST sponsored members, and those CREST members who have appointed a voting service provider(s), should refer to their CREST sponsor or voting service provider(s), who will be able to take the appropriate action on their behalf.

- 10. In order for a proxy appointment or instruction made using the CREST service to be valid, the appropriate CREST message (a "CREST Proxy Instruction") must be properly authenticated in accordance with Euroclear UK & Ireland Limited's specifications and must contain the information required for such instruction, as described in the CREST Manual (available via www.euroclear.com/CREST). The message, regardless of whether it constitutes the appointment of a proxy or is an amendment to the instruction given to a previously appointed proxy must, in order to be valid, be transmitted so as to be received by the issuer's agent (ID number 3RA50) by the latest time(s) for receipt of proxy appointments specified in notes 4 and 5. For this purpose, the time of receipt will be taken to be the time (as determined by the time stamp applied to the message by the CREST Application Host) from which the issuer's agent is able to retrieve the message by enquiry to CREST in the manner prescribed by CREST. After this time, any change of instructions to proxies appointed through CREST should be communicated to the appointee through other means
- 11. CREST members and, where applicable, their CREST sponsors or voting service provider(s) should note that Euroclear UK & Ireland Limited does not make available special procedures in CREST for any particular messages. Normal system timings and limitations will therefore apply in relation to the input of CREST Proxy Instructions. It is the responsibility of the CREST member concerned to take (or, if the CREST member is a CREST personal member or sponsored member or has appointed a voting service provider(s), to procure that his CREST sponsor or voting service provider(s) take(s)) such action as shall be necessary to ensure that a message is transmitted by means of the CREST system by any particular time. In this connection, CREST members and, where applicable, their CREST sponsors or voting service provider(s) are referred, in particular, to those sections of the CREST Manual concerning practical limitations of the CREST system and timings (www. euroclear.com/CREST).
- 12. The Company may treat as invalid a CREST Proxy Instruction in the circumstances set out in Regulation 35(5)(a) of the Uncertificated Securities Regulations 2001 (as amended).
- 13. Any corporation which is a member can appoint one or more corporate representatives who may exercise on its behalf all of its powers as a member provided that, if it is appointing more than one corporate representative, it does not do so in relation to the same shares. It is therefore no longer necessary to nominate a designated corporate representative.
- 14. Under section 527 of the Act, members meeting the threshold requirements set out in that section have the right to require the Company to publish on a website a statement setting out any matter relating to:
 - (a) the audit of the Company's Accounts (including the auditors' report and the conduct of the audit) that are to be laid before the meeting;

١٥

(b) any circumstances connected with an auditor of the Company ceasing to hold office since the previous meeting at which annual Accounts and Reports were laid in accordance with section 437 of the Act.

- 15. The Company may not require the members requesting any such website publication to pay its expenses in complying with sections 527 or 528 of the Act. Where the Company is required to place a statement on a website under section 527 of the Act, it must forward the statement to the Company's auditor not later than the time when it makes the statement available on the website. The business which may be dealt with at the meeting includes any statement that the Company has been required under section 527 of the Act to publish on a website.
- 16. Any member permitted to attend the meeting has the right to ask questions. The Company must cause to be answered any question relating to the business being dealt with at the meeting put by a member attending the meeting.

However, members should note that no answer need be given in the following circumstances:

- (a) if to do so would interfere unduly with the preparation of the meeting or would involve a disclosure of confidential information;
- (b) if the answer has already been given on a website in the form of an answer to a question; or
- (c) if it is undesirable in the interests of the Company or the good order of the meeting that the question be answered.
- 17. As at 17 March 2022, being the latest practicable date before the publication of this notice, the Company's issued capital consisted of 360,069,279 ordinary shares of 10 pence each carrying one vote each.

Therefore, the total voting rights in the Company as at 17 March 2022 were 360,069,279. No shares are held in treasury.

- 18. This notice, together with information about the total number of shares in the Company in respect of which members are entitled to exercise voting rights at the meeting as at 17 March 2022 being the latest practicable date prior to the printing of this notice and, if applicable, any members' statements, members' resolutions or members' matters of business received by the Company after the date of this notice, will be available at www.europeanassets.co.uk.
- 19. Copies of the letters of appointment between the Company and its Directors; a copy of the Articles of Association of the Company; the register of Directors' holdings; and a deed poll relating to Directors' indemnities will be available for inspection at the registered office of the Company during usual business hours on any weekday (Saturdays, Sundays and Bank Holidays excluded) until the date of the meeting and also on the date and at the place of the meeting from 15 minutes prior to the commencement of the meeting to the conclusion thereof.
- 20. No Director has a service agreement with the Company.
- 21. Under sections 338 and 338A of the Act, members meeting the threshold requirements in those sections have the right to require the Company:
 - (a) to give, to members of the Company entitled to receive notice of the meeting, notice of a resolution which may properly be moved and is intended to be moved at the meeting, and/or
 - (b) to include in the business to be dealt with at the meeting any matter (other than a proposed resolution) which may be properly included in the business.
- 22. Such a request may be in hard copy form or in electronic form, and must identify the resolution of which notice is to be given or the matter to be included in the business, must be authorised by the person or persons making it, must be received by the Company not later than six clear weeks before the meeting, and (in the case of a matter to be included in the business only) must be accompanied by a statement setting out the grounds for the request.

Other Financial Information (unaudited)

Alternative Investment Fund Managers ('AIFM') Directive

In accordance with the AIFM Directive, information in relation to the Company's leverage and the remuneration of the Company's AIFM, BMO Investment Business Limited, is required to be made available to investors. Detailed regulatory disclosures including those on the AIFM's remuneration policy and costs are available on the Company's website or from BMO on request.

The Company's Articles of Association allow borrowings up to a maximum of 20% of its book value of the securities portfolio. The Company can only exceed this level of borrowing with the prior approval of shareholders at a general meeting.

The maximum gross leverage is therefore 125% (equivalent to 20% of the book value of its securities portfolio).

The Company's maximum and actual leverage levels at 31 December 2021 are shown below:

	Gross method	Commitment method
Maximum limit	200%	200%
Actual	103%	104%

For the purposes of the AIFM Disclosure, leverage is any method which increases the Company's exposure, including the borrowing of cash and the use of derivatives. It is expressed as a percentage of the Company's exposure to its net asset value and is calculated on both a gross and commitment method.

Under the gross method, exposure represents the sum of the Company's positions after deduction of cash balances, without taking account of any hedging or netting arrangements. Under the commitment method, exposure is calculated without the deduction of cash balances and after certain hedging and netting positions are offset against each other.

An Investor Disclosure Document is available on www.europeanassets.co.uk.

Securities financing transactions ("SFTR")

The Company has not, in the year to 31 December 2021 (2020: same), participated in any: repurchase transactions; securities lending or borrowing; buy-sell back transactions; margin lending transactions; or total return swap transactions (collectively called SFT). As such, it has no disclosure to make in satisfaction of the EU regulations on transparency of SFT, issued in November 2015.

A Shareholder who invested £1,000 in the Company in 1983, when it listed on the London Stock Exchange, would have an investment of £41,000 as at 31 December 2021 on a total return basis.

Ĥ

A

Ĥ

Other Information

Shareholder Information

Dividends

Shareholders who wish to have dividends paid directly into a bank account rather than by cheque to their registered address can complete a mandate form for the purpose. Mandates may be obtained from Computershare Investor Services PLC, The Pavilions, Bridgewater Road, Bristol, BS99 6ZZ on request. Where dividends are paid to Shareholders' bank accounts, dividend tax vouchers are sent directly to Shareholders' registered addresses.

Share Price

The Company's shares are listed on the London Stock Exchange. Prices are published daily in the Financial Times and other newspapers.

Change of Address

Communications with shareholders are mailed to the address held on the share register. In the event of a change of address or other amendment this should be notified to Computershare Investor Services PLC under the signature of the registered holder.

Website

Additional information regarding the Company may be found at its website address which is: www.europeanassets.co.uk

Warning to Shareholders – Beware of Share Fraud

Fraudsters use persuasive and high-pressure tactics to lure investors into scams. They may offer to sell shares that turn out to be worthless or non-existent, or to buy shares at an inflated price in return for an upfront payment.

If you receive unsolicited investment advice or requests:

- Check the Financial Services Register at www.fca.org.uk to see if the person or firm contacting you is authorised by the Financial Conduct Authority ('FCA')
- Call the FCA on 0800 111 6768 if the firm does not have contact details on the Register or you are told they are out of date
- Search the list of unauthorised firms to avoid at www.fca.org.uk/scams
- Consider that if you buy or sell shares from an unauthorised firm you will not have access to the Financial Ombudsman Service or Financial Services Compensation Scheme
- Think about getting independent financial and professional advice

If you are approached by fraudsters please tell the FCA by using the share fraud reporting form at **www.fca.org.uk/scams** where you can find out more about investment scams. You can also call the FCA Consumer Helpline on **0800 111 6768**. If you have already paid money to share fraudsters you should contact Action Fraud on **0300 123 2040**.

One of the most convenient ways to invest in European Assets Trust PLC is through one of the savings plans run by BMO.

BMO ISA

You can use your ISA allowance to make an annual taxefficient investment of up to £20,000 for the current tax year with a lump sum from £100 or regular savings from £25 a month. You can also transfer any existing ISAs to us whilst maintaining the tax benefits.

BMO Junior ISA (JISA)*

A tax efficient way to invest up to £9,000 per tax year for a child. Contributions start from £100 lump sum or £25 a month. JISAs or CTFs with other providers can be transferred to BMO.

BMO Lifetime ISA (LISA)

For those aged 18-39, a Lifetime ISA could help towards purchasing your first home or retirement in later life. Invest up to £4,000 for the current tax year and receive a 25% Government bonus up to £1,000 per year. Invest with a lump sum from £100 or regular savings from £25 a month.

BMO Child Trust Fund (CTF)*

If your child already has a CTF you can invest up to £9,000 per birthday year, from £100 lump sum or £25 a month. CTFs with other providers can be transferred to BMO.

BMO General Investment Account (GIA)

This is a flexible way to invest in our range of Investment Trusts. There are no maximum contributions, and investments can be made from £100 lump sum or £25 a month.

BMO Junior Investment Account (JIA)

This is a flexible way to save for a child in our range of Investment Trusts. There are no maximum contributions, and the plan can easily be set up under bare trust (where the child is noted as the beneficial owner) or kept in your name if you wish to retain control over the investment. Investments can be made from a £100 lump sum or £25 a month per account. You can also make additional lump sum top-ups at any time from £100 per account.

*The CTF and JISA accounts are opened by parents in the child's name and they have access to the money at age 18. **Calls may be recorded or monitored for training and quality purposes.

Charges

Annual management charges and other charges apply according to the type of plan.

Annual account charge

ISA/LISA: £60+VAT

GIA: £40+VAT

JISA/JIA/CTF: £25+VAT

You can pay the annual charge from your account, or by direct debit (in addition to any annual subscription limits).

Dealing charges

£12 per fund (reduced to £0 for deals placed through the online BMO Investor Portal) for ISA/GIA/LISA/JIA and JISA. There are no dealing charges on a CTF.

Dealing charges apply when shares are bought or sold but not on the reinvestment of dividends or the investment of monthly direct debits.

Government stamp duty of 0.5% also applies on the purchase of shares (where applicable).

The value of investments can go down as well as up and you may not get back your original investment. Tax benefits depend on your individual circumstances and tax allowances and rules may change. Please ensure you have read the full Terms and Conditions, Privacy Policy and relevant Key Features documents before investing. For regulatory purposes, please ensure you have read the Pre-sales Cost & Charges disclosure related to the product you are applying for, and the relevant Key Information Documents (KIDs) for the investment trusts you want to invest into.

How to Invest

To open a new BMO plan, apply online at **bmogam.com/apply** Online applications are not available if you are transferring an existing plan with another provider to BMO, or if you are applying for a new plan in more than one name but paper applications are available at bmoinvestments.co.uk/documents or by contacting BMO.

- No	 icto	mers
n ne	υδιυ	mers

Call:	0800 136 420 ** (8.30am – 5.30pm, weekdays)
Email:	info@bmogam.com
Existing Plan Ho	lders
Call:	0345 600 3030 ** (9.00am – 5.00pm, weekdays)
Email:	investor.enquiries@bmogam.com
By post:	BMO Administration Centre PO Box 11114 Chelmsford CM99 2DG

You can also invest in the trust through online dealing platforms for private investors that offer share dealing and ISAs. Companies include: Barclays Stockbrokers, EQi, Halifax, Hargreaves Lansdown, HSBC, Interactive Investor, Lloyds Bank, The Share Centre

- bmoinvestments.co.uk
- f facebook.com/bmoinvestmentsuk
- 0345 600 3030, 9.00am 5.00pm, weekdays, calls may be recorded or monitored for training and quality purposes.



BMO Asset Management Limited

©2021 BMO Asset Management Limited is authorised and regulated by the Financial Conduct Authority. BMO Asset Management Limited is a wholly owned subsidiary of Columbia Threadneedle Investments UK International Limited, whose direct parent is Ameriprise Inc., a company incorporated in the United States. BMO Asset Management Limited was formerly part of BMO Financial Group and is currently using the "BMO" mark under licence.

Ten Year Record

								Euro To	otal Return	Sterling	Total Return
	Market	Market	Net asset	Net asset	Dividends/	Dividends/	Movement	Net asset		Net asset	
	price	price	value	value	distributions	distributions	from previous	value per		value per	
	per share	per share	per share	per share	per share†	per share	year	share	Benchmark	share	Benchmark
31 December	Pence	Euro	Pence	Euro	Euro	Pence	%	%	%	%	%
2012***	69.2	0.854	74.34	0.917	0.04698 [†]	n/a	(12.0)	32.0	20.4	28.2	17.0
2013*∞	96.4	1.159	96.86	1.164	0.05757†	n/a	22.5	34.4	34.0	37.8	37.5
2014 ^{*∞}	98.7	1.272	98.05	1.263	0.07221†	n/a	25.4	15.3	5.2	7.6	(1.9)
2015* [∞]	112.7	1.529	112.01	1.520	0.07743 [†]	n/a	7.2	26.9	23.5	20.5	17.2
2016*∞	102.2	1.197	112.19	1.314	0.09429 [†]	n/a	21.8	(7.3)	6.4	7.4	23.3
2017***	130.8	1.474	129.85	1.463	0.08220†	n/a	(12.8)	18.0	18.6	22.6	23.3
2018*∞	93.0	1.036	102.73	1.140	0.09298 [†]	n/a	13.1	(16.3)	(13.6)	(15.4)	(12.7)
2019	110.0	1.300	116.17	1.370	0.07136 [†]	n/a	(23.3)	26.9	27.8	19.8	20.6
2020	120.3	1.343	132.75	1.480	0.07947	7.020	11.4	15.4	12.6	21.9	18.9
2021	139.5	1.662	145.93	1.740	0.09285	8.000	16.8	24.0	22.5	16.3	14.9

* European Assets Trust NV prior to the migration on 16 March 2019.

 $^{\circ}$ For comparison purposes, historical values have been adjusted for the ten for one stock split effective 3 May 2018.

[†] Dividends prior to 16 March 2019 are shown gross of Dutch withholding tax.

Alternative Performance Measures

The Company uses the following Alternative Performance Measures ("APMs"). APMs do not have a standard meaning prescribed by GAAP and therefore may not be comparable to similar measures presented by other entities. No new APMs have been identified or added since the prior year end.

Discount or Premium – the share price of an Investment Company is derived from buyers and sellers trading their shares on the stock market. This price is not identical to the net asset value ("**NAV**") per share of the Company. If the share price is lower than the NAV per share, the shares are trading at a discount. This usually indicates that there are more sellers of shares than buyers. The discount is shown as a percentage of the NAV per share. Shares trading at a price above NAV per share are deemed to be at a premium.

		31 December 2021 Pence	31 December 2020 Pence
Net Asset Value per share	(a)	145.93	132.75
Share price per share	(b)	139.50	120.25
Discount (c = (b-a)/a)	(c)	(4.4%)	(9.4%)

Gearing – this is the ratio of the borrowings of the Company to its net assets. Borrowings have a "prior charge" over the assets of a company, ranking before ordinary Shareholders in their entitlement to capital and/or income. They may include: preference shares; debentures; overdrafts and short and long-term loans from banks; and derivative contracts. If the Company has cash assets, these may be assumed either to net off against borrowings, giving a "net" or "effective" gearing percentage, or to be used to buy investments, giving a "gross" or "fully invested" gearing figure. Where cash assets exceed borrowings, the Company is described as having "net cash". The Company's maximum permitted level of gearing is set by the Board and is described within the Strategic Report and Directors' Report.

		31 December 2021 £'000	31 December 2020 £'000
Loan		25,188	26,853
Less Cash and cash equivalents		(8,342)	(2,950)
Total	(e)	16,846	23,903
Net Asset Value	(b)	525,435	478,004
Gearing/(net cash) (c = a/b)	(c)	3.2%	5.0%

Ongoing Charges – all operating costs expected to be incurred in future and that are payable by the Company, expressed as a proportion of the average net assets of the Company over the reporting year (see Historic Record). The costs of buying and selling investments and derivatives are excluded, as are interest costs, taxation, non-recurring costs and the costs of buying back or issuing shares.

		31 December 2021	31 December 2020	
Ongoing charges calculation		£'000	£'000	
Management fees		3,693	2,911	
Other expenses		995	904	
Less loan commitment/arrangement fees		(1)	(26)	
Less ad-hoc non-recurring expenses		(93)	(11)	
Total	(a)	4,594	3,778	
Average net assets	(b)	515,419	397,769	
Ongoing charges (c = a/b)	(c)	0.89%	0.95%	

Total Return – the theoretical return to shareholders calculated on a per share basis by adding dividends paid in the period to the increase or decrease in the Share Price or NAV in the period. The dividends are assumed to have been re-invested in the form of shares or net asset, respectively, on the date on which the shares were quoted ex-dividend.

	Net asset value	Share price
NAV/share price per share at 31 December 2020 (pence)	132.75	120.30
NAV/share price per share at 31 December 2021 (pence)	145.93	139.50
Change in the year	9.9 %	16.0 %
Impact of dividend reinvestments	6.4 %	7.2%
Total return for the year	16.3%	23.2%

Glossary of Terms

AIC - Association of Investment Companies, is the UK trade body for closed-end investment companies (www.theaic.co.uk).

AIFMD – Alternative Investment Fund Managers Directive. Issued by the European Parliament in 2012 and 2013, the Directive requires that all investment vehicles (AIF – Alternative Investment Fund) in the European Union must have appointed a Depositary and an Alternative Investment Fund manager on or before 22 July 2014. The Directors of the Company nevertheless, remains fully responsible for all aspects of the Company's strategy, operations and compliance with regulations.

AIF Manager – The AIF Manager, BMO Investment Business Limited, is responsible for the provision of investment management services to the Company.

Benchmark – This is a measure against which the Company's performance is compared. The Company's benchmark is the EMIX Smaller European Companies (ex UK) Index.

Custodian – A specialised financial institution responsible for safeguarding worldwide the listed securities and certain cash assets of the Company, as well as the income arising therefrom, through provision of custodial, settlement and associated services. The Company's custodian is JP Morgan Chase Bank NA.

Depositary – Under AIFMD rules applying from July 2014, the Company must appoint a depositary, whose duties in respect of investments, cash and similar assets include: safekeeping; verification of ownership and valuation; and cash monitoring. Under AIFMD regulations, the depositary has strict liability for the loss of the Company's financial assets in respect of which it has safekeeping duties. The depositary's oversight duties include, but are not limited to dividend payments and adherence to investment limits. The Company's depositary is JP Morgan Chase Bank NA.

Dividend – The income from an investment. The Company currently pays dividends to shareholders four times per year in January, April, July and October. The rate of the dividend is announced in January each year and is set at an annual yield of six per cent to the net asset value at the end of the preceding year. In January 2020 the Board announced that the Company would declare its annual dividend in Sterling. The previous practice was to declare in Euros.

Gearing – The Company has the ability to borrow to invest within pre-determined limits. This term is used to describe the level of borrowings that the Company has undertaken, and is stated as a percentage of total assets less current liabilities. The higher the level of borrowings, the higher the gearing ratio.

Leverage – As defined under AIFMD rules, leverage is any method by which the exposure of an AIF is increased through borrowing of cash or securities or leverage embedded in derivative positions. Leverage is broadly equivalent to Gearing, but is expressed as a ratio between the assets (excluding borrowings) and the net assets (after taking account of borrowing). Under the gross method, exposure represents the sum of the Company's positions after deduction of cash balances, without taking account of any hedging or netting arrangements. Under the commitment method, exposure is calculated without the deduction of cash balances and after certain hedging and netting positions are offset against each other.

Market Capitalisation – The stock market value of a company is determined by multiplying the number of shares in issue, excluding those shares held in treasury, by the market price of the shares.

Net Assets (or Shareholders' Funds) – This is calculated as the value of the investments and other assets of the Company, plus cash and debtors, less borrowings and any other creditors. It represents the underlying value of the Company at a point in time.

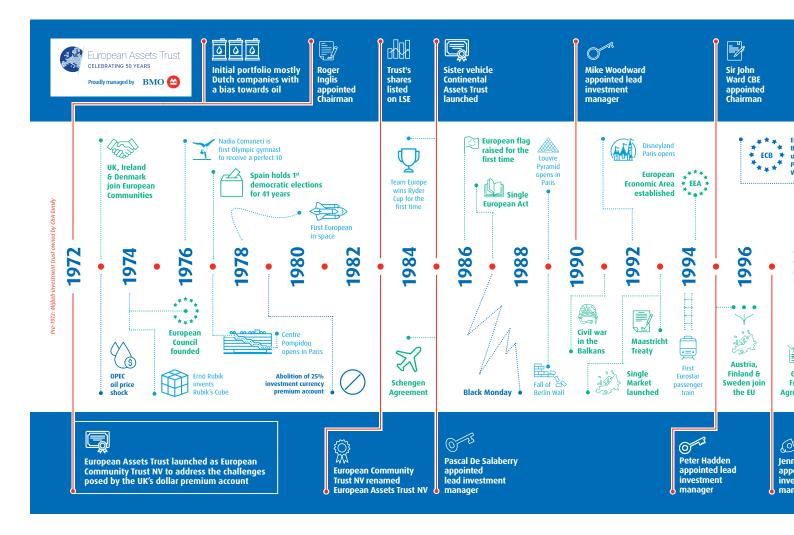
Ordinary Shares – Shareholders are entitled to their share of both income, in the form of dividends paid by the Company and any capital growth. The Company has only Ordinary Shares in issue.

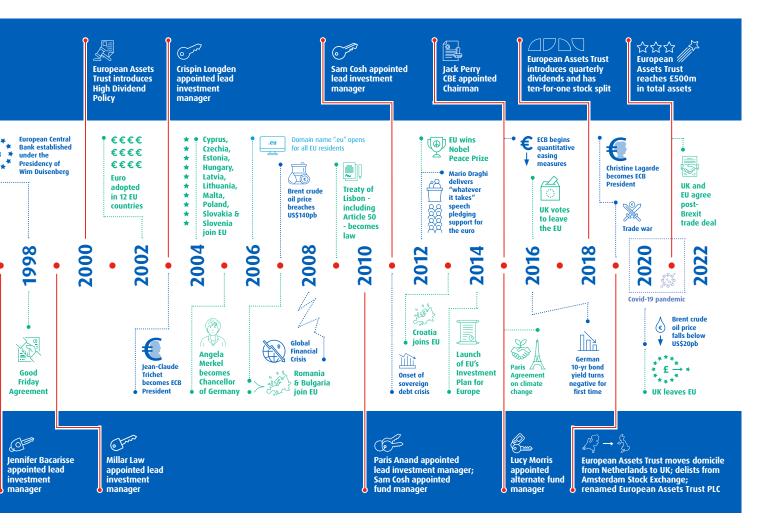
Scrip Dividend – Historically Shareholders could elect to receive dividends by way of further shares in the Company rather than cash. Where shareholders so elect, they will receive shares based on the net asset value of the Company; the shares may trade in the market at a discount or premium to net asset value. The scrip dividend scheme was discontinued following the payment of the October 2020 dividend.

Share Price – The value of a share at a point in time as quoted on a stock exchange. The Company's Ordinary Shares are quoted on the London Stock Exchange.

| European Assets Trust PLC

Timeline of the Company





European Assets Trust PLC

Report and Accounts 31 December 2021



Part of



©2021 BMO Asset Management Limited is authorised and regulated by the Financial Conduct Authority. BMO Asset Management Limited is a wholly owned subsidiary of Columbia Threadneedle Investments UK International Limited, whose direct parent is Ameriprise Inc., a company incorporated in the United States. BMO Asset Management Limited was formerly part of BMO Financial Group and is currently using the "BMO" mark under licence.